

Main Catalog 2008



# Some errors can be really expensive.

What good are the greatest technical inventions if you are going to save on the smallest details later?



That man today is capable of great technical development is a sufficiently proven fact. Regardless of whether in production, process and traffic control technology or in building automation: from the packing industry and logistics through conveyor and robot technology, assembly machines and machine tools, presses and punching machines right up to machine and system control.

When it's a question of reliability, operating safety and availability, the slightest errors count. And these can be very expensive in the worst case. Because, especially in economically difficult times, a trouble-free automation contributes considerably to productivity and competitiveness – and protects jobs in the long term.

Therefore it is becoming increasingly important

nowadays to ensure the greatest possible safety and reliability for even the smallest system components.

From the product quality through engineering and the associated service. Hirschmann™ offers a comprehensive package: with a high degree of intelligence, they not only set the latest technical standards but, with their high flexibility, ensure individual and absolutely reliable solutions at the heart of the automation – in computer and measuring technology. This minimizes risks in the system and a high system availability is built in from the start.

Safety at the press of button for us means leaving nothing to chance. Therefore every Hirschmann™ switch is rigorously tested before leaving the factory.





After all, constantly rising transmission speed with high clock frequencies demand appropriate designed high-performance switches which are not easily sidetracked. Just like our engineers who, with their long years of experience in the field of industrial automation and as the inventors of the banana plug, detect interface problems before they even occur and cause expensive faults.

The result is extremely reliable and efficient Industrial Ethernet solutions which ensure reliable data transfer even under the harshest ambient conditions.

In automation technology and mechanical engineering as well as in process and traffic automation, the shipping industry, offshore and in control rooms. The reliable and robust Industry

Switches from Hirschmann™ will certainly increase the availability of your networks and guarantee your competitiveness.

Don't miss your connection: Hirschmann™ offers you flexible, highly available and future-safe network technology solutions in the usual high quality from simple switches through field bus systems to high-performance Ethernet components. Plus a comprehensive and highly qualified maintenance and service program – all under one roof.

The specialists from Hirschmann™ are always on hand to answer your questions and our world-wide distribution network guarantees you an optimum supply – so that you have not only the latest technology but also time on your side.

In this modern industrial age, one can no longer afford failures. Smaller interfaces such as Rail Switches or MICEs may be what decide standstill or progress, waste or competitiveness. It's a good idea to install future safety from the start with Hirschmann™ Industrial Ethernet components.



# New standards in terms of individuality.

Flexible special solutions from Hirschmann™.

Regardless of which configuration you need, you will find the tailormade product in the extensive Hirschmann™ standard and special solution program.



Hirschmann™ exhibits the same maximum flexibility in Industrial Ethernet components as in switches of the Rail and MICE series. With the OpenRail and MICE enhanced module program we offer tailor-made series individuality. According to the modular principle and with a whole range of possibilities: from the Entry Level Switch without any great management functions via the Managed Switches to the highly flexible, modularly built switches. The whole thing with the high security and fail safety level you are used to from Hirschmann™. We offer the most economical solution for every requirements – plus extra service.

# Just a few mouse clicks away from the right product.

The electronic consultant asks for your individual requirements..

The Electronic Consultant is also available on the CD-ROM catalog.





The electronic consultant under www.hirsch-mann.com/xpert/ takes you to our product recommendation in four fast, simple steps. It makes no difference whether it's a matter of connectors, Industrial Ethernet components or FiberINTERFACES. You select area of application, product category, criteria and requirements – and immediately receive our individual product recommendation.

www.hirschmann.com/xpert

## Closer To Your Needs.

## The best connections - in all areas.

Belden, HEW-Kabel, Lumberg Automation™ and Hirschmann™ are four leading highly innovative brands which have joined forces to deliver the best products and total solutions for your applications. By combining our strenghts in the Industrial Ethernet, Industrial Connecting Solutions, Electronic Control Systems, Wire and Cable Systems and Cable Specialty business units, we have positioned ourselves to provide holistic solutions for the complete range of industrial automation applications. Our extensive and highly specialized product portfolio gives you the signal transmission tools you need at the infor mation, control and field level.

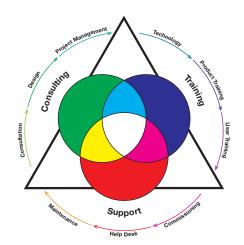


# From the quality product to the top solution.

# The Hirschmann™ Competence Center will help you.

In addition to prime connectors and network components, Hirschmann™ also offers the appropriate consulting, service, support and training know-how with the Competence Center to support you in the realization of your total solution without manufacturer dependence. Talk to us about your individual requirements.

## www.hicomcenter.com



Under www.hicomcenter.com you will find our extensive maintenance and service offer which ranges from pre-sales consulting to after-sales support.



www.hirschmann.com



# Connecting to the system.

We rarely bring out good products in isolation, instead they are issued as a part of a large family.

Company-wide universal networks suitable for industrial applications with high levels of accessibility - that is what the product families Rail, MICE and MACH 3000 have in common. Because they all support the Hirschmann™ redundancy

concept HIPER-Ring. As a result, the reconfiguration of the network is done in only fractions of seconds.

## **RAIL TRANSCEIVERS AND HUBS FOR INDUSTRY**

# **Rail Transceivers and Hubs**

- The special industrial design without fans extends your range of applications.
- Plug-in connections and extensive status displays save timeduring commissioning.
- Rail products allow for data connections between individual components over distances up to 20 km.

No other Hirschmann™ product has proven itself better under the great demands of industrial automation technology than the sturdy and perfectly matched members of the Rail Family. Simply snap our standard products made especially for industrial applications with a 24-V power supply onto a DIN rail and you're ready to go. As a result, these products have provided exceptional





RT2 TX/FX

## **PAGE 16**



years in numerous company-wide networks. Transceivers and hubs of the Rail Family also connect you to the Ethernet future of automation, as you adapt the network optimally to the needs of your system - whenever you want.

The modular platform

"OpenRail" enables indi-

vidual customer-specific

configuration of the pro-

from an industrial switch.

ducts. Expect no less

performance for many

## **RAIL SWITCHES UNMANAGED AND MANAGED**

# **Rail Switches**

- Excellent price per port ratio and feature set.
- · High-operating reliability and zero compromise industrial suitability make Hirschmann™ the obvious choice.
- · With autonegotiation, autopolarity, autocrossing and clear diagnosis displays, the commissioning of a managed Rail Switch can be achieved at exceptionally high speed.

Different requirements require different solutions: high port densities, high cascading depth or high operating temperatures? No problem for the world's most complete rail product portfolio! Hirschmann™ Rail Switches with or without management functionality and high-temperature ranges come ready to handle every requirement.



RS20-1600M2M2



RS30-0802



**PAGE 20** 


## COMPACT RAIL SWITCHES FOR HARSH ENVIRONMENTAL CONDITIONS

### **PAGE 82**

## **RSR**

- · The rugged new rail switches offer maximum reliability in mission-critical applications
- Uplink Ports can be configured separately
- Wide input range (18 VDC up to 300 VAC/DC)

When the going gets tough for DIN rail switches (i. e. shock, vibration and temperatures fluctuating between - 40° C and + 85° C), the rugged new Hirschmann™ rail switches deliver the performance you need. Hirschmann rail switches are built to take the punishment in marine, rail, road and other transportation automation applications including fiberoptic rail networks, train station passenger information systems, conveyors and airport runway lights.



## **MODULARE INDUSTRIE-SWITCHES**

## MICE

- · Due to the modular construction and integration in the "OpenRail" concept, you can individually assemble functions and connections.
- Long-term accessibility and maximum flexibility mean a high level of investment protection.
- The label fields make commissioning easier and save time during service actions.

Modular Industrial Communication Equipment or MICE, provides total freedom in the network. Irrespective of whether you want to use the intelligent product family centrally in the control cabinet or in a decentralized manner in the distribution cabinet, MICE Switches and media modules are, quite simply, capable of handling





every requirement in the Industrial Ethernet Network. The use of our extremely flexible MICE Family gives you a double benefit: you profit from the high accessibility of the network and simultaneously optimize inven-

works with its Firewall

and Virtual Private Net-

work (VPN) technology.

tory.



## SECURITY SYSTEM FOR INDUSTRY

## **EAGLE**

Take cover:

- The Firewall and VPN system can be integrated in existing networks without changing the IP addresses.
- · Communication can be protected as required with the scalable security functionality.
- · Industrially compatible design with redundant 24-V power supply, DIN rail mounting and IP20, no fan.

Conscious or accidental data manipulation causes damages to company networks in millions every year. But there is a way to protect yourself: the state-of-the-art security system EAGLE mGuard guarantees protection of your data and availability of communication in your production net-





**PAGE 126** 





## **WIRELESS ETHERNET AP/AC**

## **PAGE 136**

## **BAT**

- WLAN with high performance up to 108Mbit/s for high performance indoor and outdoor connections.
- Networks are built up quickly and stably with the support of a suitable antenna portfolio.
- Redundancy in the power supply, the WLAN connection and the firmware management are examples of particularly high operating safety.
- Fast roaming, an integrated Firewall, WLAN encryption with IEEE 802.11i and authentication are keywords for maximum connection security.

Hirschmann™ takes the next step towards a wireless future and, with the BAT54 Family, offers everything you need for a safe WLAN communication in the industrial environment. Mobile applications are now supported with higher performance and maximum security. A stable hardware and efficient software join forces in a powerful package.







## STANDARDIZED M12 TECHNOLOG

# **PAGE 150**

# **OCTOPUS IP67 System**

- In sensor and actuator applications, OCTOPUS takes over tasks which often used to be done by field buses.
- OCTOPUS can be implemented directly in the field without a protective housing to save space and costs.
- The 4-pin M12-D technology is recognized by the industry and relevant user organizations as a standard.

The onslaught of Industrial Ethernet at field level is unstoppable in many places – and with the IP67 technology on M12 basis, Hirschmann™ has set the points in the direction of future technology. We offer you the possibility to implement an open system for the first time on the factory floor.





OCTOPUS in protection type IP67 can stand a lot more – even directly on the machine.



## SWITCHES FOR HARSH ENVIRONMENTAL CONDITIONS

**PAGE 164** 

### **MACH 1000**

- Gigabit- and Fast-Ethernet switches
- High port density, up to 26 ports
- User-selectable port assignment
- Temperature range: 40° C up to +85° C

The ruggedized Hirschmann™ substation switches have been specially designed to handle demanding electrical power generation and distribution applications. The switches are ideal for new installations and retrofit of existing substations



where ambient temperatures can be extremely high.



# **MODULAR INDUSTRIAL BACKBONE SWITCHES AND ROUTERS**

MACH1000

## **PAGE 168**

## **MACH 4000**

- . The redundancy concept encompasses the complete range, from the Gigabit-Backbone to the industrial devices.
- User specific security functions prevent communication by unknown devices.

Today, devices need to convince in a wide range of applications with high performance, very high flexibility and extraordinary intelligence. The redundancy concept is consistent from the Gigabit-Backbone to the machine for industry. The new MACH4000 Switches and routers in the backbone area, where many networks converge, enable a maximum transmission performance with up to 10Gigabit-Ethernet. This is not only demanded in factory and traffic automation but

also increasingly on ships where the Ethernet will be the standard in future. of the high modularity of Hirschmann<sup>™</sup> switches, you only pay for the hardware you really need.





MACH4002 48G+3X



MACH4002 24G+3X

## **INDUSTRIAL WORKGROUP SWITCHES**

## **PAGE 186**

# **MACH100/PowerLION**

- Industrial Workgroup Switches. The quality that customers expect from Hirschmann™ designed for control room and light industrial applications.
- · Available with fixed port count or as modular workgroup switches

The high-quality modular workgroup switch links nodes via copper or fiber cable and connects them to the backbone. The switch supports seamless connectivity over a single medium, or it can function as a media converter. The feature set includes 8 port modules (Twisted Pair, SFP, Multimode and Singlemode).

With its extensive range of redundancy features,

the MACH100 is the ideal interface between the industrial and office worlds, e. g. for control room installation in factory and process automation applications.







PowerLION-24 TP





NETWORK MANAGEMENT PAGE 196

# **Industrial HiVision**

- The display of the network topology enables you to find errors and "bottlenecks", for example, or to increase the network security.
- By specialization of the products in network monitoring (Industrial HiVision), device configuration (HiVision) and SCADA linking, the network management can be adapted to individual requirements.
- By linking the costs to the number of users (Industrial HiVision) the investment already pays off for smaller networks.

Exact knowledge of the network topology is essential to be able to monitor industrial networks reliably. The administrator has to know how and where which components and devices are connected in order to be able to manage complex networks with a single software and intervene or maintain if necessary.

Industrial HiVision projects your network with its hierarchical structure and topology – regardless of which manufacturer has provided the terminating equipment such as PLC controllers, I/O components or PCs. The user-friendly software therefore remains open for all programmable logic controllers and distributed I/O components up to the switch, router, etc. The network data can be fully integrated in SCADA systems via the OPC and ActiveX interfaces.

The new standard IEEE 802.1AB now enables device data to be exchanged in the network via the defined LLDP protocol (Link Layer Disco-



very Protocol). The switches adopt a key role – providing they support LLDP, which is the case with all Industrial Ethernet switches from Hirschmann™.







Industrial HiVision

# **PAGE 212**

# **Transceiver and System Accessories**

- Each and every accessory offers a reasonable solution in practice.
- All our accessories are perfectly adapted to each product family.
- Like all Hirschmann<sup>™</sup> products, the system accessories satisfy the high demands of our clients with regards to quality, reliability and longevity.

For convenience, functionality and the highest possible level of security for your equipment, it is the small things that make the biggest difference. That is why the right accessories really round off each product family.



RPS 80 EEC



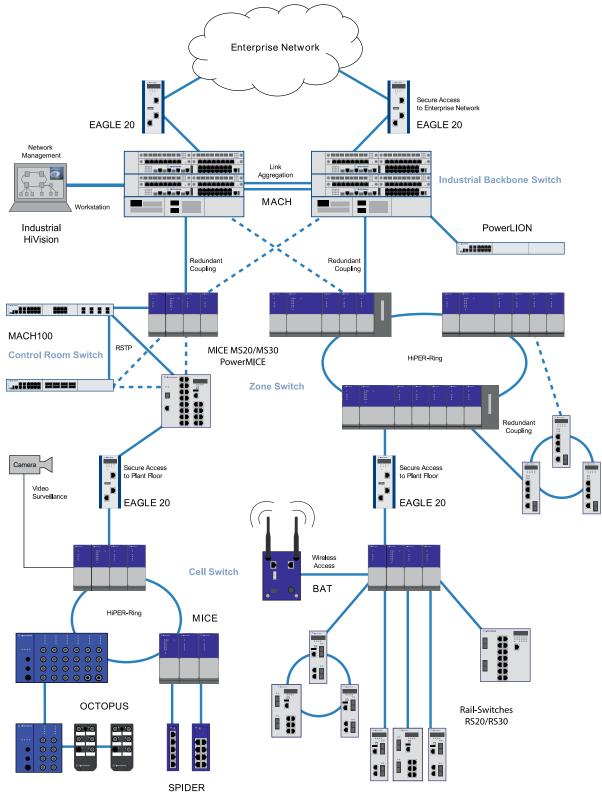




Yet more good reasons for you to trust accessories exclusively from Hirschmann™.

# Hirschmann™ Industrial Ethernet Solutions.

# **Product Portfolio**



Machine Switch













	13.33		111		
Wireless Ethernet AP/AC	Standardized M12 Technology	Modular industrial Backbone Switch/Router	Ruggedized Switches	Industrial Workgroup Switches	Network management
BAT	OCTOPUS IP67	MACH4000	RSR/MACH1000	MACH100/PowerLION	Industrial HiVision
Page 136-149	Page 150-163	Page 168-185	Page 82-85/164-167	Page 186-195	Page 196-211
	•				
	•	•	•	•	
		•		•	
•		•		•	
					•
•	•		• / –		
•	•	•	- / •	•	
•		•	•	•	
		-	-		
•	•	•		•	
	•		•		
•		•	•	•	
•	•				
•	•	•	•	•	
		•	- / •	•	
•	•	•	•	•	
•	•	•	•	•	
		•			
	•	•	•	•	
•	• / •	• / •	• -/•	• / •	
	•	•	•	•	
•	•	•	•	•	
•	•	•	•	•	
•	•	•	•	•	
•	•	•	•	•	
•	•	•	•	•	
•	•	•	•	•	
	•		•		•
•	•	•	•		•
•		•	•	•	•
•	•	•	•	•	•
				•	
•	•	•	•		•
•	•	•	•	•	•



Rail Transceiver and Hubs for Industry	Page
Rail Transceiver and Hubs	16
Rail Switches unmanaged and managed	
Rail Switches	20
Compact rail switches for harsh environmental conditions	
RSR	82
Modular Industrial Switches	
MICE	86
Security System for Industry	
EAGLE System	126
Wireless Ethernet AP/AC	
BAT	136
Standardized M12 Technology	
OCTOPUS IP67	150
Switches for harsh environmental conditions	
MACH1000	164
Modular Industrial Backbone Switches and Routers	
MACH4000	168
Workgroup Switches	
MACH100/PowerLION	186
Network Management	
Industrial HiVision	196
Transceiver and System Accessories	212













































# Always one step ahead.

All our experience goes into the Rail Transceivers and Hubs.





- Rail Transceivers and Hubs allow an optimum adaptation of industrial networks to the requirements of a system at any time.
- · Long distance connection of remote devices: Rail transceiver (100BASE-TX) with twisted pair and optical port.
- Smaller networks: Rail hub RH1-TP (10Mbit/s) with four twisted pair ports.

Individual devices may have to be connected to Ethernet at low costs over a distance of 20 kilometers. No problem for the rail transceivers from Hirschmann™ which are also way ahead in terms of convenience. Because, like all representatives of the Rail Family, rail transceivers can be snapped to the DIN rail in no time. An additional contact offers you the possibility of acquiring device status messages directly as process data.

Rail transceivers and hubs from Hirschmann™ are specially designed for no-compromise use in industrial automation - and therefore all representatives of the Rail Family have something in common: the indestructible robustness and easily pluggable connections which save a lot of time in commissioning. To ensure you stay more than a little ahead in global competition.



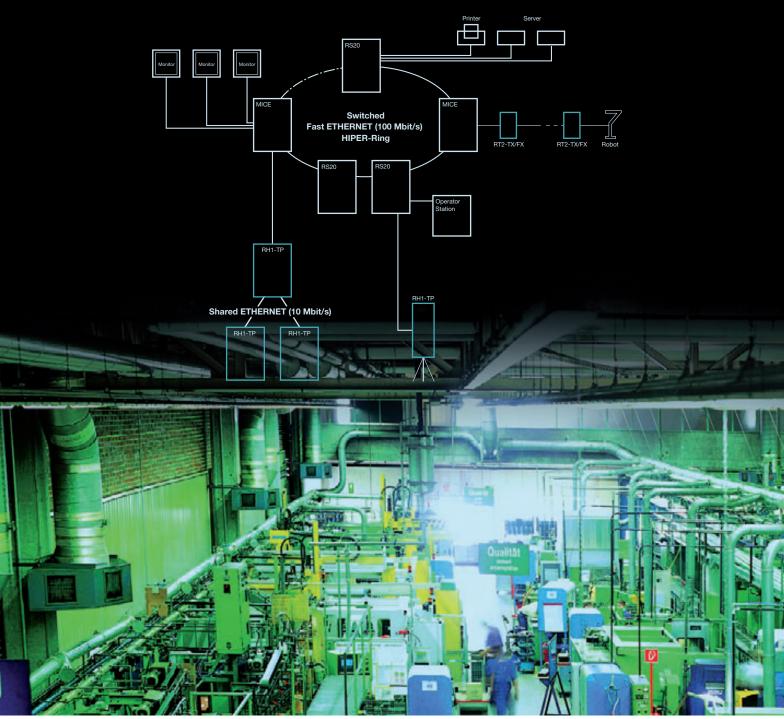
RT2-TX/FX



## Accessories

for this family you can find on the following pages: System Accessories Page 220





## Hirschmann™ Competence Center

Because innovative Rail Switches also require an appropriate service program, the Hirschmann™ Competence Center also offers suitable consulting services in the network planning: Network optimization check, risk reduction consulting, network technology evaluation and network baselining consulting. Plus the following trainings: CP1d Rail Family in theory and practice, IRd overview of the Hirschmann™ Rail Family, CPUd Update Rail Family and CB1e Industrial Ethernet/basic technical principles. In addition, we provide support with certification testing, installation and configuration as well as our service hotline and later offer Advance Hardware Replacement and warranty extensions.

www.hicomcenter.com

# **Rail Family > Rail Hubs**

Туре	RH1-CX+ (NAVY)	RH1-TP
Order No.	943 701-002	943 639-002
	9	
	Industrial Ethernet Rail Hub, Ethernet (10 Mbit/s)	Industrial Ethernet Rail Hub, Ethernet (10 Mbit/s)
Product description Port type and quantity	1 x 10BASE2, CX cable, BNC socket, 1 x 10BASE-FL, MM cable, ST (BFOC) sockets, 2 x 10BASE-T, TP cable, RJ45 sockets	4 x 10BASE-T, TP cable, RJ45 sockets
More Interfaces Power supply/signaling contact	1 plug-in terminal block, 5-pin	1 plug-in terminal block, 5-pin
Network size - length of cable	i piug-iii teiminai biock, 3-piii	i piag-iii terriinai biock, 5-piii
Twisted pair (TP) Multimode fiber (MM) 50/125 µm	0 - 100 m 0 - 2300 m, 10 dB link budget at 850 nm, A = 3 dB/km, 3 dB reserve, B = 400 MHz x km	0 - 100 m
Multimode fiber (MM) 62.5/125 μm	0 - 3100 m, 13 dB link budget at 850 nm, A = 3.2 dB/km, 3 dB reserve, B = 200 MHz x km 0 -185 m	
Coaxial (CX)  Network size - cascadibility	0 - 100 111	
Propagation equivalent Path variability value	port <-> port: 240 m port <-> port: 3BT	TP port <-> TP port: 190 m TP port <-> TP port: 4 BT
Path delay value  Power requirements		
Operating voltage Current consumption at 24 V DC	24 V DC (-25% to +30%) max. 300 mA	24 V DC (-25% to +30%) max. 130 mA
Service Diagnostics	LEDs (power, data, link status, error), signal contact/fault relais (24 V DC / 1 A)	LEDs (power, data, link status), signal contact/Fault relais (24 V DC / 1 A)
Redundancy Redundancy functions	redundant 24 V power supply	redundant 24 V power supply
Ambient conditions Operating temperature	0 °C to +60 °C	0 °C to +60 °C
Storage/transport temperature	-25 °C to +70 °C	-25 °C to +70 °C
Relative humidity (non-condensing) MTBF	10% to 95% 78.1 years; MIL-HDBK 217F: Gb 25 °C	10% to 95% 159.7 years; MIL-HDBK 217F: Gb 25 °C
Mechanical construction		-
Dimensions (W x H x D)	47 mm x 135 mm x 129 mm DIN Rail 35 mm	40 mm x 125 mm x 80 mm DIN Rail 35 mm
Mounting Weight	340 g	530 g
Protection class	IP 20	IP 30
Mechanical stability	15g, 11ms duration, 18 shocks	15 g, 11 ms duration, 18 shocks
IEC 60068-2-27 shock IEC 60068-2-6 vibration	1 mm, 2 Hz - 13.2 Hz, 90 min.; 0.7g, 13.2 Hz -	1 mm, 2 Hz - 13.2 Hz, 90 min.; 0.7g, 13.2 Hz -
	100 Hz, 90 min.; 3.5 mm, 3 Hz - 9 Hz, 10	100 Hz, 90 min.; 3.5 mm, 3 Hz - 9 Hz, 10
	cycles, 1 octave/min.; 1g, 9 Hz - 150 Hz, 10 cycles, 1 octave/min.	cycles, 1 octave/min.; 1g, 9 Hz - 150 Hz, 10 cycles, 1 octave/min.
EMC interference immunity		
EN 61000-4-2 electrostatic discharge (ESD) EN 61000-4-3 electromagnetic field	6 kV contact discharge, 8 kV air discharge 10 V/m (80 - 1000 MHz)	6 kV contact discharge, 8 kV air discharge 10 V/m (80 - 1000 MHz)
EN 61000-4-4 fast transients (burst)	2 kV power line, 1 kV data line	2 kV power line, 1 kV data line
EN 61000-4-5 surge voltage	power line: 2 kV (line/earth), 1 kV (line/line), 1 kV	power line: 2 kV (line/earth), 1 kV (line/line), 1 k
EN 61000-4-6 conducted immunity	data line 3 V (10 kHz - 150 kHz), 10 V (150 kHz - 80 MHz)	data line 3 V (10 kHz - 150 kHz), 10 V (150 kHz - 80 MHz)
EMC emitted immunity FCC CFR47 Part 15 EN 55022	FCC CFR47 Part 15 Class A EN 55022 Class A	FCC CFR47 Part 15 Class A EN 55022 Class A
Approvals		
Safety of industrial control equipment Hazardous locations		cUL 508 (E175531) cUL 1604 Class 1 Div 2 (E203960)
Safety of information technology equipment		cUL 60950 (E168643)
FM 3611 Class 1 Div 2		FM 3611 Class 1 Div 2 (3012523)
FM 3810 Germanischer Lloyd	Germanischer Lloyd (15 662 - 00 HH)	FM 3810 (3012523) Germanischer Lloyd (15 662 - 00 HH)
Scope of delivery and accessories	2	
Scope of delivery Accessories to order separately	device, terminal block, operating manual rail power supply RPS 30, RPS 80 EEC or RPS 120 EEC, 19" installation frame	device, terminal block, operating manual rail power supply RPS 30, RPS 80 EEC or RPS 120 EEC, 19" installation frame


# Rail Family > Rail Transceiver

Type	RT2-TX/FX	RT2-TX/FX-SM
Order No.	943 658-002	943 658-032
	Industrial Ethernet media converter, 100BASE-FX-Multimode and 100BASE-TX	Industrial Ethernet media converter 100BASE-FX-single mode and 100BASE-TX
Product description Port type and quantity	1 x 100BASE-FX, MM cables, SC sockets, 1 x 100BASE-TX, TP cable, RJ45 socket	1 x 100BASE-FX, SM cables, SC sockets, 1 x 100BASE-TX, TP cable, RJ45 socket
More Interfaces Power supply/signaling contact	1 plug-in terminal block, 5-pin	1 plug-in terminal block, 5-pin
Network size - length of cable Twisted pair (TP) Multimode fiber (MM) 50/125 μm Multimode fiber (MM) 62.5/125 μm	0 - 100 m 0 - 5000 m, 8 dB link budget at 1300 nm, A = 1 dB/km, 3 dB reserve, B = 800 MHz x km 0 - 4000 m, 11 dB link budget at 1300 nm, A = 1 dB/km, 3 dB reserve, B = 500 MHz x km	0 - 100 m
Single mode fiber (SM) 9/125 µm  Network size - cascadibility	,	0 - 32.5 km, 16 dB link budget at 1300 nm, A = 0.4 dB/km, 3 dB reserve, D = 3.5 ps/(nm x km)
Propagation equivalent Path variability value Path delay value	84 BT (Class 2 Repeater)	84 BT (Class 2 Repeater)
Power requirements Operating voltage Current consumption at 24 V DC	24 V DC (-25% to +30%) max. 240 mA	24 V DC (-25% to +30%) max. 240 mA
Service Diagnostics	LEDs (power, data, link status), signal contact (24 V DC / 1 A)	LEDs (power, data, link status), signal contact (24 V DC / 1 A)
Redundancy Redundancy functions	redundant 24 V power supply	redundant 24 V power supply
Mechanical construction Dimensions (W x H x D) Mounting Weight Protection class	47 mm x 135 mm x 111 mm DIN Rail 35 mm 230 g IP 20	47 mm x 135 mm x 111 mm DIN Rail 35 mm 230 g IP 20
Ambient conditions Operating temperature Storage/transport temperature Relative humidity (non-condensing) MTBF	0 °C to +60 °C -25 °C to +75 °C 10% to 95% 137 years; MIL-HDBK 217F: Gb 25 °C	0 °C to +60 °C -25 °C to +75 °C 10% to 95% 137 years; MIL-HDBK 217F: Gb 25 °C
Mechanical stability IEC 60068-2-27 shock IEC 60068-2-6 vibration	15 g, 11 ms duration, 18 shocks 1 mm, 2 Hz - 13.2 Hz, 90 min.; 0.7g, 13.2 Hz - 100 Hz, 90 min.; 3.5 mm, 3 Hz - 9 Hz, 10 cycles, 1 octave/min.; 1g, 9 Hz - 150 Hz, 10 cycles, 1 octave/min.	15 g, 11 ms duration, 18 shocks 3.5 mm, 3 Hz - 9 Hz, 10 cycles, 1 octave/min.; 1g, 9 Hz - 150 Hz, 10 cycles, 1 octave/min.
EMC interference immunity EN 61000-4-2 electrostatic discharge (ESD) EN 61000-4-3 electromagnetic field EN 61000-4-4 fast transients (burst) EN 61000-4-5 surge voltage EN 61000-4-6 conducted immunity	6 kV contact discharge, 8 kV air discharge 10 V/m (80 - 1000 MHz) 2 kV power line, 1 kV data line power line: 2 kV (line/earth), 1 kV (line/line), 1 kV data line 3 V (10 kHz - 150 kHz), 10 V (150 kHz - 80 MHz)	4 kV contact discharge, 8 kV air discharge 10 V/m (80 - 1000 MHz) 2 kV power line, 1 kV data line power line: 1 kV (line/earth), 0.5 kV (line/line), 1 kV data line 10 V (150 kHz - 80 MHz)
EMC emitted immunity FCC CFR47 Part 15 EN 55022	FCC CFR47 Part 15 Class A EN 55022 Class A	FCC CFR47 Part 15 Class A EN 55022 Class A
Approvals Safety of industrial control equipment Hazardous locations Safety of information technology equipment FM 3611 Class 1 Div 2	cUL 508 (E175531) cUL 1604 Class 1 Div 2 (E203960) cUL 60950 (E168643)	cUL 508 (E175531) cUL 1604 Class 1 Div 2 (E203960) cUL 60950 (E168643)
ATEX 100a Germanischer Lloyd	EEx nL IIC T4 Germanischer Lloyd (15662-00HH)	EEx nL IIC T4
Scope of delivery and accessories Scope of delivery Accessories to order separately	device, terminal block, operating manual rail power supply RPS 30, RPS 80 EEC or RPS 120 EEC, 19" installation frame	device, terminal block, operating manual rail power supply RPS 30, RPS 80 EEC or RPS 120 EEC, 19" installation frame



# So good yet so, favorably priced.

Unmanaged and EEC Rail Switches are convincing in their variety and attractive price.





- Rail Switches without manage ment function with favorable price per port ratio.
- EEC switches extend the application range with operatin temperatures of -40° C up to +70° C.
- SPIDER Switches with low weight, compact dimensions and easy handling for plug&play with autonegotiation, autocrossing and autopolarity.
- Licensed for use in vehicles (e1).
- High industrial compatibility,
   DIN rail or wall mounting.

Our unmanaged Rail Switches are efficient all rounders which make much possible at a favorable port price: for example, the flexible planning and optimum adaptation to the geographic conditions of an automation solution or simple commissioning on site. And, because critical conditions should not be an issue, EEC rail switches as specialists ensure an extended operating range with temperatures of – 40°C up to + 70°C. Without setting anything aside: fast DIN rail mounting, high network and system availability and redundant 24V power supply, a signal contact for telediagnosis –

it's all there. From simple applications to applications with high port densities, with the Rail Family we have a switch tailor-made for all demands which is designed mission-critical from the start. This guarantees a reassuringly high operating reliability because not even electromagnetic interference fields or mechanical stress can bother a real Hirschmann™ switch.



RS2-4TX EEC



RS2-TX




SPIDER 8TX

# Accessories

for this family you can find on the following pages: Transceiver Page 212 System Accessories Page 220





## Hirschmann™ Competence Center

Because innovative Rail Switches also require an appropriate service program, the Hirschmann™ Competence Center also offers suitable consulting services in the network planning: Network optimization check, risk reduction consulting, network technology evaluation and network baselining consulting. Plus the following trainings: CP1d Rail Family in theory and practice, IRd overview of the Hirschmann™ Rail Family, CPUd Update Rail Family and CB1e Industrial Ethernet/basic technical principles. In addition, we provide support with certification testing, installation and configuration as well as our service hotline and later offer Advance Hardware Replacement and warranty extensions.

www.hicomcenter.com

# Rail Family > Unmanaged Rail-Switches

Туре	RS2-TX	RS2-3TX/2FX EEC
Order No.	943 686-003	943 771-001
	Unmanaged Industrial Ethernet Rail Switch, store and forward switching mode, Ethernet (10 Mbit/s) and Fast-Ethernet (100 Mbit/s)	Unmanaged Industrial Ethernet Rail Switch, store and forward switching mode, Ethernet (10 Mbit/s) and Fast-Ethernet (100 Mbit/s)
Product description Port type and quantity	8 x 10/100Base-TX, TP cable, RJ45 sockets, auto-crossing, auto-negotiation, auto-polarity	3 x 10/100BASE-TX, TP cable, RJ45 sockets, auto-crossing, auto-negotiation, auto-polarity, 2 x 100BASE-FX, MM cables, SC sockets
More Interfaces Power supply/signaling contact	1 plug-in terminal block, 5-pin	1 plug-in terminal block, 5-pin
Network size - length of cable Twisted pair (TP) Multimode fiber (MM) 50/125 μm  Multimode fiber (MM) 62.5/125 μm  Single mode fiber (SM) 9/125 μm	0 - 100 m	0 - 100 m 0 - 5000 m, 8 dB link budget at 1300 nm, A = 1 dB/km, 3 dB reserve, B = 800 MHz x km 0 - 4000 m, 11 dB link budget at 1300 nm, A = 1 dB/km, 3 dB reserve, B = 500 MHz x km
Single mode fiber (LH) 9/125 µm (long haul transceiver)		
Network size - cascadibility Line - / star topology	any	any
Power requirements Operating voltage Current consumption at 24 V DC Power consumption	24 V DC (-25% to +30%) max. 290 mA max. 7,0 W at 24 V DC	24 V DC (-25% to +30%) max. 230 mA max. 5,9 at 24 V DC
Service Diagnostics	LEDs (power, link status, data, error), signal contact / fault relais (24 V DC / 1 A)	LEDs (power, link status, data, error), signal contact / fault relais (24 V DC / 1 A)
Redundancy Redundancy functions	redundant 24 V power supply	redundant 24 V power supply
Ambient conditions Operating temperature Storage/transport temperature Relative humidity (non-condensing) MTBF	0°C to +60°C -25 °C to +70 °C 10% to 95% 61 years; MIL-HDBK 217F: Gb 25 °C	-40 °C to +70 °C -40 °C to +85 °C 10% to 95% 43.4 years; MIL-HDBK 217F: Gb 25 °C
Mechanical construction Dimensions (W x H x D) Mounting Weight Protection class	47 mm x 135 mm x 111 mm DIN Rail 35 mm 230 g IP20	47 mm x 135 mm x 111 mm DIN Rail 35 mm 320 g IP 20
Mechanical stability IEC 60068-2-27 shock IEC 60068-2-6 vibration	15 g, 11 ms duration, 18 shocks 1 mm, 2 Hz - 13.2 Hz, 90 min.; 0.7g, 13.2 Hz - 100 Hz, 90 min.; 3.5 mm, 3 Hz - 9 Hz, 10 cycles, 1 octave/min.; 1g, 9 Hz - 150 Hz, 10 cycles, 1 octave/min.	15 g, 11 ms duration, 18 shocks 1 mm, 2 Hz - 13.2 Hz, 90 min.; 0.7g, 13.2 Hz - 100 Hz, 90 min.; 3.5 mm, 3 Hz - 9 Hz, 10 cycles, 1 octave/min.; 1g, 9 Hz - 150 Hz, 10 cycles, 1 octave/min.
EMC interference immunity EN 61000-4-2 electrostatic discharge (ESD) EN 61000-4-3 electromagnetic field EN 61000-4-4 fast transients (burst) EN 61000-4-5 surge voltage EN 61000-4-6 conducted immunity	6 kV contact discharge, 8 kV air discharge 10 V/m (80 - 1000 MHz) 2 kV power line, 1 kV data line power line: 2 kV (line/earth), 1 kV (line/line), 1 kV data line 3 V (10 kHz - 150 kHz), 10 V (150 kHz - 80 MHz)	6 kV contact discharge, 8 kV air discharge 10 V/m (80 - 1000 MHz) 2 kV power line, 1 kV data line power line: 2 kV (line/earth), 1 kV (line/line), 1 kV data line 3 V (10 kHz - 150 kHz), 10 V (150 kHz - 80 MHz)
EMC emitted immunity FCC CFR47 Part 15 EN 55022	FCC CFR47 Part 15 Class A EN 55022 Class A	FCC CFR47 Part 15 Class A EN 55022 Class A
Approvals Safety of industrial control equipment EMV regulations for assembly in vehicles	cUL 508 (E175531)	cUL 508 (E175531)
Hazardous locations Employment in vehicles	cUL 1604 Class 1 Div 2 (E203960)	cUL 1604 Class 1 Div 2 (E203960)
Safety of information technology equipment Germanischer Lloyd	cUL 60950 (E168643) Germanischer Lloyd (15 662 - 00 HH)	cUL 60950 (E168643) Germanischer Lloyd (15 662 - 00 HH)
Scope of delivery and accessories Scope of delivery Accessories to order separately	device, terminal block, operating manual rail power supply RPS 30, RPS 80 EEC or RPS 120 EEC, 19" installation frame	device, terminal block, operating manual rail power supply RPS 30, RPS 80 EEC or RPS 120 EEC, 19" installation frame

# Rail Family > Unmanaged Rail-Switches

RS2-3TX/2FX-SM EEC	RS2-4TX EEC	RS2-4TX/1FX EEC
943 772-001	943 819-001	943 773-001
Unmanaged Industrial Ethernet Rail Switch, store and forward switching mode, Ethernet (10 Mbit/s) and Fast-Ethernet (100 Mbit/s)	Unmanaged Industrial Ethernet Rail-Switch, store and forward switching mode, Ethernet (10 Mbit/s) and Fast-Ethernet (100 Mbit/s)	Unmanaged Industrial Ethernet Rail Switch, store and forward switching mode, Ethernet (10 Mbit/s) and Fast-Ethernet (100 Mbit/s)
3 x 10/100BASE-TX, TP cable, RJ45 sockets, auto-crossing, auto-negotiation, auto-polarity, 2 x 100BASE-FX, SM cables, SC sockets	4 x 10/100BASE-TX, TP cable, RJ45 sockets, auto-crossing, auto-negotiation, auto-polarity	4 x 10/100BASE-TX, TP cable, RJ45 sockets, auto-crossing, auto-negotiation, auto-polarity, 1 x 100BASE-FX, MM cable, SC sockets
1 plug-in terminal block, 5-pin	1 plug-in terminal block, 5-pin	1 plug-in terminal block, 5-pin
0 - 100 m 0 - 32.5 km, 16 dB link budget at 1300 nm, A = 0.4 dB/km, 3 dB reserve, D = 3.5 ps/(nm x km)	0 - 100 m	0 - 100 m 0 - 5000 m, 8 dB link budget at 1300 nm, A = 1 dB/km, 3 dB reserve, B = 800 MHz x km 0 - 4000 m, 11 dB link budget at 1300 nm, A = 1 dB/km, 3 dB reserve, B = 500 MHz x km
any	any	any
24 V DC (-25% to +30%) max. 230 mA max. 5,9 W at 24 V DC	24 V DC power supply (-25% to +30%) max. 180 mA max 4,8 W at 24 V DC	24 V DC (-25% to +30%) max. 220 mA max. 5,4 W at 24 DC
LEDs (power, link status, data, error), signal contact / fault relais (24 V DC / 1 A)	LEDs (power, link status, data, error), signal contact / fault relais (24 V DC / 1 A)	LEDs (power, link status, data, error), signal contact / fault relais (24 V DC / 1 A)
fedundant 24 V power supply	redundant 24 V power supply	redundant 24 V power supply
-40 °C to +70 °C -40 °C to +85 °C 10% to 95% 47.2 years; MIL-HDBK 217F: Gb 25 °C	-40 °C to +70 °C -40 °C to +85 °C 10% to 95% 68.5 years; MIL-HDBK 217F: Gb 25 °C	-40 °C to +70 °C -40 °C to +85 °C 10% to 95% 51.4 years; MIL-HDBK 217F: Gb 25 °C
47 mm x 135 mm x 111 mm DIN Rail 35 mm 320 g IP 20	47 mm x 135 mm x 111 mm DIN Rail 35 mm 300 g IP 20	47 mm x 135 mm x 111 mm DIN Rail 35 mm 320 g IP 20
15 g, 11 ms duration, 18 shocks 1 mm, 2 Hz - 13.2 Hz, 90 min.; 0.7g, 13.2 Hz - 100 Hz, 90 min.; 3.5 mm, 3 Hz - 9 Hz, 10 cycles, 1 octave/min.; 1g, 9 Hz - 150 Hz, 10 cycles, 1 octave/min.	15 g, 11 ms duration, 18 shocks 1 mm, 2 Hz - 13.2 Hz, 90 min.; 0.7g, 13.2 Hz - 100 Hz, 90 min.; 3.5 mm, 3 Hz - 9 Hz, 10 cycles, 1 octave/min.; 1g, 9 Hz - 150 Hz, 10 cycles, 1 octave/min.	15 g, 11 ms duration, 18 shocks 1 mm, 2 Hz - 13.2 Hz, 90 min.; 0.7g, 13.2 Hz - 100 Hz, 90 min.; 3.5 mm, 3 Hz - 9 Hz, 10 cycles, 1 octave/min.; 1g, 9 Hz - 150 Hz, 10 cycles, 1 octave/min.
6 kV contact discharge, 8 kV air discharge 10 V/m (80 - 1000 MHz) 2 kV power line, 1 kV data line power line: 2 kV (line/earth), 1 kV (line/line), 1 kV data line 3 V (10 kHz - 150 kHz), 10 V (150 kHz - 80 MHz)	6 kV contact discharge, 8 kV air discharge 10 V/m (80 - 1000 MHz) 2 kV power line, 1 kV data line power line: 2 kV (line/earth), 1 kV (line/line), 1 kV data line 3 V (10 kHz - 150 kHz), 10 V (150 kHz - 80 MHz)	6 kV contact discharge, 8 kV air discharge 10 V/m (80 - 1000 MHz) 2 kV power line, 1 kV data line power line: 2 kV (line/earth), 1 kV (line/line), 1 kV data line 3 V (10 kHz - 150 kHz), 10 V (150 kHz - 80 MHz)
FCC CFR47 Part 15 Class A EN 55022 Class A	FCC CFR47 Part 15 Class A EN 55022 Class A	FCC CFR47 Part 15 Class A EN 55022 Class A
cUL 508 (E175531)	cUL 508 (E175531)	cUL 508 (E175531)
cUL 1604 Class 1 Div 2 (E203960)	cUL 1604 Class 1 Div 2 (E203960)	cUL 1604 Class 1 Div 2 (E203960)
cUL 60950 (E168643) Germanischer Lloyd (15 662 - 00 HH)	cUL 60950 (E168643) Germanischer Lloyd (15 662 - 00 HH)	cUL 60950 (E168643) Germanischer Lloyd (15 662 - 00 HH)
device, terminal block, operating manual rail power supply RPS 30, RPS 80 EEC or RPS 120 EEC, 19" installation frame	device, terminal block, operating manual rail power supply RPS 30, RPS 80 EEC or RPS 120 EEC, 19" installation frame	device, terminal block, operating manual rail power supply RPS 30, RPS 80 EEC or RPS 120 EEC, 19" installation frame

# Rail Family > Unmanaged Rail-Switches

Туре	RS2-4TX/1FX-SM EEC	RS2-5TX
Order No.	943 774-001	943 732-003
	Unmanaged Industrial Ethernet Rail Switch Store and forward switching mode, Ethernet (10 Mbit/s) and Fast-Ethernet (100 Mbit/s)	Unmanaged Industrial Ethernet Rail Switch, store and forward switching mode, Ethernet (10 Mbit/s) and Fast-Ethernet (100 Mbit/s)
Product description Port type and quantity	4 x 10/100BASE-TX, TP cable, RJ45 sockets, auto-crossing, auto-negotiation, auto-polarity, 1 x 100BASE-FX, SM cable, SC sockets	5 x 10/100Base-TX, TP cable, RJ45 sockets, auto-crossing, auto-negotiation, auto-polarity
More Interfaces Power supply/signaling contact	1 plug-in terminal block, 5-pin	1 plug-in terminal block, 5-pin / no signal contact
Network size - length of cable Twisted pair (TP) Multimode fiber (MM) 50/125 µm	0 - 100 m	0 - 100 m
Multimode fiber (MM) 62.5/125 μm  Single mode fiber (SM) 9/125 μm  Single mode fiber (LH) 9/125 μm (long haul	0 - 32.5 km, 16 dB link budget at 1300 nm, A = 0.4 dB/km, 3 dB reserve, D = 3.5 ps/(nm x km)	
transceiver)  Network size - cascadibility  Line - / star topology	any	any
Power requirements Operating voltage Current consumption at 24 V DC Power consumption	24 V DC (-25% to +30%) Max. 220 mA max 5,4 W at 24 V DC	24 V DC (-25% to +30%) max. 130 mA max. 2,6 W at 24 V DC
Service Diagnostics	LEDs (power, link status, data, error), signal contact / fault relais (24 V DC / 1 A)	LEDs (power, link status, data, error)
Redundancy functions	redundant 24 V power supply	redundant 24 V power supply
Ambient conditions Operating temperature Storage/transport temperature Relative humidity (non-condensing) MTBF	-40 °C to +70 °C -40 °C to +85 °C 10% to 95% 54 years; MIL-HDBK 217F: Gb 25 °C	0 °C to +60 °C -25 °C to +70 °C 10% to 95% 116.3 years; MIL-HDBK 217F: Gb 25 °C
Mechanical construction Dimensions (W x H x D) Mounting Weight Protection class	47 mm x 135 mm x 111 mm DIN Rail 35 mm 320 g IP 20	40 mm x 145 mm x 80 mm DIN Rail 35 mm 520 g IP 20
Mechanical stability IEC 60068-2-27 shock IEC 60068-2-6 vibration	15 g, 11 ms duration, 18 shocks 1 mm, 2 Hz - 13.2 Hz, 90 min.; 0.7g, 13.2 Hz - 100 Hz, 90 min.; 3.5 mm, 3 Hz - 9 Hz, 10 cycles, 1 octave/min.; 1g, 9 Hz - 150 Hz, 10 cycles, 1 octave/min.	15 g, 11 ms duration, 18 shocks 3.5 mm, 3 Hz - 9 Hz, 10 cycles, 1 octave/min.; 1g, 9 Hz - 150 Hz, 10 cycles, 1 octave/min.
EMC interference immunity EN 61000-4-2 electrostatic discharge (ESD) EN 61000-4-3 electromagnetic field EN 61000-4-4 fast transients (burst) EN 61000-4-5 surge voltage	6 kV contact discharge, 8 kV air discharge 10 V/m (80 - 1000 MHz) 2 kV power line, 1 kV data line power line: 2 kV (line/earth), 1 kV (line/line), 1 kV data line	4 kV contact discharge, 8 kV air discharge 10 V/m (80 - 1000 MHz) 2 kV power line, 1 kV data line power line: 1 kV (line/earth), 0.5 kV (line/line), 1 kV data line
EMC emitted immunity	3 V (10 kHz - 150 kHz), 10 V (150 kHz - 80 MHz)	10 V (150 kHz - 80 MHz)
FCC CFR47 Part 15 EN 55022	FCC CFR47 Part 15 Class A EN 55022 Class A	FCC CFR47 Part 15 Class A EN 55022 Class A
Approvals Safety of industrial control equipment EMV regulations for assembly in vehicles	cUL 508 (E175531)	cUL 508 (E175531)
Hazardous locations Employment in vehicles Safety of information technology equipment	cUL 1604 Class 1 Div 2 (E203960) cUL 60950 (E168643)	cUL 60950 (E168643)
Germanischer Lloyd  Scope of delivery and accessories	Germanischer Lloyd (15 662 - 00 HH)	, ,
Scope of delivery Accessories to order separately	device, terminal block, operating manual rail power supply RPS 30, RPS 80 EEC or RPS 120 EEC, 19" installation frame	device, terminal block, operating manual rail power supply RPS 30, RPS 80 EEC or RPS 120 EEC, 19" installation frame

# Rail Family > Unmanaged Rail-Switches

## RS2-5TX/FX

943 732-103



Unmanaged Industrial Ethernet Rail-Switch, store and forward switching mode, Ethernet (10 Mbit/s) and Fast-Ethernet (100 Mbit/s)

4 x 10/100BASE-TX, TP cable, RJ45 sockets, auto-crossing, auto-negotiation, auto-polarity, 1 x 100BASE-FX, MM cable, MTRJ socket

1 plug-in terminal block, 5-pin / no signal contact  $\,$ 

0 - 100 m

0 - 5000 m, 8 dB link budget at 1300 nm, A = 1 dB/km, 3 dB reserve, B = 800 MHz x km 0 - 4000 m, 11 dB link budget at 1300 nm, A = 1 dB/km, 3 dB reserve, B = 500 MHz x km

any

24 V DC (-25% to +30%) max. 180 mA max. 4,0 W at 24 V DC

LEDs (power, link status, data, error)

redundant 24 V power supply

0 °C to +60 °C -25 °C to +70 °C 10% to 95% 74,4 years; MIL-HDBK 217F: Gb 25 °C

40 mm x 145 mm x 80 mm DIN Rail 35 mm 520 g IP 20

15 g, 11 ms duration, 18 shocks 3.5 mm, 3 Hz - 9 Hz, 10 cycles, 1 octave/min.; 1g, 9 Hz - 150 Hz, 10 cycles, 1 octave/min.

4 kV contact discharge, 8 kV air discharge 10 V/m 2 kV power line, 1 kV data line power line: 1 kV (line/earth), 0.5 kV (line/line), 1 kV data line 10 V (150 kHz - 80 MHz)

FCC CFR47 Part 15 Class A EN 55022 Class A

cUL 508 (E175531)

cUL 60950 (E168643)

device, terminal block, operating manual rail power supply RPS 30, RPS 80 EEC or RPS 120 EEC, 19" installation frame

# OpenRail > Compact > Unmanaged Switches

Туре	RS20-0800T1T1SDAUHH
Order No.	RS20-0800T1T1SDAUHH
	8 port Fast Ethernet-switch, unmanaged, for DIN rail store-and-forward-switching, fanless design
Product description Port type and quantity	8 ports in total; 1. Uplink: 10/100BASE-TX, RJ45; 2. Uplink: 10/100BASE-TX, RJ45, 6 x standard 10/100 BASE TX, RJ45
More Interfaces Power supply/signaling contact	1 x plug-in terminal block, 6-pin
Network size - length of cable	1 x plug-in terminal block, 0-pin
Twisted pair (TP) Multimode fiber (MM) 50/125 µm Multimode fiber (MM) 62.5/125 µm Single mode fiber (SM) 9/125 µm Single mode fiber (LH) 9/125 µm (long haul transceiver)	0 - 100 m
Network size - cascadibility	
Line - / star topology  Power requirements	any
Operating voltage Current consumption at 24 V DC Current consumption at 48 V DC Power output in Btu (IT) h	12/24/48 V DC (9,6-60) V and 24 V AC (18-30) V (redundant) 221 mA 111 mA 18.1
Ambient conditions Operating temperature	0° to +60°C
Service Diagnostics	LEDs (power, link status, data, error
Ambient conditions Storage/transport temperature	-40° to +70°C
Service Redundancy functions	redundant 24 V power supply
Ambient conditions Relative humidity (non-condensing) MTBF	10% to 95% 63.3 years (MIL-HDBK-217F)
Mechanical construction Dimensions (W x H x D) Mounting Weight Protection class	74 x 131 x 111 DIN Rail 410 g IP20
Mechanical stability IEC 60068-2-27 shock IEC 60068-2-6 vibration	15 g, 11 ms duration, 18 schocks 1 mm, 2 Hz - 13.2 Hz, 90 min.; 0.7g, 13,2 Hz - 100 Hz, 90 min.; 3.5 mm, 3 Hz - 9 Hz, 10 cycles, 1 octave/min.; 1g, 9 Hz - 150 Hz, 10 cycles, 1 octave/min.
EMC interference immunity EN 61000-4-2 electrostatic discharge (ESD) EN 61000-4-3 electromagnetic field EN 61000-4-4 fast transients (burst) EN 61000-4-5 surge voltage EN 61000-4-6 conducted immunity	6 kV contact discharge, 8kV air discharge 10 V/m (80 - 1000 MHz) 2 kV power line, 1 kV data line power line: 2kV (line/earth), 1kV (line/line), 1kV data line 3 V (10 kHz - 150 kHz), 10 V (150 kHz - 80 MHz)
EMC emitted immunity FCC CFR47 Part 15 EN 55022	FCC CFR47 Part 15 EN 55022 Class A
Approvals Safety of industrial control equipment Hazardous locations Germanischer Lloyd Substation	cUL 508 cUL 1604 Class1 Div 2 - -
Railway norm  Scope of delivery and accessories	-
Scope of delivery Accessories to order separately	Device, terminal block, operating manual Rail power supply RPS 30, RPS 80 EEC or RPS 120 EEC, 19" installation frame

# **Unmanaged Switches > Versions**

Туре	RS20-0800M2M2SDAUHH	RS20-0800S2S2SDAUHH
Order No.	RS20-0800M2M2SDAUHH	RS20-0800S2S2SDAUHH
	8 port Fast Ethernet-switch, unmanaged, for DIN rail store-and-forward-switching, fanless design	port Fast Ethernet-switch, unmanaged, for     DIN rail store-and-forward-switching, fanless     design
Product description Port type and quantity	8 ports in total; 1. Uplink: 100BASE-FX, MM-SC; 2. Uplink: 100BASE-FX, MM-SC, 6 x standard 10/100 BASE TX, RJ45	8 ports in total; 1. Uplink: 100BASE-FX, SM-SC; 2. Uplink: 100BASE-FX, SM-SC, 6 x standard 10/100 BASE TX, RJ45
Network size - length of cable Multimode fiber (MM) 50/125 μm Multimode fiber (MM) 62.5/125 μm	0 - 5000 m, 8 dB link budget at 1300 nm, A = 1 d/km, 3 dB reserve, B = 800 MHz x km 0 - 4000 m, 11 dB link budget at 1300 nm, A = 1 dB/km, 3 dB reserve, B = 500 MHz x km	
Single mode fiber (SM) 9/125 μm		0 - 32,5 km, 16 dB link budget at 1300 nm, A = 0,4 dB/km, 3 dB reserve, D = 3,5 ps/(nm x km)
Power requirements		
Current consumption at 24 V DC	321 mA	321 mA
Current consumption at 48 V DC	161 mA	161 mA
Power output in Btu (IT) h	26.3	26.3
Ambient conditions MTBF	53.4 years (MIL-HDBK-217F)	33.5 years (MIL-HDBK-217F)

# OpenRail > Compact > Unmanaged Switches

Туре	RS20-1600T1T1SDAUHH
Order No.	943 434-047
	16 port Fast Ethernet-switch, unmanaged, for DIN rail store-and-forward-switching, fanless design
Product description Port type and quantity	16 ports in total; 1. Uplink: 10/100BASE-TX, RJ45; 2. Uplink: 10/100BASE-TX, RJ45, 14 x standard 10/100 BASE TX, RJ45
More Interfaces	1 v plus in terminal black C pin
Power supply/signaling contact  Network size - length of cable	1 x plug-in terminal block, 6-pin
Twisted pair (TP) Multimode fiber (MM) 50/125 µm Multimode fiber (MM) 62.5/125 µm Single mode fiber (SM) 9/125 µm Single mode fiber (LH) 9/125 µm (long haul transceiver)	0 - 100 m
Network size - cascadibility Line - / star topology	any
Power requirements Operating voltage Current consumption at 24 V DC Current consumption at 48 V DC Power output in Btu (IT) h	any  12/24/48 V DC (9,6-60) V and 24 V AC (18-30) V (redundant) 392 mA 196 mA 32.1
Ambient conditions	02.1
Operating temperature Service	0° to +60°C
Diagnostics	LEDs (power, link status, data, error
Ambient conditions Storage/transport temperature	-40° to +70°C
Service Redundancy functions	redundant 24 V power supply
Ambient conditions Relative humidity (non-condensing) MTBF	10% to 95% 45.4 years (MIL-HDBK-217F)
Mechanical construction Dimensions (W x H x D) Mounting Weight Protection class	110 x 131 x 111 DIN Rail 600 g IP20
Mechanical stability IEC 60068-2-27 shock IEC 60068-2-6 vibration	15 g, 11 ms duration, 18 schocks 1 mm, 2 Hz - 13.2 Hz, 90 min.; 0.7g, 13,2 Hz - 100 Hz, 90 min.; 3.5 mm, 3 Hz - 9 Hz, 10 cycles, 1 octave/min.; 1g, 9 Hz - 150 Hz, 10 cycles, 1 octave/min.
EMC interference immunity EN 61000-4-2 electrostatic discharge (ESD) EN 61000-4-3 electromagnetic field EN 61000-4-4 fast transients (burst) EN 61000-4-5 surge voltage EN 61000-4-6 conducted immunity	6 kV contact discharge, 8kV air discharge 10 V/m (80 - 1000 MHz) 2 kV power line, 1 kV data line power line: 2kV (line/earth), 1kV (line/line), 1kV data line 3 V (10 kHz - 150 kHz), 10 V (150 kHz - 80 MHz)
EMC emitted immunity FCC CFR47 Part 15 EN 55022	FCC CFR47 Part 15 EN 55022 Class A
Approvals Safety of industrial control equipment Hazardous locations Germanischer Lloyd Substation Railway norm	cUL 508 cUL 1604 Class1 Div 2
Scope of delivery and accessories	
Scope of delivery Accessories to order separately	Device, terminal block, operating manual Rail power supply RPS 30, RPS 80 EEC or RPS 120 EEC, 19" installation frame

# **Unmanaged Switches > Versions**

Туре	RS20-1600M2M2SDAUHH	RS20-1600S2S2SDAUHH
Order No.	943 434-048	943 434-053
	16 port Fast Ethernet-switch, unmanaged, for DIN rail store-and-forward-switching, fanless design	16 port Fast Ethernet-switch, unmanaged, for DIN rail store-and-forward-switching, fanless design
Product description Port type and quantity	16 ports in total; 1. Uplink: 100BASE-FX, MM-SC; 2. Uplink: 100BASE-FX, MM-SC, 14 x standard 10/100 BASE TX. RJ45	16 ports in total; 1. Uplink: 100BASE-FX, SM-SC; 2. Uplink: 100BASE-FX, SM-SC, 14 x standard 10/100 BASE TX. RJ45
<b>Network size - length of cable</b> Multimode fiber (MM) 50/125 μm	0 - 5000 m, 8 dB link budget at 1300 nm, A = 1 d/km, 3 dB reserve, B = 800 MHz x km	
Multimode fiber (MM) 62.5/125 $\mu m$ Single mode fiber (SM) 9/125 $\mu m$	0 - 4000 m, 11 dB link budget at 1300 nm, A = 1 dB/km, 3 dB reserve, B = 500 MHz x km	0 - 32,5 km, 16 dB link budget at 1300 nm, A = 0,4 dB/km, 3 dB reserve, D = 3,5 ps/(nm x km)
Power requirements		
Current consumption at 24 V DC	492 mA	492 mA
Current consumption at 48 V DC	246 mA	246 mA
Power output in Btu (IT) h	40.3	40.3
Ambient conditions		
MTBF	40.1 years (MIL-HDBK-217F)	27.8 years (MIL-HDBK-217F)

# OpenRail > Compact > Unmanaged Switches

Туре	RS20-2400T1T1SDAUHH
Order No.	RS20-2400T1T1SDAUHH
	24 port Fast Ethernet-switch, unmanaged, for DIN rail store-and-forward-switching, fanless design
Product description Port type and quantity	24 ports in total; 1. Uplink: 10/100BASE-TX, RJ45; 2. Uplink: 10/100BASE-TX, RJ45, 22 x standard 10/100 BASE TX, RJ45
More Interfaces	
Power supply/signaling contact  Network size - length of cable	1 x plug-in terminal block, 6-pin
Twisted pair (TP) Multimode fiber (MM) 50/125 µm Multimode fiber (MM) 62.5/125 µm Single mode fiber (SM) 9/125 µm Single mode fiber (LH) 9/125 µm (long haul transceiver)	0 - 100 m
Network size - cascadibility Line - / star topology	any
Power requirements Operating voltage Current consumption at 24 V DC Current consumption at 48 V DC Power output in Btu (IT) h	12/24/48 V DC (9,6-60) V and 24 V AC (18-30) V (redundant) 563 mA 282 mA 46.1
Ambient conditions	40.1
Operating temperature	0° to +60°C
Service Diagnostics	LEDs (power, link status, data, error
Ambient conditions Storage/transport temperature	-40° to +70°C
Service Redundancy functions	redundant 24 V power supply
Ambient conditions Relative humidity (non-condensing) MTBF	10% to 95% 37.5 years (MIL-HDBK-217F)
Mechanical construction Dimensions (W x H x D) Mounting Weight Protection class	110 x 131 x 111 DIN Rail 650 g IP20
Mechanical stability IEC 60068-2-27 shock IEC 60068-2-6 vibration	15 g, 11 ms duration, 18 schocks 1 mm, 2 Hz - 13.2 Hz, 90 min.; 0.7g, 13,2 Hz - 100 Hz, 90 min.; 3.5 mm, 3 Hz - 9 Hz, 10 cycles, 1 octave/min.; 1g, 9 Hz - 150 Hz, 10 cycles, 1 octave/min.
EMC interference immunity EN 61000-4-2 electrostatic discharge (ESD) EN 61000-4-3 electromagnetic field EN 61000-4-4 fast transients (burst) EN 61000-4-5 surge voltage EN 61000-4-6 conducted immunity	6 kV contact discharge, 8kV air discharge 10 V/m (80 - 1000 MHz) 2 kV power line, 1 kV data line power line: 2kV (line/earth), 1kV (line/line), 1kV data line 3 V (10 kHz - 150 kHz), 10 V (150 kHz - 80 MHz)
EMC emitted immunity FCC CFR47 Part 15 EN 55022	FCC CFR47 Part 15 EN 55022 Class A
Approvals Safety of industrial control equipment Hazardous locations Germanischer Lloyd Substation Railway norm	cUL 508 cUL 1604 Class1 Div 2
Scope of delivery and accessories Scope of delivery	Device, terminal block, operating manual
Accessories to order separately	Rail power supply RPS 30, RPS 80 EEC or RPS 120 EEC, 19" installation frame

# **Unmanaged Switches > Versions**

Туре	RS20-2400M2M2SDAUHH	RS20-2400S2S2SDAUHH
Order No.	RS20-2400M2M2SDAUHH	RS20-2400S2S2SDAUHH
	24 port Fast Ethernet-switch, unmanaged, for DIN rail store-and-forward-switching, fanless design	24 port Fast Ethernet-switch, unmanaged, for DIN rail store-and-forward-switching, fanless design
Product description		
Port type and quantity	24 ports in total; 1. Uplink: 100BASE-FX, MM-SC; 2. Uplink: 100BASE-FX, MM-SC, 22 x standard 10/100 BASE TX, RJ45	24 ports in total; 1. Uplink: 100BASE-FX, SM-SC; 2. Uplink: 100BASE-FX, SM-SC, 22 x standard 10/100 BASE TX, RJ45
Network size - length of cable		
Multimode fiber (MM) 50/125 μm	0 - 5000 m, 8 dB link budget at 1300 nm, A = 1 d/km, 3 dB reserve, B = 800 MHz x km	
Multimode fiber (MM) 62.5/125 μm	0 - 4000 m, 11 dB link budget at 1300 nm, A = 1 dB/km, 3 dB reserve, B = 500 MHz x km	
Single mode fiber (SM) 9/125 μm		0 - 32,5 km, 16 dB link budget at 1300 nm, A = 0,4 dB/km, 3 dB reserve, D = 3,5 ps/(nm x km)
Power requirements		
Current consumption at 24 V DC	663 mA	663 mA
Current consumption at 48 V DC	332 mA	332 mA
Power output in Btu (IT) h	54.3	54.3
Ambient conditions		
MTBF	33.8 years (MIL-HDBK-217F)	24.6 years (MIL-HDBK-217F)

# OpenRail > Compact > Unmanaged Switches

Туре	RS30-0802T1T1SDAUHH	
Order No.	RS30-0802T1T1SDAUHH	
	10 port Gigabit/Fast Ethernet-switch (2 x GE, 8 x FE), unmanaged, for DIN rail store-and-forward-switching, fanless design	
Product description Port type and quantity	10 ports in total, 2 Gigabit Ethernet Ports; 1. Uplink: 10/1000BASE-TX, RJ45; 2. Uplink: 10/1000BASE-TX, RJ45, 8 x standard 10/100 BASE TX, RJ45	
More Interfaces Power supply/signaling contact	1 x plug-in terminal block, 6-pin	
Network size - length of cable Twisted pair (TP) Multimode fiber (MM) 50/125 μm Multimode fiber (MM) 62.5/125 μm Single mode fiber (SM) 9/125 μm Single mode fiber (LH) 9/125 μm (long haul transceiver)	0 - 100 m	
Network size - cascadibility Line - / star topology	any	
Power requirements Operating voltage Current consumption at 24 V DC Current consumption at 48 V DC Power output in Btu (IT) h	12/24/48 V DC (9,6-60) V and 24 V AC (18-30) V (redundant) 346 mA 186 mA 28.3	
Ambient conditions Operating temperature	0° to +60°C	
Service Diagnostics	LEDs (power, link status, data, error	
Ambient conditions Storage/transport temperature	-40° to +70°C	
Service Redundancy functions	redundant 24 V power supply	
Ambient conditions Relative humidity (non-condensing) MTBF	10% to 95% 52.6 years (MIL-HDBK-217F)	
Mechanical construction Dimensions (W x H x D) Mounting Weight Protection class	74 x 131 x 111 DIN Rail 410 g IP20	
Mechanical stability IEC 60068-2-27 shock IEC 60068-2-6 vibration	15 g, 11 ms duration, 18 schocks 1 mm, 2 Hz - 13.2 Hz, 90 min.; 0.7g, 13,2 Hz - 100 Hz, 90 min.; 3.5 mm, 3 Hz - 9 Hz, 10 cycles, 1 octave/min.; 1g, 9 Hz - 150 Hz, 10 cycles, 1 octave/min.	
EMC interference immunity EN 61000-4-2 electrostatic discharge (ESD) EN 61000-4-3 electromagnetic field EN 61000-4-4 fast transients (burst) EN 61000-4-5 surge voltage EN 61000-4-6 conducted immunity	6 kV contact discharge, 8kV air discharge 10 V/m (80 - 1000 MHz) 2 kV power line, 1 kV data line power line: 2kV (line/earth), 1kV (line/line), 1kV data line 3 V (10 kHz - 150 kHz), 10 V (150 kHz - 80 MHz)	
EMC emitted immunity FCC CFR47 Part 15 EN 55022	FCC CFR47 Part 15 EN 55022 Class A	
Approvals Safety of industrial control equipment Hazardous locations Germanischer Lloyd Substation Railway norm	cUL 508 cUL 1604 Class1 Div 2 - -	
Scope of delivery and accessories Scope of delivery Accessories to order separately	Device, terminal block, operating manual Rail power supply RPS 30, RPS 80 EEC or RPS 120 EEC, 19" installation frame	

# **Unmanaged Switches > Versions**

Туре	RS30-0802O6O6SDAUHH
Order No.	RS30-0802O6O6SDAUHH
	10 port Gigabit/Fast Ethernet-switch (2 x GE, 8 x FE), unmanaged, for DIN rail store-and-forward-switching, fanless design
Product description Port type and quantity	10 ports in total, 2 Gigabit Ethernet Ports; 1. Uplink: Gigabit SFP-Slot; 2. Uplink: Gigabit SFP-Slot, 8 x standard 10/100 BASE TX, RJ45
Network size - length of cable Multimode fiber (MM) 50/125 μm  Multimode fiber (MM) 62.5/125 μm  Single mode fiber (SM) 9/125 μm  Single mode fiber (LH) 9/125 μm (long haul transceiver)	cf. SFP module M-SFP-SX/LC and M-SFP- LX/LC cf. SFP module M-SFP-SX/LC and M-SFP- LX/LC cf. SFP module M-SFP-LX/LC cf. SFP module M-SFP-LH/LC and M-SFP- LX+/LC
Power requirements Current consumption at 24 V DC Current consumption at 48 V DC Power output in Btu (IT) h	320 mA 172 mA 26.3

www.hirschmann.com

# OpenRail > Compact > Unmanaged Switches

Туре	RS30-1602T1T1SDAUHH	
Order No.	RS30-1602T1T1SDAUHH	
	18 port Gigabit/Fast Ethernet-switch (2 x GE, 16 x FE), unmanaged, for DIN rail store-and-forward-switching, fanless design	
Product description	40	
Port type and quantity	18 ports in total, 2 Gigabit Ethernet Ports; 1. Uplink: 10/1000BASE-TX, RJ45; 2. Uplink: 10/1000BASE-TX, RJ45, 16 x standard 10/100 BASE TX, RJ45	
More Interfaces Power supply/signaling contact	1 x plug-in terminal block, 6-pin	
Network size - length of cable	T X plug in terminal blook, o pin	
Twisted pair (TP) Multimode fiber (MM) 50/125 $\mu m$ Multimode fiber (MM) 62.5/125 $\mu m$ Single mode fiber (SM) 9/125 $\mu m$ Single mode fiber (LH) 9/125 $\mu m$ (long haul transceiver)	0 - 100 m	
Network size - cascadibility Line - / star topology	any	
Power requirements Operating voltage Current consumption at 24 V DC Current consumption at 48 V DC Power output in Btu (IT) h	12/24/48 V DC (9,6-60) V and 24 V AC (18-30) V (redundant) 542 mA 271 mA 44.4	
Ambient conditions		
Operating temperature	0° to +60°C	
Service Diagnostics	LEDs (power, link status, data, error	
Ambient conditions Storage/transport temperature	-40° to +70°C	
Service Redundancy functions	redundant 24 V power supply	
Ambient conditions Relative humidity (non-condensing) MTBF	10% to 95% 39.6 years (MIL-HDBK-217F)	
Mechanical construction Dimensions (W x H x D) Mounting Weight Protection class	110 x 131 x 111 DIN Rail 600 g IP20	
Mechanical stability IEC 60068-2-27 shock IEC 60068-2-6 vibration	15 g, 11 ms duration, 18 schocks 1 mm, 2 Hz - 13.2 Hz, 90 min.; 0.7g, 13,2 Hz - 100 Hz, 90 min.; 3.5 mm, 3 Hz - 9 Hz, 10 cycles, 1 octave/min.; 1g, 9 Hz - 150 Hz, 10 cycles, 1 octave/min.	
EMC interference immunity EN 61000-4-2 electrostatic discharge (ESD) EN 61000-4-3 electromagnetic field EN 61000-4-4 fast transients (burst) EN 61000-4-5 surge voltage EN 61000-4-6 conducted immunity	6 kV contact discharge, 8kV air discharge 10 V/m (80 - 1000 MHz) 2 kV power line, 1 kV data line power line: 2kV (line/earth), 1kV (line/line), 1kV data line 3 V (10 kHz - 150 kHz), 10 V (150 kHz - 80 MHz)	
EMC emitted immunity FCC CFR47 Part 15 EN 55022	FCC CFR47 Part 15 EN 55022 Class A	
Approvals Safety of industrial control equipment Hazardous locations Germanischer Lloyd Substation	cUL 508 cUL 1604 Class1 Div 2 -	
Railway norm	•	
Scope of delivery and accessories Scope of delivery Accessories to order separately	Device, terminal block, operating manual Rail power supply RPS 30, RPS 80 EEC or RPS 120 EEC, 19" installation frame	
	1 1 1 1 1 1 1 1 1 1 1 1 1 1 1 1 1 1 1	

# **Unmanaged Switches > Versions**

Туре	RS30-1602O6O6SDAUHH
Order No.	RS30-1602O6O6SDAUHH
	18 port Gigabit/Fast Ethernet-switch (2 x GE, 16 x FE), unmanaged, for DIN rail store-and-forward-switching, fanless design
Product description Port type and quantity	18 ports in total, 2 Gigabit Ethernet Ports; 1.
At a management of the second	Uplink: Gigabit SFP-Slot; 2. Uplink: Gigabit SFP-Slot, 16 x standard 10/100 BASE TX, RJ45
Network size - length of cable Multimode fiber (MM) 50/125 μm	cf. SFP module M-SFP-SX/LC and M-SFP-
ividitifficae fiber (iviivi) 50/125 μm	LX/LC
Multimode fiber (MM) 62.5/125 μm	cf. SFP module M-SFP-SX/LC and M-SFP- LX/LC
Single mode fiber (SM) 9/125 µm	cf. SFP module M-SFP-LX/LC
Single mode fiber (LH) 9/125 µm (long haul transceiver)	cf. SFP module M-SFP-LH/LC and M-SFP-LX+/LC
Power requirements	
Current consumption at 24 V DC Current consumption at 48 V DC	516 mA 257 mA
Power output in Btu (IT) h	42.4

# OpenRail > Compact > Unmanaged Switches

Туре	RS30-2402T1T1SDAUHH
Order No.	RS30-2402T1T1SDAUHH
	26 port Gigabit/Fast Ethernet-switch (2 x GE, 24 x FE), unmanaged, for DIN rail store-and-forward-switching, fanless design
Product description	
Port type and quantity	26 ports in total, 2 Gigabit Ethernet Ports; 1. Uplink: 10/1000BASE-TX, RJ45; 2. Uplink: 10/1000BASE-TX, RJ45, 24 x standard 10/100 BASE TX, RJ45
More Interfaces	
Power supply/signaling contact	1 x plug-in terminal block, 6-pin
Network size - length of cable Twisted pair (TP) Multimode fiber (MM) 50/125 μm Multimode fiber (MM) 62.5/125 μm Single mode fiber (SM) 9/125 μm Single mode fiber (LH) 9/125 μm (long haul transceiver)	0 - 100 m
Network size - cascadibility	
Line - / star topology	any
Power requirements Operating voltage Current consumption at 24 V DC Current consumption at 48 V DC Power output in Btu (IT) h	12/24/48 V DC (9,6-60) V and 24 V AC (18-30) V (redundant) 654 mA 327 mA 53.6
Ambient conditions	00.1 0000
Operating temperature	0° to +60°C
Service Diagnostics	LEDs (power, link status, data, error
Ambient conditions	ELDS (power, min status, data, error
Storage/transport temperature	-40° to +70°C
Service Redundancy functions	redundant 24 V power supply
Ambient conditions Relative humidity (non-condensing) MTBF	10% to 95% 33.5 years (MIL-HDBK-217F)
Mechanical construction Dimensions (W x H x D) Mounting Weight Protection class	110 x 131 x 111 DIN Rail 650 g IP20
Mechanical stability IEC 60068-2-27 shock IEC 60068-2-6 vibration	15 g, 11 ms duration, 18 schocks 1 mm, 2 Hz - 13.2 Hz, 90 min.; 0.7g, 13,2 Hz - 100 Hz, 90 min.; 3.5 mm, 3 Hz - 9 Hz, 10 cycles, 1 octave/min.; 1g, 9 Hz - 150 Hz, 10 cycles, 1 octave/min.
EMC interference immunity EN 61000-4-2 electrostatic discharge (ESD) EN 61000-4-3 electromagnetic field EN 61000-4-4 fast transients (burst) EN 61000-4-5 surge voltage EN 61000-4-6 conducted immunity	6 kV contact discharge, 8kV air discharge 10 V/m (80 - 1000 MHz) 2 kV power line, 1 kV data line power line: 2kV (line/earth), 1kV (line/line), 1kV data line 3 V (10 kHz - 150 kHz), 10 V (150 kHz - 80 MHz)
EMC emitted immunity FCC CFR47 Part 15 EN 55022	FCC CFR47 Part 15 EN 55022 Class A
Approvals Safety of industrial control equipment Hazardous locations Germanischer Lloyd Substation	cUL 508 cUL 1604 Class1 Div 2 - -
Railway norm	•
Scope of delivery and accessories Scope of delivery	Device, terminal block, operating manual
Accessories to order separately	Rail power supply RPS 30, RPS 80 EEC or RPS 120 EEC, 19" installation frame

• • • • • • • • • • • • • • • • • • •	,
Туре	RS30-2402O6O6SDAUHH
Order No.	RS30-2402O6O6SDAUHH
	26 port Gigabit/Fast Ethernet-switch (2 x GE,
	24 x FE), unmanaged, for DIN rail store-and-for- ward-switching, fanless design
Product description	
Port type and quantity	26 ports in total, 2 Gigabit Ethernet Ports; 1. Uplink: Gigabit SFP-Slot; 2. Uplink: Gigabit SFP-Slot, 24 x standard 10/100 BASE TX, RJ45
Network size - length of cable	
Multimode fiber (MM) 50/125 μm	cf. SFP module M-SFP-SX/LC and M-SFP- LX/LC
Multimode fiber (MM) 62.5/125 μm	cf. SFP module M-SFP-SX/LC and M-SFP- LX/LC
Single mode fiber (SM) 9/125 µm	cf. SFP module M-SFP-LX/LC
Single mode fiber (LH) 9/125 µm (long haul transceiver)	cf. SFP module M-SFP-LH/LC and M-SFP-LX+/LC
Power requirements	
Current consumption at 24 V DC	628 mA
Current consumption at 48 V DC Power output in Btu (IT) h	313 mA 51.6
Tower output III bitu (IT) II	J1.U

### Rail Family > Unmanaged Rail-Switches

Туре	SPIDER 1TX/1FX
Order No.	943 890-001
Duadrick description	Entry Level Industrial Ethernet Rail Switch, store and forward switching mode, Ethernet and Fast- Ethernet (10/100 Mbit/s)
Product description Port type and quantity	1 x 10/100BASE-TX, TP cable, RJ45 sockets, auto-crossing, auto-negotiation, auto-polarity 1 x 100BASE-FX, MM cable, SC sockets
More Interfaces Power supply/signaling contact	1 plug-in terminal block, 3-pin, no signal contact
Network size - length of cable Twisted pair (TP) Multimode fiber (MM) 50/125 μm	0 - 100m 0 - 5000 m, 8 dB link budget at 1300 nm, A = 1 dB/km, 3 dB reserve, B = 800 MHz x km
Multimode fiber (MM) 62.5/125 $\mu m$ Single mode fiber (SM) 9/125 $\mu m$ Single mode fiber (LH) 9/125 $\mu m$ (long haul	0 - 4000 m, 11 dB Link budget at 1300 nm, A = 1 dB/km, 3 dB reserve, B = 500 MHz x km
transceiver)  Network size - cascadibility Line - / star topology	Any
Power requirements Operating voltage Current consumption at 24 V DC Power consumption	9,6 V DC - 32 V DC Max. 130 mA Max. 3,0 W 10,2 Btu (IT)/h at 24 V DC
Service Diagnostics	LEDs (power, link status, data, data rate)
Redundancy Redundancy functions	w. The second se
Ambient conditions Operating temperature Storage/transport temperature Relative humidity (non-condensing) MTBF	0 °C to +60 °C -40 °C to +70 °C 10% to 95% 128.1 years; MIL-HDBK 217F: Gb 25 °C
Mechanical construction Dimensions (W x H x D) Mounting Weight Protection class	25 mm x 114 mm x 79 mm DIN Rail 35 mm 105 g IP 30
Mechanical stability IEC 60068-2-27 shock IEC 60068-2-6 vibration	15 g, 11 ms duration, 18 shocks 3.5 mm, 3 Hz - 9 Hz, 10 cycles, 1 octave/min.; 1g, 9 Hz - 150 Hz, 10 cycles, 1 octave/min.
EMC interference immunity EN 61000-4-2 electrostatic discharge (ESD) EN 61000-4-3 electromagnetic field EN 61000-4-4 fast transients (burst) EN 61000-4-5 surge voltage EN 61000-4-6 conducted immunity	6 kV contact discharge, 8 kV air discharge 10 V/m (80 - 1000 MHz) 2 kV power line, 4 kV data line Power line: 2 kV (line/earth), 1 kV (line/line), 1 kV data line 10 V (150 kHz - 80 kHz)
EMC emitted immunity FCC CFR47 Part 15 EN 55022	FCC CFR47 Part 15 Class A EN 55022 Class A
Approvals Safety of industrial control equipment EMV regulations for assembly in vehicles Hazardous locations Employment in vehicles Safety of information technology equipment Germanischer Lloyd	cUL 508 (E175531)
Scope of delivery and accessories Scope of delivery Accessories to order separately	Device, terminal block, operating manual Rail power supply RPS 30, RPS 80 EEC or RPS 120 EEC, 19" installation frame

Туре	SPIDER 1TX/1FX EEC	SPIDER 1TX/1FX-SM
Order No.	943 927-001	943 891-001
	Entry Level Industrial Ethernet Rail Switch, store and forward switching mode, Ethernet and Fast-Ethernet (10/100 Mbit/s)	Entry Level Industrial Ethernet Rail Switch, store and forward switching mode, Ethernet and Fast-Ethernet (10/100 Mbit/s)
Product description Port type and quantity	1 x 10/100BASE-TX, TP cable, RJ45 sockets, auto-crossing, auto-negotiation, auto-polarity 1 x 100BASE-FX, MM cable, SC sockets	1 x 10/100BASE-TX, TP cable, RJ45 sockets, auto-crossing, auto-negotiation, auto-polarity 1 x 100BASE-FX, SM cable, SC sockets
<b>Network size - length of cable</b> Twisted pair (TP) Multimode fiber (MM) 50/125 μm	0 - 100 m 0 - 5000 m, 8 dB link budget at 1300 nm, A = 1 dB/km, 3 dB reserve, B = 800 MHz x km	0 - 100 m
Multimode fiber (MM) 62.5/125 μm  Single mode fiber (SM) 9/125 μm	0 - 4000 m, 11 dB Link budget at 1300 nm, A = 1 dB/km, 3 dB reserve, B = 500 MHz x km	0 - 32,5 km, 16 dB link budget at 1300 nm, A = 0,4 dB/km, 3 dB reserve, D = 3,5 ps/(nm x
Power requirements Current consumption at 24 V DC Power consumption	Max. 130 mA Max. 3,0 W 10,2 Btu (IT)/h at 24 V DC	Max. 130 mA Max. 3,0 W 10,2 Btu (IT)/h at 24 V DC
Ambient conditions Operating temperature MTBF	-40 °C to +70 °C 128.1 years; MIL-HDBK 217F: Gb 25 °C	0 °C to +60 °C 101.5 years; MIL-HDBK 217F: Gb 25 °C
Mechanical construction Dimensions (W x H x D) Weight	25 mm x 114 mm x 79 mm 105 g	25 mm x 114 mm x 79 mm 105 g

Туре	SPIDER 1TX/1FX-SM EEC	SPIDER 3TX-TAP
Order No.	943 928-001	943 899-001
	Entry Level Industrial Ethernet Rail Switch, store and forward switching mode, Ethernet and Fast-Ethernet (10/100 Mbit/s)	Entry Level Industrial Ethernet Rail Switch, store and forward switching mode, Ethernet and Fast-Ethernet (10/100 Mbit/s)
Product description		
Port type and quantity	1 x 10/100BASE-TX, TP cable, RJ45 sockets, auto-crossing, auto-negotiation, auto-polarity 1 x 100BASE-FX, SM cable, SC sockets	3 x 10/100BASE-TX, TP cable, RJ45 sockets, auto-crossing, auto-negotiation, auto-polarity
Network size - length of cable Twisted pair (TP) Single mode fiber (SM) 9/125 μm	0 - 100 m 0 - 32,5 km, 16 dB link budget at 1300 nm, A = 0,4 dB/km, 3 dB reserve, D = 3,5 ps/(nm x km)	0 - 100 m
Power requirements Current consumption at 24 V DC Power consumption	Max. 130 mA Max. 3,0 W 10,2 Btu (IT)/h at 24 V DC	Max. 100 mA Max. 2.2 W 7,5 Btu (IT)/h bei 24 V DC
Ambient conditions Operating temperature MTBF	-40 °C to +70 °C 101.5 years; MIL-HDBK 217F: Gb 25 °C	0 °C to +60 °C 138.5 years; MIL-HDBK 217F: Gb 25 °C
Mechanical construction Dimensions (W x H x D) Weight	25 mm x 114 mm x 79 mm 105 g	25 mm x 114 mm x 79 mm 113 g

Туре	SPIDER 4TX/1FX	SPIDER 4TX/1FX EEC
Order No.	943 221-001	943 221-101
	Entry Level Industrial Ethernet Rail Switch, store and forward switching mode, Ethernet and Fast-Ethernet (10/100 Mbit/s)	Entry Level Industrial Ethernet Rail Switch, store and forward switching mode, Ethernet and Fast-Ethernet (10/100 Mbit/s)
Product description Port type and quantity	4 x 10/100BASE-TX, TP cable, RJ45 sockets, auto-crossing, auto-negotiation, auto-polarity 1 x 100BASE-FX, MM cable, SC sockets	4 x 10/100BASE-TX, TP cable, RJ45 sockets, auto-crossing, auto-negotiation, auto-polarity 1 x 100BASE-FX, MM cable, SC sockets
Network size - length of cable Twisted pair (TP) Multimode fiber (MM) 50/125 μm  Multimode fiber (MM) 62.5/125 μm	0 - 100 m 0 - 5000 m, 8 dB link budget at 1300 nm, A = 1 dB/km, 3 dB reserve, B = 800 MHz x km 0 - 4000 m,	0 - 100 m 0 - 5000 m, 8 dB link budget at 1300 nm, A = 1 dB/km, 3 dB reserve, B = 800 MHz x km 0 - 4000 m,
	11 dB link budget at 1300 nm, A = 1 dB/km, 3 dB reserve, B = 500 MHz x km	11 dB link budget at 1300 nm, A = 1 dB/km, 3 dB reserve, B = 500 MHz x km
Power requirements Current consumption at 24 V DC Power consumption	Max. 150 mA Max. 3,9 W 13,3 Btu (IT)/h at 24 V DC	Max. 150 mA Max. 3,9 W 13,3 Btu (IT)/h at 24 V DC
Ambient conditions Operating temperature MTBF	0 °C to +60 °C 112.0 years; MIL-HDBK 217F: Gb 25 °C	-40 °C to +70 °C 112.0 years; MIL-HDBK 217F: Gb 25 °C
Mechanical construction Dimensions (W x H x D) Weight	25 mm x 114 mm x 79 mm 120 g	25 mm x 114 mm x 79 mm 120 g

Туре	SPIDER 4TX/1FX-SM EEC	SPIDER 4TX/1FX-ST EEC
Order No.	943 880-001	943 914-001
	Entry Level Industrial Ethernet Rail Switch, store and forward switching mode, Ethernet and Fast-Ethernet (10/100 Mbit/s)	Entry Level Industrial Ethernet Rail Switch, store and forward switching mode, Ethernet and Fast-Ethernet (10/100 Mbit/s)
Product description Port type and quantity	4 x 10/100BASE-TX, TP cable, RJ45 sockets, auto-crossing, auto-negotiation, auto-polarity 1 x 100BASE-FX, SM cable, SC sockets	4 x 10/100BASE-TX, TP cable, RJ45 sockets, auto-crossing, auto-negotiation, auto-polarity 1 x 100BASE-FX, MM cable, ST sockets
Network size - length of cable Twisted pair (TP) Multimode fiber (MM) 50/125 μm  Multimode fiber (MM) 62.5/125 μm	0 - 100 m	0 - 100 m 0 - 5000 m, 8 dB link budget at 1300 nm, A = 1 dB/km, 3 dB reserve, B = 800 MHz x km 0 - 4000 m.
Waltimode fiber (WW) 62.6/126 pm		11 dB link budget at 1300 nm, A = 1 dB/km, 3 dB reserve, B = 500 MHz x km
Single mode fiber (SM) 9/125 μm	0 - 32,5 km, 16 dB Link Budget at 1300 nm, A = 0,4 dB/km, 3 dB Reserve, D = 3,5 ps/(nm x km)	
Power requirements Current consumption at 24 V DC Power consumption	Max. 150 mA Max. 3,9 W 13,3 Btu (IT)/h at 24 V DC	Max. 150 mA Max. 3,9 W 13,3 Btu (IT)/h at 24 V DC
Ambient conditions Operating temperature MTBF	-40 °C to +70 °C 93,9 years; MIL-HDBK 217F: Gb 25 °C	-40 °C to +70 °C 112.0 years; MIL-HDBK 217F: Gb 25 °C
Mechanical construction Dimensions (W x H x D) Weight	25 mm x 114 mm x 79 mm 120 g	25 mm x 114 mm x 79 mm 120 g

Туре	SPIDER 5TX	SPIDER 5TX EEC
Order No.	943 824-002	943 824-102
	Entry Level Industrial Ethernet Rail Switch, store and forward switching mode, Ethernet and Fast-Ethernet (10/100 Mbit/s)	Entry Level Industrial Ethernet Rail Switch, store and forward switching mode, Ethernet and Fast-Ethernet (10/100 Mbit/s)
Product description Port type and quantity	5 x 10/100BASE-TX, TP cable, RJ45 sockets, auto-crossing, auto-negotiation, auto-polarity	5 x 10/100BASE-TX, TP cable, RJ45 sockets, auto-crossing, auto-negotiation, auto-polarity
Network size - length of cable Twisted pair (TP)	0 - 100 m	0 - 100 m
Power requirements		
Current consumption at 24 V DC Power consumption	Max. 100 mA Max. 2,2 W 7,5 Btu (IT)/h at 24 V DC	Max. 100 mA Max. 2,2 W 7,5 Btu (IT)/h at 24 V DC
Ambient conditions		
Operating temperature MTBF	0 °C to +60 °C 123.7 years; MIL-HDBK 217F: Gb 25 °C	-40 °C to +70 °C 123.7 years; MIL-HDBK 217F: Gb 25 °C
Mechanical construction	0.5	05 444 70
Dimensions (W x H x D) Weight	25 mm x 114 mm x 79 mm 113 g	25 mm x 114 mm x 79 mm 113 g
Approvals EMV regulations for assembly in vehicles		approval according to motor vehicle directive 2005/83/EG (e1)
Employment in vehicles		E1

Туре	SPIDER 8TX	SPIDER 8TX EEC
Order No.	943 376-001	943 376-201
	#	
	Entry Level Industrial Ethernet Rail Switch, store and forward switching mode, Ethernet and Fast-Ethernet (10/100 Mbit/s)	Entry Level Industrial Ethernet Rail Switch, store and forward switching mode, Ethernet and Fast-Ethernet (10/100 Mbit/s)
Product description Port type and quantity	8 x 10/100BASE-TX, TP cable, RJ45 sockets, auto-crossing, auto-negotiation, auto-polarity	8 x 10/100BASE-TX, TP cable, RJ45 sockets, auto-crossing, auto-negotiation, auto-polarity
Network size - length of cable	0. 100	0 100
Twisted pair (TP)	0 - 100 m	0 - 100 m
Power requirements Current consumption at 24 V DC Power consumption	Max. 160 mA Max. 3,9 W 13,3 Btu (IT)/h at 24 V DC	Max. 160 mA Max. 3,9 W 13,3 Btu (IT)/h at 24 V DC
Ambient conditions		
Operating temperature MTBF	0 °C to +60 °C 105.7 years; MIL-HDBK 217F: Gb 25 °C	-40 °C bis +70 °C 105.7 years; MIL-HDBK 217F: Gb 25 °C
Mechanical construction Dimensions (W x H x D) Weight	40 mm x 114 mm x 79 mm 177 g	40 mm x 114 mm x 79 mm 177 g

### Rail Family > Unmanaged Rail-Switches

Туре	SPIDER II 8TX
Order No.	943 957-001
	Take Joseph Religion at Reil Quiteboaters and farmed suitabing made. Ethomat (40 Mbit/s)
	Entry Level Industrial Ethernet Rail-Switch, store and forward switching mode, Ethernet (10 Mbit/s) and Fast-Ethernet (100 Mbit/s)
Product description Port type and quantity	8 x 10/100BASE-TX, TP-cable, RJ45 sockets, auto-crossing, auto-negotiation, auto-polarity
More Interfaces Power supply/signaling contact	1 plug-in terminal block, 3-pin, no signaling contact
Network size - length of cable Twisted pair (TP) Multimode fiber (MM) 50/125 μm Multimode fiber (MM) 62.5/125 μm Single mode fiber (SM) 9/125 μm Single mode fiber (LH) 9/125 μm (long haul transceiver)	0 - 100 m n/a n/a n/a n/a
Network size - cascadibility Line - / star topology	Any
Power requirements Operating voltage Current consumption at 24 V DC Power consumption	DC 9.6 V - 32 V max. 150 mA max. 4.1 W; 14.0 Btu(IT)/h
Service	LEDe (a court limb status alaba alaba suta)
Diagnostics  Redundancy	LEDs (power, link status, data, data rate)
Redundancy functions	n/a
Ambient conditions Operating temperature Storage/transport temperature Relative humidity (non-condensing) MTBF	0 °C to +60 °C -40 °C to +70 °C 10% to 95% 98.8 years, MIL-HDBK 217F: Gb 25°C
Mechanical construction Dimensions (W x H x D) Mounting Weight Protection class	35 mm x 138mm x 121 mm DIN Rail 35 mm 246 g IP 30
Mechanical stability IEC 60068-2-27 shock IEC 60068-2-6 vibration	15 g, 11 ms duration, 18 shocks 3,5 mm, 3 Hz - 9 Hz, 10 cycles, 1 octave/min.; 1g, 9 Hz - 150 Hz, 10 cycles, 1 octave/min.
EMC interference immunity EN 61000-4-2 electrostatic discharge (ESD) EN 61000-4-3 electromagnetic field EN 61000-4-4 fast transients (burst) EN 61000-4-5 surge voltage EN 61000-4-6 conducted immunity	6 kV contact discharge, 8 kV air discharge 10 V/m (80 - 1000 MHz) 2 kV power line, 4 kV data line power line: 2 kV (linie/earth), 1 kV (linie/line), 1 kV data line 10 V (150 kHz - 80 kHz)
EMC emitted immunity FCC CFR47 Part 15 EN 55022	FCC CFR47 Part 15 Class A EN 55022 Class A
Approvals Safety of industrial control equipment EMV regulations for assembly in vehicles Hazardous locations Employment in vehicles Safety of information technology equipment Germanischer Lloyd	cUL 508 (E175531) pending n/a n/a n/a n/a n/a n/a n/a
Scope of delivery and accessories Scope of delivery Accessories to order separately	Device, terminal block, operating manual Rail power pupply RPS 30, RPS 80 EEC or RPS 120 EEC, 19" installation frame

Туре	SPIDER II 8TX EEC	SPIDER II 8TX/1FX EEC
Order No.	943 958-001  Entry Level Industrial Ethernet Rail-Switch, store	943 958-111  Entry Level Industrial Ethernet Rail-Switch, store
	and forward switching mode, Ethernet (10 Mbit/s) and Fast-Ethernet (100 Mbit/s)	and forward switching mode, Ethernet (10 Mbit/s) and Fast-Ethernet (100 Mbit/s)
Product description Port type and quantity	8 x 10/100BASE-TX, TP-cable, RJ45 sockets, auto-crossing, auto-negotiation, auto-polarity	8 x 10/100BASE-TX, TP-cable, RJ45 sockets, auto-crossing, auto-negotiation, auto-polarity, 1 x 100BASE-FX, MM-cable, SC sockets
<b>Network size - length of cable</b> Multimode fiber (MM) 50/125 μm	n/a	0 - 5000 m, 8 dB link budget at 1300 nm, A = 1 dB/km, 3 dB reserve, B = 800 MHz x km
Multimode fiber (MM) 62.5/125 μm  Single mode fiber (SM) 9/125 μm  Single mode fiber (LH) 9/125 μm (long haul transceiver)	n/a n/a n/a	0 - 4000 m, 11 dB link budget bei 1300 nm, A = 1 dB/km, 3 dB reserve, B = 500 MHz x km n/a n/a
Power requirements Current consumption at 24 V DC Power consumption	max. 235 mA max. 5.8 W; 19.8 Btu(IT)/h	max. 235 mA max. 6.3 W; 21.5 Btu(IT)/h
Ambient conditions Operating temperature Storage/transport temperature MTBF	-40 °C to +70 °C -40 °C to +85 °C 62.0 years MIL-HDBK 217F: Gb 25°C	-40 °C to +70 °C -40 °C to +85 °C 65.8 years MIL-HDBK 217F: Gb 25°C
Mechanical construction Dimensions (W x H x D) Weight	35 mm x 138mm x 121 mm 246 g	35 mm x 138mm x 121 mm 253 g

Туре	SPIDER II 8TX/1FX-SM EEC	SPIDER II 8TX/1FX-ST EEC
Order No.	943 958-131	943 958-121
		THE PARTY OF THE P
	Entry Level Industrial Ethernet Rail-Switch, store and forward switching mode, Ethernet (10 Mbit/s) and Fast-Ethernet (100 Mbit/s)	Entry Level Industrial Ethernet Rail-Switch, store and forward switching mode, Ethernet (10 Mbit/s) and Fast-Ethernet (100 Mbit/s)
Product description		
Port type and quantity	8 x 10/100BASE-TX, TP-cable, RJ45 sockets, auto-crossing, auto-negotiation, auto-polarity, 1 x 100BASE-FX, SM-cable, SC sockets	8 x 10/100BASE-TX, TP-cable, RJ45 sockets, auto-crossing, auto-negotiation, auto-polarity, 1 x 100BASE-FX, MM-cable, ST sockets
Network size - length of cable		
Multimode fiber (MM) 50/125 μm  Multimode fiber (MM) 62.5/125 μm	n/a n/a	0 - 5000 m, 8 dB link budget at 1300 nm, A = 1 dB/km, 3 dB reserve, B = 800 MHz x km 0 - 4000 m, 11 dB link budget bei 1300 nm, A = 1 dB/km, 3 dB reserve, B = 500 MHz x km
Single mode fiber (SM) 9/125 μm	0 - 32,5 km, 16 dB link budget at 1300 nm, A = 0,4 dB/km, 3 dB reserve, D = 3,5 ps/(nm x km)	n/a
Single mode fiber (LH) 9/125 μm (long haul transceiver)	n/a	n/a
Power requirements Current consumption at 24 V DC Power consumption	max. 275 mA max. 7 W 23.9 Btu(lT)/h	max. 275 mA max. 7 W 23.9 Btu(IT)/h
Ambient conditions Operating temperature Storage/transport temperature MTBF	-40 °C to +70 °C -40 °C to +85 °C 58.7 years MIL-HDBK 217F: Gb 25°C	-40 °C to +70 °C -40 °C to +85 °C 58.7 years MIL-HDBK 217F: Gb 25°C
Mechanical construction Dimensions (W x H x D) Weight	35 mm x 138mm x 121 mm 253 g	35 mm x 138mm x 121 mm 253 g

Туре	SPIDER II 8TX/2FX EEC	SPIDER II 8TX/2FX-SM EEC
Order No.	943 958-211	943 958-231
	Literature and the second	では、 ・ ・ ・ ・ ・ ・ ・ ・ ・ ・ ・ ・ ・ ・ ・ ・ ・ ・ ・
	Entry Level Industrial Ethernet Rail-Switch, store and forward switching mode, Ethernet (10 Mbit/s) and Fast-Ethernet (100 Mbit/s)	Entry Level Industrial Ethernet Rail-Switch, store and forward switching mode, Ethernet (10 Mbit/s) and Fast-Ethernet (100 Mbit/s)
Product description		
Port type and quantity	8 x 10/100BASE-TX, TP-cable, RJ45 sockets, auto-crossing, auto-negotiation, auto-polarity, 2 x 100BASE-FX, MM-cable, SC sockets	8 x 10/100BASE-TX, TP-cable, RJ45 sockets, auto-crossing, auto-negotiation, auto-polarity, 2 x 100BASE-FX, SM-cable, SC sockets
Network size - length of cable		
Multimode fiber (MM) 50/125 μm  Multimode fiber (MM) 62.5/125 μm	0 - 5000 m, 8 dB link budget at 1300 nm, A = 1 dB/km, 3 dB reserve, B = 800 MHz x km 0 - 4000 m, 11 dB link budget bei 1300 nm,	n/a n/a
Single mode fiber (SM) 9/125 μm	A = 1 dB/km, 3 dB reserve, B = 500 MHz x km n/a	0 - 32,5 km, 16 dB link budget at 1300 nm, A = 0,4 dB/km, 3 dB reserve, D = 3,5 ps/(nm x km)
Single mode fiber (LH) 9/125 µm (long haul transceiver)	n/a	n/a
Power requirements		
Current consumption at 24 V DC Power consumption	max. 330 mA max. 8.4 W 28.7 Btu(IT)/h	max. 330 mA max. 8.4 W 28.7 Btu(IT)/h
Ambient conditions		
Operating temperature	-40 °C to +70 °C	-40 °C to +70 °C
Storage/transport temperature MTBF	-40 °C to +85 °C 55.2 years MIL-HDBK 217F: Gb 25°C	-40 °C to +85 °C 55.7 years MIL-HDBK 217F: Gb 25°C
Mechanical construction		
Dimensions (W x H x D) Weight	35 mm x 138mm x 121 mm 260 g	35 mm x 138mm x 121 mm 260 g

Туре	SPIDER II 8TX/2FX-ST EEC	SPIDER II Giga 5T EEC
Order No.	943 958-221	943 962-002
	Entry Level Industrial Ethernet Rail-Switch, store and forward switching mode, Ethernet (10 Mbit/s) and Fast-Ethernet (100 Mbit/s)	Entry Level Industrial Ethernet Rail-Switch, store and forward switching mode, 10/100/1000 Mbit/s Ethernet (available from Jan. 2009)
Product description Port type and quantity	8 x 10/100BASE-TX, TP-cable, RJ45 sockets, auto-crossing, auto-negotiation, auto-polarity, 2 x 100BASE-FX, MM-cable, ST sockets	5 x 10/100/1000BASE-T, TP-cable, RJ45 sok- kets, auto-crossing, auto-negotiation, auto- polarity
Network size - length of cable Multimode fiber (MM) 50/125 μm	0 - 5000 m, 8 dB link budget at 1300 nm,	n/a
Multimode fiber (MM) 62.5/125 μm	A = 1 dB/km, 3 dB reserve, B = 800 MHz x km 0 - 4000 m, 11 dB link budget bei 1300 nm, A = 1 dB/km, 3 dB reserve, B = 500 MHz x km	n/a
Single mode fiber (SM) 9/125 μm Single mode fiber (LH) 9/125 μm (long haul transceiver)	n/a n/a	n/a n/a
Power requirements Current consumption at 24 V DC Power consumption	max. 330 mA max. 8.4 W 28.7 Btu(IT)/h	max. 145 mA max. 3.6 W; 12.3 Btu(IT)/h
Ambient conditions Operating temperature Storage/transport temperature MTBF	-40 °C to +70 °C -40 °C to +85 °C 55.2 years MIL-HDBK 217F: Gb 25°C	-40 °C to +70 °C -40 °C to +85 °C n/a
Mechanical construction Dimensions (W x H x D) Weight	35 mm x 138mm x 121 mm 260 g	35 mm x 138 mm x 121 mm 240 g



Туре	SPIDER II Giga 5T/2S EEC
Order No.	943 963-002
	Entry Level Industrial Ethernet Rail-Switch, store and forward switching mode, 10/100/1000 Mbit/s Ethernet (available from Jan. 2009)
Product description Port type and quantity	5 x 10/100/1000BASE-T, 2 x GE-SFP Slots, TP-cable, RJ45 sockets, auto-crossing, auto-negotiation, auto-polarity
<b>Network size - length of cable</b> Multimode fiber (MM) 50/125 μm	0 - 550 m, 0 -7,5 dB link budget at 850 nm (with M-SFP- SX/LC)
Multimode fiber (MM) 62.5/125 μm	0 - 275 m, 0 -7,5 dB link budget at 850 nm (with M-SFP- SX/LC)
Single mode fiber (SM) 9/125 μm	0 - 20 km, 0 - 11 dB link budget at 1300 nm (with M-SFP- LX/LC)
Single mode fiber (LH) 9/125 µm (long haul transceiver)	16 - 80 km, 6 - 22 dB link budget at 1550 nm (with M-SFP-LH/LC) 44 - 120 km, 15 - 32 dB link budget at 1550 nm (with M-SFP-LH+/LC)
Power requirements Current consumption at 24 V DC Power consumption	max. 260 mA max. 6.6 W 22.5 Btu(IT)/h
Ambient conditions Operating temperature Storage/transport temperature MTBF	-40 °C to +70 °C -40 °C to +85 °C n/a
Mechanical construction Dimensions (W x H x D) Weight	35 mm x 138mm x 121 mm 240 g





### Welcome to high-level management.

Managed Rail Switches with unsurpassed feature sets.





- Because of the segmentation within our managed rail switches, exactly the right switch is available for every application.
- The "OpenRail" concept offers tailor-made products for every application.
- Networks with optimum price per port ratio: 4-, 8-, 9-, 16-, 17-, 24- and 25-port switches.
- Versions with additional
   2 Gigabit Ethernet ports.
- Management functions support
   Web and SNMP-based tools.
- Selectable redundancy mechanisms: efficient, industrially compatible HIPER-Ring.

For some applications, a fast, industrially compatible, user-friendly switch has to be a lot smarter – for example, in medium-sized and large Fast-Ethernet and Gigabit-Ethernet applications or highly available networks with fast media redundancy function. Here, the managed 4-, 8-, 16- and 24-port Rail Switches from Hirschmann™ offer you high port densities. All the better when you also have a free choice of media. And the best thing is: the optimum price per port ratio. You benefit especially from the management function, for example, in a networking of management and control level in industry and

process automation. Because there is obviously no substitute here for fail safety – and a high port density is a must. Managed rail switches also provide valuable services in railway traffic and stations, e.g. the compact RS30-2402T1T1SDAE. Finally, Ethernet data networks have to cover distances of more than 120 kilometers between the individual stations with long-haul connections and redundant structures by the HIPER-Ring.



-1




Accessories
for this family you can find
on the following pages:
Transceiver Page 212
System Accessories Page 220

RS20 R

RS30

RS 30





### Hirschmann™ Competence Center

Because innovative Rail Switches also require an appropriate service program, the Hirschmann™ Competence Center also offers suitable consulting services in the network planning: Network optimization check, risk reduction consulting, network technology evaluation and network baselining consulting. Plus the following trainings: CP1d Rail Family in theory and practice, IRd overview of the Hirschmann™ Rail Family, CPUd Update Rail Family and CB1e Industrial Ethernet/basic technical principles. In addition, we provide support with certification testing, installation and configuration as well as our service hotline and later offer Advance Hardware Replacement and warranty extensions.

www.hicomcenter.com

www.hirschmann.com



### OpenRail: A made-to-measure switch.

In practice there are very many different requirements for Industrial Ethernet: From the economical, small, integrated Ethernet solution up to complex Fast-Ethernet solutions with management functions, high availability, Gigabit capability and many more functions. Here most standard switches do not offer suitable features and thus cause unnecessary costs. Therefore tailor-made solutions are required, in other words, individually designed, configured switches that comply exactly with the customer's requirements.

With OpenRail Hirschmann™ has now started to offer Rail and MICE series switches manufactured to the customer's specifications and suitable for almost any application. These can have specific parameters set quickly and easily by a web configurator and can be ordered more than 1000 different versions. All this is available at the same price and delivery conditions as series products – and with the customary high Hirschmann™ quality.



### Ordering with the OpenRail system

OpenRail – is an ordering system that can cope with any customer requirement and offers a simple, transparent ordering option. It doesn't matter which of the 1000 versions you or your customers opt for. Step by step you are asked for the parameters by means of which an order code with all

the required information is generated. After we have received your order, your individual switches are manufactured in our specific customer requirement production unit. There is no simpler and more economical solution.

0-02009294T <b>NNEW</b> 04.0.			
0-	Holel		
	RS20 Fact Ethenet up link-Ports RS30 Glyalitt-Etheniet	R922 R9 <i>8</i> 2	Fact Etiernet uplink-Ports + 4P orts PoE Glynlitt-Etiremet uplink-Ports + 4 Ports P
	R840 Bill-filmbt	none	III DIALEDIANE INNIN TALE THE P
	Disch DD manufacturibe		
	Pro 6 Efficience (position )  04 00.04.03.16.24 minuter	of 100 intege ports 16	c d dim Date)
	04 00,04,08,16,24 man0er ♦⊌5550 (000 for R\$40)	отнаш порерота: 18 17	> 2 10m Ports ) (R820, R830)
	D8	24	(R\$20, R\$90)
	03,17,25: marker of 100 i	nlupeporte (R820 25	(R%20, R690)
	Mysfife Effe met pods		
	00 00,02: minuter of 1000 into		78 (102-R34D)
		0.0	03: manber of 1000 inlips ports (8840)
	Upffride Food: 1		
	T1 1 x Tellate + Pair RU4S	06	1 x8FP-8latGE
	R12 1 x Rhiffino (eSC R14 1 x Rhiffino (eST	RTR1	2 xRiullinole 80 2 xRiullinole 8T
	SZ 1 x Single-noies (	ΨΨ	2 x Shijibino le SC
	84 1 x ShiptercoleST	ÜÜ	2 x8higlernole 8T
	L2 1 x Long Hand 80		2 x 8 FP -8 lot GE
	52 1 x Long Han H ≈ C	cc	2 x8FP Combo Port GE
	Upffrife Footb2		
	T1 1 x Tolisto FPnir RUAS	L2	1 xLong Hand 80
	R12 1 x Rightmode 80 R14 1 x Rightmode 81	92 08	1 xLong Hauf+80
	RN4 1 x Rhiffinovie ST S2 1 x Single novie SC	22	1 x8FP-8lotGE 2 x8FP-8lotFE
	84 1 x Single-noileST	cc	2 x 8 FP Countro Port GE
	Thomas a fine comm		
	Bergerahine range		
	8 O'Cupto+60°C T -40°Cupto+70°C		
	E -40° Cup to +70° Clucked	es Conformati Conting	
	Dominio mande		
	D 12/8448 V Dc (2 <i>§</i> -80 V)	enterti se docanto	
	D 12/2446 7 DC (D p - 80 7)	MINE 4 7 PO (10-001)	
	Approvats		
	A CULSOS - CUL1804 - Classi	Div2	
	H dyls08-dyl1804-dassi		
	GE Genom Lloyd (IBC 618 ICC 0444 Substantia DEC	SD-20 Substation 1121-4: Railway (along track)	
	B CULSOS - CUL1604 - Classes		
	GL: Genomi Lloyd - IBC 618	SD-2t Substation	
	IEEE1812: Suitetation-Bilsi ATEX100a (20162: Hazardo	1121-4: Railway (along frack) us Lorettou	
	A Children , collect, thresh is	IN DOMESTI	
	Rollby, march fabras for (		
	U Unconage)		
	B Bade, liagnostic, HPER-R		
	E Bilancel, a kittoral Effec. P Professional a kittoral sec	niel reducelansy urby and advanced reductancy	
	Configuration		
	H Streeter control	P	PROFILET pre-setting
	X Customerspecific	E	Bilem net/ P pre-cetting
	481-byte		
	H Hirachurann		
	X Customerspecific		
ı <b>.</b>	20 Etymo se base		
	DA.D. Software Release		

### OpenRail System Compact > Switches Software Release 4.0

Туре	RS20-0400T1T1SDAEHH04.0.
Order No.	943 434-007
	4 port Fast Ethernet-switch, managed, Software Layer 2 Enhanced, for DIN rail store-and-forward- switching, fanless design
Product description Port type and quantity	4 ports in total; 1. Uplink: 10/100BASE-TX, RJ45; 2. Uplink: 10/100BASE-TX, RJ45, 2 x standard 10/100 BASE TX, RJ45
More Interfaces Power supply/signaling contact V.24 interface USB interface	1 x plug-in terminal block, 6-pin 1 x RJ11 socket 1 x to connect auto-configuration adapter ACA21-USB
Network size - length of cable Twisted pair (TP) Multimode fiber (MM) 50/125 µm Multimode fiber (MM) 62.5/125 µm Single mode fiber (SM) 9/125 µm Single mode fiber (LH) 9/125 µm (long haul transceiver)	0 - 100 m
Network size - cascadibility Line - / star topology Ring structure (HIPER-Ring) quantity switches	any 50 (reconfiguration time < 0.3 sec.)
Power requirements Operating voltage Current consumption at 24 V DC Current consumption at 48 V DC Power output in Btu (IT) h	12/24/48 V DC (9,6-60) V and 24 V AC (18-30) V (redundant) 221 mA 111 mA 18.1
Software Management Diagnostics Configuration Security Redundancy functions Filter Industrial Profiles Realtime Flow control Presettings	Serial interface, web-interface, SNMP V1/V2, HiVision file transfer SW HTTP/TFTP LEDs, log-file, syslog, signal contact, RMON, port mirroring, topology discovery 802.1AB, disable learning Comand line interface (CLI), TELNET, BootP, DHCP, DHCP option 82, HIDiscovery, auto-configuration adapter (ACD11, ACA21-USB), Watchdog configuration Port security (IP and MAC), SNMP V3 (no encryption) HIPER-ring (ring structure), MRP (IEC-ring functionality), (Release 4.0: RSTP 802.1w, Release 4.1: RSTP 802.1D-2004), redundant network/ring coupling, dual homing, redundant 24 V power supply QoS 4 classes, priorisation (IEEE 802.1D/p), VLAN (IEEE 802.1Q), multicast (IGMP snooping/querier), multicast detection unknown multicast, broadcast limiter, fast aging EtherNet/IP and PROFINET compatibel, configuration and diagnostic via automation software tools like e.g. STEP7, or Control Logix SNTP server Flow Control 802.3x, Port Priority 802.1D/p, Priority (TOS/DIFFSERV) Standard
Ambient conditions Operating temperature Storage/transport temperature Relative humidity (non-condensing) MTBF Protective paint on PCB	0° to +60°C -40° to +70°C 10% to 95% 75.9 years (MIL-HDBK-217F)
Mechanical construction Dimensions (W x H x D) Mounting Weight Protection class	47 x 131 x 111 DIN Rail 400 g IP20
Mechanical stability IEC 60068-2-27 shock IEC 60068-2-6 vibration	15 g, 11 ms duration, 18 schocks 1 mm, 2 Hz - 13.2 Hz, 90 min.; 0.7g, 13,2 Hz - 100 Hz, 90 min.; 3.5 mm, 3 Hz - 9 Hz, 10 cycles, 1 octave/min.; 1g, 9 Hz - 150 Hz, 10 cycles, 1 octave/min.
EMC interference immunity EN 61000-4-2 electrostatic discharge (ESD) EN 61000-4-3 electromagnetic field EN 61000-4-4 fast transients (burst) EN 61000-4-5 surge voltage EN 61000-4-6 conducted immunity EMC emitted immunity	6 kV contact discharge, 8kV air discharge 10 V/m (80 - 1000 MHz) 2 kV power line, 1 kV data line power line: 2kV (line/earth), 1kV (line/line), 1kV data line 3 V (10 kHz - 150 kHz), 10 V (150 kHz - 80 MHz)
FCC CFR47 Part 15 EN 55022	FCC CFR47 Part 15 EN 55022 Class A
Approvals Safety of industrial control equipment Hazardous locations Germanischer Lloyd Substation Railway norm	cUL 508 cUL 1604 Class1 Div 2 - -

Туре	RS20-0400T1T1SDAPHH04.0.	RS20-0400T1T1SDABHH04.0.
Order No.	943 434-008	943 434-061
	4 port Fast Ethernet-switch, managed, Software Layer 2 Professional, for DIN rail store-and-for- ward-switching, fanless design	4 port Fast Ethernet-switch, managed, Software Layer 2 Basic, for DIN rail store-and-forward- switching, fanless design
Product description		4 4 4 4 4 4 4 4 4 4 4 4 4 4 4 4 4 4 4 4
Port type and quantity	4 ports in total; 1. Uplink: 10/100BASE-TX, RJ45; 2. Uplink: 10/100BASE-TX, RJ45, 2 x standard 10/100 BASE TX, RJ45	4 ports in total; 1. Uplink: 10/100BASE-TX, RJ45; 2. Uplink: 10/100BASE-TX, RJ45, 2 x standard 10/100 BASE TX, RJ45
Network size - length of cable Twisted pair (TP)	0 - 100 m	0 - 100 m
Power requirements Current consumption at 24 V DC	221 mA	221 mA
Current consumption at 48 V DC	111 mA	111 mA
Power output in Btu (IT) h	18.1	18.1
Software		
Diagnostics  Configuration	LEDs, log-file, syslog, signal contact, RMON, port mirroring, topology discovery 802.1AB, cable diagnostic (TX), disable learning Comand line interface (CLI), TELNET, BootP, DHCP, DHCP option 82, HIDiscovery, auto-configuration adapter (ACD11, ACA21-USB), Watchdog configuration; from Release 4.1: integrated DHCP server	LEDs, log-File, signal contact, RMON (statistic, history, alarms, events), port mirroring, topology discovery 802.1AB  Comand Line Interface (CLI), TELNET, BootP, DHCP, DHCP option 82, HIDiscovery, auto-configuration adapter (ACA11)
Security	Port security (IP and MAC), SNMP V3, SSH, authentication (802.1x)	SNMP V3 (no encryption)
Redundancy functions	HIPER-ring (ring structure), MRP (IEC-ring functionality), (Release 4.0: RSTP 802.1w, Release 4.1: RSTP 802.1D-2004), redundant network/ring coupling, dual homing, link aggregation, redundant 24 V power supply	HIPER-Ring (no redundancy manager), MRP (IEC-ring functionality), redundant 24 V power supply
Filter	QoS 4 classes, priorisation (IEEE 802.1D/p), VLAN (IEEE 802.1Q), multicast (IGMP snoo- ping/querier), multicast detection unknown mul- ticast, broadcast-, unicast-, multicast limiter, fast aging, GMRP IEEE 802.1D	QoS 4 classes, port priorisation(IEEE 802.1D/p) multicast IGMP snooping, fast aging
Industrial Profiles	EtherNet/IP, PROFINET, configuration and diagnostic via automation software tools like e.g. STEP7, or Control Logix	EtherNet/IP and PROFINET compatibel
Realtime	SNTP server, realtime clock with energy buffer	SNTP Client
Flow control	Flow control 802.3x, port priority 802.1D/p, priority (TOS/DIFFSERV), prio (MAC/IP), prio mapping (TOS Layer2), traffic shaping (unicast, multicast, broadcast) ingress / egress	
Ambient conditions		
MTBF	66.4 years (MIL-HDBK-217F)	75.9 years (MIL-HDBK-217F)

Туре	RS20-0400M2T1SDAEHH04.0.	RS20-0400M2T1SDAPHH04.0.
Order No.	943 434-009	943 434-010
	4 port Fast Ethernet-switch, managed, Software Layer 2 Enhanced, for DIN rail store-and-for- ward-switching, fanless design	4 port Fast Ethernet-switch, managed, Software Layer 2 Professional, for DIN rail store-and-for- ward-switching, fanless design
Product description Port type and quantity	4 ports in total; 1. Uplink: 100BASE-FX, MM-SC; 2. Uplink: 10/100BASE-TX, RJ45, 2 x standard 10/100 BASE TX, RJ45	4 ports in total; 1. Uplink: 100BASE-FX, MM-SC; 2. Uplink: 10/100BASE-TX, RJ45, 2 x standard 10/100 BASE TX, RJ45
Network size - length of cable Twisted pair (TP) Multimode fiber (MM) 50/125 μm Multimode fiber (MM) 62.5/125 μm	0 - 100 m 0 - 5000 m, 8 dB link budget at 1300 nm, A = 1 d/km, 3 dB reserve, B = 800 MHz x km 0 - 4000 m, 11 dB link budget at 1300 nm, A = 1 dB/km, 3 dB reserve, B = 500 MHz x km	0 - 100 m 0 - 5000 m, 8 dB link budget at 1300 nm, A = 1 d/km, 3 dB reserve, B = 800 MHz x km 0 - 4000 m, 11 dB link budget at 1300 nm, A = 1 dB/km, 3 dB reserve, B = 500 MHz x km
Power requirements Current consumption at 24 V DC Current consumption at 48 V DC Power output in Btu (IT) h	271 mA 136 mA 22.2	271 mA 136 mA 22.2
Software Diagnostics Configuration	LEDs, log-file, syslog, signal contact, RMON, port mirroring, topology discovery 802.1AB, disable learning Comand line interface (CLI), TELNET, BootP, DHCP, DHCP option 82, HIDiscovery, auto-configuration adapter (ACD11, ACA21-USB), Watchdog configuration	LEDs, log-file, syslog, signal contact, RMON, port mirroring, topology discovery 802.1AB, cable diagnostic (TX), disable learning Comand line interface (CLI), TELNET, BootP, DHCP, DHCP option 82, HIDiscovery, auto-configuration adapter (ACD11, ACA21-USB), Watchdog configuration; from Release 4.1: integrated DLCD extends
Security Redundancy functions	Port security (IP and MAC), SNMP V3 (no encryption) HIPER-ring (ring structure), MRP (IEC-ring functionality), (Release 4.0: RSTP 802.1w, Release 4.1: RSTP 802.1D-2004), redundant network/ring coupling, dual homing, redundant 24 V power supply	grated DHCP server Port security (IP and MAC), SNMP V3, SSH, authentication (802.1x) HIPER-ring (ring structure), MRP (IEC-ring functionality), (Release 4.0: RSTP 802.1w, Release 4.1: RSTP 802.1D-2004), redundant network/ring coupling, dual homing, link aggre- gation, redundant 24 V power supply
Filter	QoS 4 classes, priorisation (IEEE 802.1D/p), VLAN (IEEE 802.1Q), multicast (IGMP snoo- ping/querier), multicast detection unknown mul- ticast, broadcast limiter, fast aging	QoS 4 classes, priorisation (IEEE 802.1D/p), VLAN (IEEE 802.1Q), multicast (IGMP snoo- ping/querier), multicast detection unknown mul- ticast, broadcast-, unicast-, multicast limiter, fast aging, GMRP IEEE 802.1D
Industrial Profiles	EtherNet/IP and PROFINET compatibel, configuration and diagnostic via automation software tools like e.g. STEP7, or Control Logix	EtherNet/IP, PROFINET, configuration and diagnostic via automation software tools like e.g. STEP7, or Control Logix
Realtime Flow control	SNTP server Flow Control 802.3x, Port Priority 802.1D/p, Priority (TOS/DIFFSERV)	SNTP server, realtime clock with energy buffer Flow control 802.3x, port priority 802.1D/p, priority (TOS/DIFFSERV), prio (MAC/IP), prio mapping (TOS Layer2), traffic shaping (unicast, multicast, broadcast) ingress / egress
Ambient conditions MTBF	68.3 years (MIL-HDBK-217F)	60.5 years (MIL-HDBK-217F)

Туре	RS20-0400M2M2SDAEHH04.0.	RS20-0400M2M2SDAPHH04.0.
Order No.	943 434-001	943 434-002
	4 port Fast Ethernet-switch, managed, Software Layer 2 Enhanced, for DIN rail store-and-for- ward-switching, fanless design	4 port Fast Ethernet-switch, managed, Softwar Layer 2 Professional, for DIN rail store-and-for- ward-switching, fanless design
Product description		
Port type and quantity	4 ports in total; 1. Uplink: 100BASE-FX, MM-SC; 2. Uplink: 100BASE-FX, MM-SC, 2 x standard 10/100 BASE TX, RJ45	4 ports in total; 1. Uplink: 100BASE-FX, MM-SC; 2. Uplink: 100BASE-FX, MM-SC, 2 x standard 10/100 BASE TX, RJ45
Network size - length of cable		
Multimode fiber (MM) 50/125 µm	0 - 5000 m, 8 dB link budget at 1300 nm, A = 1 d/km, 3 dB reserve, B = 800 MHz x km	0 - 5000 m, 8 dB link budget at 1300 nm, A = 1 d/km, 3 dB reserve, B = 800 MHz x km
Multimode fiber (MM) 62.5/125 μm	0 - 4000 m, 11 dB link budget at 1300 nm, A = 1 dB/km, 3 dB reserve, B = 500 MHz x km	0 - 4000 m, 11 dB link budget at 1300 nm, A = 1 dB/km, 3 dB reserve, B = 500 MHz x km
Power requirements	I GD/MII, O GD IESEIVE, D - SOO WII IZ X MII	I GE/MII, O GE 16361V6, E = 300 WILLS MIII
Current consumption at 24 V DC	321 mA	321 mA
Current consumption at 48 V DC	161 mA	161 mA
Power output in Btu (IT) h	26.3	26.3
Software		
Diagnostics  Configuration	LEDs, log-file, syslog, signal contact, RMON, port mirroring, topology discovery 802.1AB, disable learning Comand line interface (CLI), TELNET, BootP, DHCP, DHCP option 82, HIDiscovery, auto-configuration adapter (ACD11, ACA21-USB), Watchdog configuration	LEDs, log-file, syslog, signal contact, RMON, port mirroring, topology discovery 802.1AB, cable diagnostic (TX), disable learning Comand line interface (CLI), TELNET, BootP, DHCP, DHCP option 82, HIDiscovery, auto-con figuration adapter (ACD11, ACA21-USB), Watchdog configuration; from Release 4.1: integrated DHCP server
Security	Port security (IP and MAC), SNMP V3 (no encryption)	Port security (IP and MAC), SNMP V3, SSH, authentication (802.1x)
Redundancy functions	HIPER-ring (ring structure), MRP (IEC-ring functionality), (Release 4.0: RSTP 802.1w, Release 4.1: RSTP 802.1D-2004), redundant network/ring coupling, dual homing, redundant	HIPER-ring (ring structure), MRP (IEC-ring functionality), (Release 4.0: RSTP 802.1w, Release 4.1: RSTP 802.1D-2004), redundant network/ring coupling, dual homing, link aggre
Filter	24 V power supply QoS 4 classes, priorisation (IEEE 802.1D/p), VLAN (IEEE 802.1Q), multicast (IGMP snoo- ping/querier), multicast detection unknown mul- ticast, broadcast limiter, fast aging	gation, redundant 24 V power supply QoS 4 classes, priorisation (IEEE 802.1D/p), VLAN (IEEE 802.1Q), multicast (IGMP snoo- ping/querier), multicast detection unknown mu ticast, broadcast-, unicast-, multicast limiter, fast aging, GMRP IEEE 802.1D
Industrial Profiles	EtherNet/IP and PROFINET compatibel, configuration and diagnostic via automation software tools like e.g. STEP7, or Control Logix	EtherNet/IP, PROFINET, configuration and diagnostic via automation software tools like e.g. STEP7, or Control Logix
Realtime	SNTP server	SNTP server, realtime clock with energy buffer
Flow control	Flow Control 802.3x, Port Priority 802.1D/p, Priority (TOS/DIFFSERV)	Flow control 802.3x, port priority 802.1D/p, priority (TOS/DIFFSERV), prio (MAC/IP), prio mapping (TOS Layer2), traffic shaping (unicast multicast, broadcast) ingress / egress
		, , ,
Ambient conditions		

Туре	RS20-0400M2M2SDABHH04.0.	RS20-0400S2S2SDAEHH04.0.
Order No.	943 434-062	943 434-013
	4 port Fast Ethernet-switch, managed, Software Layer 2 Basic, for DIN rail store-and-forward- switching, fanless design	4 port Fast Ethernet-switch, managed, Software Layer 2 Enhanced, for DIN rail store-and-for- ward-switching, fanless design
Product description Port type and quantity	4 ports in total; 1. Uplink: 100BASE-FX, MM-SC; 2. Uplink: 100BASE-FX, MM-SC, 2 x standard 10/100 BASE TX, RJ45	4 ports in total; 1. Uplink: 100BASE-FX, SM-SC; 2. Uplink: 100BASE-FX, SM-SC, 2 x standard 10/100 BASE TX, RJ45
Network size - length of cable Multimode fiber (MM) 50/125 μm  Multimode fiber (MM) 62.5/125 μm	0 - 5000 m, 8 dB link budget at 1300 nm, A = 1 d/km, 3 dB reserve, B = 800 MHz x km 0 - 4000 m, 11 dB link budget at 1300 nm, A =	
Single mode fiber (SM) 9/125 μm	1 dB/km, 3 dB reserve, B = 500 MHz x km	0 - 32,5 km, 16 dB link budget at 1300 nm, A = 0,4 dB/km, 3 dB reserve, D = 3,5 ps/(nm x km)
Power requirements Current consumption at 24 V DC Current consumption at 48 V DC Power output in Btu (IT) h	321 mA 161 mA 26.3	321 mA 161 mA 26.3
Software		
Diagnostics  Configuration	LEDs, log-File, signal contact, RMON (statistic, history, alarms, events), port mirroring, topology discovery 802.1AB  Comand Line Interface (CLI), TELNET, BootP, DHCP, DHCP option 82, HIDiscovery, auto-configuration adapter (ACA11)	LEDs, log-file, syslog, signal contact, RMON, port mirroring, topology discovery 802.1AB, disable learning Comand line interface (CLI), TELNET, BootP, DHCP, DHCP option 82, HIDiscovery, auto-configuration adapter (ACD11, ACA21-USB),
Security	SNMP V3 (no encryption)	Watchdog configuration Port security (IP and MAC), SNMP V3 (no encryption)
Redundancy functions	HIPER-Ring (no redundancy manager), MRP (IEC-ring functionality), redundant 24 V power supply	HIPER-ring (ring structure), MRP (IEC-ring functionality), (Release 4.0: RSTP 802.1w, Release 4.1: RSTP 802.1D-2004), redundant network/ring coupling, dual homing, redundant 24 V power supply
Filter	QoS 4 classes, port priorisation(IEEE 802.1D/p), multicast IGMP snooping, fast aging	QoS 4 classes, priorisation (IEEE 802.1D/p), VLAN (IEEE 802.1Q), multicast (IGMP snoo- ping/querier), multicast detection unknown mul- ticast, broadcast limiter, fast aging
Industrial Profiles	EtherNet/IP and PROFINET compatibel	EtherNet/IP and PROFINET compatibel, configuration and diagnostic via automation software
Realtime Flow control	SNTP Client	tools like e.g. STEP7, or Control Logix SNTP server Flow Control 802.3x, Port Priority 802.1D/p, Priority (TOS/DIFFSERV)
Ambient conditions MTBF	62.1 years (MIL-HDBK-217F)	36.8 years (MIL-HDBK-217F)
	. , , , ,	

Туре	RS20-0400S2S2SDAPHH04.0.	RS20-0400S2T1SDAEHH04.0.
Order No.	943 434-014	943 434-011
	4 port Fast Ethernet-switch, managed, Software Layer 2 Professional, for DIN rail store-and-forward-switching, fanless design	4 port Fast Ethernet-switch, managed, Software Layer 2 Enhanced, for DIN rail store-and-for- ward-switching, fanless design
Product description Port type and quantity	4 ports in total; 1. Uplink: 100BASE-FX, SM-SC; 2. Uplink: 100BASE-FX, SM-SC, 2 x standard 10/100 BASE TX, RJ45	4 ports in total; 1. Uplink: 100BASE-FX, SM-SC 2. Uplink: 10/100BASE-TX, RJ45, 2 x standard 10/100 BASE TX, RJ45
Network size - length of cable Twisted pair (TP) Single mode fiber (SM) 9/125 μm	0 - 32,5 km, 16 dB link budget at 1300 nm, A = 0,4 dB/km, 3 dB reserve, D = 3,5 ps/(nm x km)	0 - 100 m 0 - 32,5 km, 16 dB link budget at 1300 nm, A = 0,4 dB/km, 3 dB reserve, D = 3,5 ps/(nm x km)
Power requirements Current consumption at 24 V DC Current consumption at 48 V DC Power output in Btu (IT) h	321 mA 161 mA 26.3	271 mA 136 mA 22.2
Software Diagnostics Configuration	LEDs, log-file, syslog, signal contact, RMON, port mirroring, topology discovery 802.1AB, cable diagnostic (TX), disable learning Comand line interface (CLI), TELNET, BootP, DHCP, DHCP option 82, HIDiscovery, auto-configuration adapter (ACD11, ACA21-USB), Watchdog configuration; from Release 4.1: inte-	LEDs, log-file, syslog, signal contact, RMON, port mirroring, topology discovery 802.1AB, disable learning Comand line interface (CLI), TELNET, BootP, DHCP, DHCP option 82, HIDiscovery, auto-configuration adapter (ACD11, ACA21-USB), Watchdog configuration
Security Redundancy functions	grated DHCP server Port security (IP and MAC), SNMP V3, SSH, authentication (802.1x) HIPER-ring (ring structure), MRP (IEC-ring functionality), (Release 4.0: RSTP 802.1w, Release 4.1: RSTP 802.1D-2004), redundant	Port security (IP and MAC), SNMP V3 (no encryption) HIPER-ring (ring structure), MRP (IEC-ring functionality), (Release 4.0: RSTP 802.1w, Release 4.1: RSTP 802.1D-2004), redundant
Filter	network/ring coupling, dual homing, link aggregation, redundant 24 V power supply QoS 4 classes, priorisation (IEEE 802.1D/p), VLAN (IEEE 802.1Q), multicast (IGMP snooping/querier), multicast detection unknown multicast, broadcast-, unicast-, multicast limiter, fast aging, GMRP IEEE 802.1D	network/ring coupling, dual homing, redundant 24 V power supply QoS 4 classes, priorisation (IEEE 802.1D/p), VLAN (IEEE 802.1Q), multicast (IGMP snoo- ping/querier), multicast detection unknown mu ticast, broadcast limiter, fast aging
Industrial Profiles	EtherNet/IP, PROFINET, configuration and diagnostic via automation software tools like e.g. STEP7, or Control Logix	EtherNet/IP and PROFINET compatibel, configuration and diagnostic via automation softwar tools like e.g. STEP7, or Control Logix
Realtime Flow control	SIEP/, or Control Logix SNTP server, realtime clock with energy buffer Flow control 802.3x, port priority 802.1D/p, priority (TOS/DIFFSERV), prio (MAC/IP), prio mapping (TOS Layer2), traffic shaping (unicast, multicast, broadcast) ingress / egress	SNTP server Flow Control 802.3x, Port Priority 802.1D/p, Priority (TOS/DIFFSERV)

### OpenRail System Compact > Switches Software Release 4.0

Туре	RS20-0800T1T1SDAEHH04.0.
Order No.	943 434-021
	8 port Fast Ethernet-switch, managed, Software Layer 2 Enhanced, for DIN rail store-and-forward-switching, fanless design
Product description Port type and quantity	8 ports in total; 1. Uplink: 10/100BASE-TX, RJ45; 2. Uplink: 10/100BASE-TX, RJ45, 6 x standard 10/100 BASE TX, RJ45
More Interfaces Power supply/signaling contact V.24 interface USB interface	1 x plug-in terminal block, 6-pin 1 x RJ11 socket 1 x to connect auto-configuration adapter ACA21-USB
Network size - length of cable Twisted pair (TP) Multimode fiber (MM) 50/125 μm Multimode fiber (MM) 62.5/125 μm Single mode fiber (SM) 9/125 μm Single mode fiber (LH) 9/125 μm (long haul transceiver)	0 - 100 m
Network size - cascadibility Line - / star topology Ring structure (HIPER-Ring) quantity switches	any 50 (reconfiguration time < 0.3 sec.)
Power requirements Operating voltage Current consumption at 24 V DC Current consumption at 48 V DC Power output in Btu (IT) h	12/24/48 V DC (9,6-60) V and 24 V AC (18-30) V (redundant) 221 mA 111 mA 18.1
Software Management Diagnostics Configuration Security Redundancy functions Filter Industrial Profiles Realtime Flow control Presettings	Serial interface, web-interface, SNMP V1/V2, HiVision file transfer SW HTTP/TFTP LEDs, log-file, syslog, signal contact, RMON, port mirroring, topology discovery 802.1AB, disable learning Comand line interface (CLI), TELNET, BootP, DHCP, DHCP option 82, HIDiscovery, auto-configuration adapter (ACD11, ACA21-USB), Watchdog configuration Port security (IP and MAC), SNMP V3 (no encryption) HIPER-ring (ring structure), MRP (IEC-ring functionality), (Release 4.0: RSTP 802.1w, Release 4.1: RSTP 802.1D-2004), redundant network/ring coupling, dual homing, redundant 24 V power supply QoS 4 classes, priorisation (IEEE 802.1D/p), VLAN (IEEE 802.1Q), multicast (IGMP snooping/querier), multicast detection unknown multicast, broadcast limiter, fast aging EtherNet/IP and PROFINET compatibel, configuration and diagnostic via automation software tools like e.g. STEP7, or Control Logix SNTP server Flow Control 802.3x, Port Priority 802.1D/p, Priority (TOS/DIFFSERV) Standard
Ambient conditions Operating temperature Storage/transport temperature Relative humidity (non-condensing) MTBF Protective paint on PCB Mechanical construction	0° to +60°C -40° to +70°C 10% to 95% 63.3 years (MIL-HDBK-217F)
Dimensions (W x H x D) Mounting Weight Protection class	74 x 131 x 111 DIN Rail 410 g IP20
Mechanical stability IEC 60068-2-27 shock IEC 60068-2-6 vibration	15 g, 11 ms duration, 18 schocks 1 mm, 2 Hz - 13.2 Hz, 90 min.; 0.7g, 13,2 Hz - 100 Hz, 90 min.; 3.5 mm, 3 Hz - 9 Hz, 10 cycles, 1 octave/min.; 1g, 9 Hz - 150 Hz, 10 cycles, 1 octave/min.
EMC interference immunity EN 61000-4-2 electrostatic discharge (ESD) EN 61000-4-3 electromagnetic field EN 61000-4-4 fast transients (burst) EN 61000-4-5 surge voltage EN 61000-4-6 conducted immunity	6 kV contact discharge, 8kV air discharge 10 V/m (80 - 1000 MHz) 2 kV power line, 1 kV data line power line: 2kV (line/earth), 1kV (line/line), 1kV data line 3 V (10 kHz - 150 kHz), 10 V (150 kHz - 80 MHz)
EMC emitted immunity FCC CFR47 Part 15 EN 55022	FCC CFR47 Part 15 EN 55022 Class A
Approvals Safety of industrial control equipment Hazardous locations Germanischer Lloyd Substation Railway norm	cUL 508 cUL 1604 Class1 Div 2

Туре	RS20-0800T1T1SDAPHH04.0.	RS20-0800M2T1SDAEHH04.0.
Order No.	943 434-022	RS20-0800M2T1SDAEHH04.0.
		- 11
	8 port Fast Ethernet-switch, managed, Software Layer 2 Professional, for DIN rail store-and-for- ward-switching, fanless design	8 port Fast Ethernet-switch, managed, Softwa Layer 2 Enhanced, for DIN rail store-and-for- ward-switching, fanless design
Product description Port type and quantity	8 ports in total; 1. Uplink: 10/100BASE-TX, RJ45; 2. Uplink: 10/100BASE-TX, RJ45, 6 x standard 10/100 BASE TX, RJ45	8 ports in total; 1. Uplink: 100BASE-FX, MM-SC; 2. Uplink: 10/100BASE-TX, RJ45, 6 x standard 10/100 BASE TX, RJ45
Network size - length of cable Twisted pair (TP) Multimode fiber (MM) 50/125 µm Multimode fiber (MM) 62.5/125 µm	0 - 100 m	0 - 100 m 0 - 5000 m, 8 dB link budget at 1300 nm, A = d/km, 3 dB reserve, B = 800 MHz x km 0 - 4000 m, 11 dB link budget at 1300 nm, A = 1 dB/km, 3 dB reserve, B = 500 MHz x km
Power requirements Current consumption at 24 V DC Current consumption at 48 V DC Power output in Btu (IT) h	221 mA 111 mA 18.1	271 mA 136 mA 22.2
Software Diagnostics Configuration	LEDs, log-file, syslog, signal contact, RMON, port mirroring, topology discovery 802.1AB, cable diagnostic (TX), disable learning Comand line interface (CLI), TELNET, BootP, DHCP, DHCP option 82, HIDiscovery, auto-configuration adapter (ACD11, ACA21-USB), Watchdog configuration; from Release 4.1: inte-	LEDs, log-file, syslog, signal contact, RMON, port mirroring, topology discovery 802.1AB, diable learning Comand line interface (CLI), TELNET, BootP, DHCP, DHCP option 82, HIDiscovery, auto-cofiguration adapter (ACD11, ACA21-USB), Watchdog configuration
Security Redundancy functions	grated DHCP server Port security (IP and MAC), SNMP V3, SSH, authentication (802.1x) HIPER-ring (ring structure), MRP (IEC-ring functionality), (Release 4.0: RSTP 802.1w, Release 4.1: RSTP 802.1D-2004), redundant	Port security (IP and MAC), SNMP V3 (no encryption) HIPER-ring (ring structure), MRP (IEC-ring functionality), (Release 4.0: RSTP 802.1w, Release 4.1: RSTP 802.1D-2004), redundant
Filter	network/ring coupling, dual homing, link aggregation, redundant 24 V power supply QoS 4 classes, priorisation (IEEE 802.1D/p), VLAN (IEEE 802.1Q), multicast (IGMP snooping/querier), multicast detection unknown multicast, broadcast-, unicast-, multicast limiter,	network/ring coupling, dual homing, redundar 24 V power supply QoS 4 classes, priorisation (IEEE 802.1D/p), VLAN (IEEE 802.1Q), multicast (IGMP snooping/querier), multicast detection unknown multicast, broadcast limiter, fast aging
ndustrial Profiles	fast aging, GMRP IEEE 802.1D EtherNet/IP, PROFINET, configuration and diagnostic via automation software tools like e.g. STEP7, or Control Logix	EtherNet/IP and PROFINET compatibel, confi- guration and diagnostic via automation softwa tools like e.g. STEP7, or Control Logix
Realtime Flow control	SNTP server, realtime clock with energy buffer Flow control 802.3x, port priority 802.1D/p, priority (TOS/DIFFSERV), prio (MAC/IP), prio mapping (TOS Layer2), traffic shaping (unicast, multicast, broadcast) ingress / egress	SNTP server Flow Control 802.3x, Port Priority 802.1D/p, Priority (TOS/DIFFSERV)
	, , , , , , , , , , , , , , , , , , , ,	



Туре	RS20-0800M2M2SDAEHH04.0.	RS20-0800M2M2SDAPHH04.0.
Order No.	943 434-003	943 434-004
	8 port Fast Ethernet-switch, managed, Software Layer 2 Enhanced, for DIN rail store-and-for- ward-switching, fanless design	8 port Fast Ethernet-switch, managed, Software Layer 2 Professional, for DIN rail store-and-for- ward-switching, fanless design
Product description Port type and quantity	8 ports in total; 1. Uplink: 100BASE-FX, MM-SC; 2. Uplink: 100BASE-FX, MM-SC, 6 x standard 10/100 BASE TX, RJ45	8 ports in total; 1. Uplink: 100BASE-FX, MM-SC; 2. Uplink: 100BASE-FX, MM-SC, 6 x standard 10/100 BASE TX, RJ45
Network size - length of cable	0. 5000 0. 10 11 11 11 11 11 11 11	
Multimode fiber (MM) 50/125 μm  Multimode fiber (MM) 62.5/125 μm	0 - 5000 m, 8 dB link budget at 1300 nm, A = 1 d/km, 3 dB reserve, B = 800 MHz x km 0 - 4000 m, 11 dB link budget at 1300 nm, A = 1 dB/km, 3 dB reserve, B = 500 MHz x km	0 - 5000 m, 8 dB link budget at 1300 nm, A = 1 d/km, 3 dB reserve, B = 800 MHz x km 0 - 4000 m, 11 dB link budget at 1300 nm, A = 1 dB/km, 3 dB reserve, B = 500 MHz x km
Power requirements	1 db/km, 3 db reserve, b = 300 km iz x km	T dB/km, o dB reserve, B = 500 km 2 x km
Current consumption at 24 V DC Current consumption at 48 V DC Power output in Btu (IT) h	321 mA 161 mA 26.3	321 mA 161 mA 26.3
<b>Software</b> Diagnostics	LEDs, log-file, syslog, signal contact, RMON, port mirroring, topology discovery 802.1AB, disable learning	LEDs, log-file, syslog, signal contact, RMON, port mirroring, topology discovery 802.1AB, cable diagnostic (TX), disable learning
Configuration	Comand line interface (CLI), TELNET, BootP, DHCP, DHCP option 82, HIDiscovery, auto-configuration adapter (ACD11, ACA21-USB), Watchdog configuration	Comand line interface (CLI), TELNET, BootP, DHCP, DHCP option 82, HIDiscovery, auto-configuration adapter (ACD11, ACA21-USB), Watchdog configuration; from Release 4.1: integrated DHCP server
Security	Port security (IP and MAC), SNMP V3 (no encryption)	Port security (IP and MAC), SNMP V3, SSH, authentication (802.1x)
Redundancy functions	HIPER-ring (ring structure), MRP (IEC-ring functionality), (Release 4.0: RSTP 802.1w, Release 4.1: RSTP 802.1D-2004), redundant network/ring coupling, dual homing, redundant	HIPER-ring (ring structure), MRP (IEC-ring functionality), (Release 4.0: RSTP 802.1w, Release 4.1: RSTP 802.1D-2004), redundant network/ring coupling, dual homing, link aggre-
Filter	24 V power supply QoS 4 classes, priorisation (IEEE 802.1D/p), VLAN (IEEE 802.1Q), multicast (IGMP snoo- ping/querier), multicast detection unknown mul- ticast, broadcast limiter, fast aging	gation, redundant 24 V power supply QoS 4 classes, priorisation (IEEE 802.1D/p), VLAN (IEEE 802.1Q), multicast (IGMP snoo- ping/querier), multicast detection unknown mul- ticast, broadcast-, unicast-, multicast limiter, fast aging, GMRP IEEE 802.1D
Industrial Profiles	EtherNet/IP and PROFINET compatibel, confi- guration and diagnostic via automation software tools like e.g. STEP7, or Control Logix	EtherNet/IP, PROFINET, configuration and diagnostic via automation software tools like e.g. STEP7, or Control Logix
Realtime Flow control	SNTP server Flow Control 802.3x, Port Priority 802.1D/p, Priority (TOS/DIFFSERV)	SNTP server, realtime clock with energy buffer Flow control 802.3x, port priority 802.1D/p, priority (TOS/DIFFSERV), prio (MAC/IP), prio mapping (TOS Layer2), traffic shaping (unicast, multicast, broadcast) ingress / egress
Ambient conditions MTBF	53.4 years (MIL-HDBK-217F)	48.6 years (MIL-HDBK-217F)
		, , ,

Туре	RS20-0800M2M2SDABHH04.0.	RS20-0800S2S2SDAEHH04.0.
Order No.	RS20-0800M2M2SDABHH04.0.	943 434-019
	8 port Fast Ethernet-switch, managed, Software Layer 2 Basic, for DIN rail store-and-forward-switching, fanless design	8 port Fast Ethernet-switch, managed, Softwar Layer 2 Enhanced, for DIN rail store-and-for- ward-switching, fanless design
Product description Port type and quantity	8 ports in total; 1. Uplink: 100BASE-FX, MM-SC; 2. Uplink: 100BASE-FX, MM-SC, 6 x standard 10/100 BASE TX, RJ45	8 ports in total; 1. Uplink: 100BASE-FX, SM-SC 2. Uplink: 100BASE-FX, SM-SC, 6 x standard 10/100 BASE TX, RJ45
Network size - length of cable Multimode fiber (MM) 50/125 μm Multimode fiber (MM) 62.5/125 μm	0 - 5000 m, 8 dB link budget at 1300 nm, A = 1 d/km, 3 dB reserve, B = 800 MHz x km 0 - 4000 m, 11 dB link budget at 1300 nm, A =	
Single mode fiber (SM) 9/125 μm	1 dB/km, 3 dB reserve, B = 500 MHz x km	0 - 32,5 km, 16 dB link budget at 1300 nm, A = 0,4 dB/km, 3 dB reserve, D = 3,5 ps/(nm x km)
Power requirements Current consumption at 24 V DC Current consumption at 48 V DC Power output in Btu (IT) h	321 mA 161 mA 26.3	321 mA 161 mA 26.3
Software		
Diagnostics  Configuration	LEDs, log-File, signal contact, RMON (statistic, history, alarms, events), port mirroring, topology discovery 802.1AB  Comand Line Interface (CLI), TELNET, BootP, DHCP, DHCP option 82, HIDiscovery, auto-configuration adapter (ACA11)	LEDs, log-file, syslog, signal contact, RMON, port mirroring, topology discovery 802.1AB, disable learning Comand line interface (CLI), TELNET, BootP, DHCP, DHCP option 82, HIDiscovery, auto-configuration adapter (ACD11, ACA21-USB),
Security	SNMP V3 (no encryption)	Watchdog configuration Port security (IP and MAC), SNMP V3 (no
Redundancy functions	HIPER-Ring (no redundancy manager), MRP (IEC-ring functionality), redundant 24 V power supply	encryption) HIPER-ring (ring structure), MRP (IEC-ring functionality), (Release 4.0: RSTP 802.1w, Release 4.1: RSTP 802.1D-2004), redundant network/ring coupling, dual homing, redundant
Filter	QoS 4 classes, port priorisation(IEEE 802.1D/p), multicast IGMP snooping, fast aging	24 V power supply QoS 4 classes, priorisation (IEEE 802.1D/p), VLAN (IEEE 802.1Q), multicast (IGMP snoo- ping/querier), multicast detection unknown mu ticast, broadcast limiter, fast aging
Industrial Profiles	EtherNet/IP and PROFINET compatibel	EtherNet/IP and PROFINET compatibel, configuration and diagnostic via automation software
Realtime Flow control	SNTP Client	tools like e.g. STEP7, or Control Logix SNTP server Flow Control 802.3x, Port Priority 802.1D/p, Priority (TOS/DIFFSERV)
Ambient conditions	53.4 years (MIL-HDBK-217F)	33.5 years (MIL-HDBK-217F)

8 port Fast Ethernet-switch, managed, Software Layer 2 Professional, for DIN rail store-and-forward-switching, fanless design  Port type and quantity  8 ports in total: 1. Uplink: 100BASE-FX, SM-SC; 2. Uplink: 100BASE-FX, MM-ST; 6 x standard 10/100 BASE TX, RJ-45  Network size - length of cable  Multimode fiber (MM) 50/125 µm  Multimode fiber (MM) 50/125 µm  Multimode fiber (MM) 62.5/125 µm  O - 32.5 km, 16 dB link budget at 1300 nm, A = 0.400 nm, 11 dB ink budget at 1300 nm, A = 0.400 nm, 10 dB ink budget at 1300 nm, A = 0.400 nm, 10 dB ink budget at 1300 nm, A = 0.400 nm, 10 dB ink budget at 1300 nm, A = 0.400 nm, 10 dB ink budget at 1300 nm, A = 0.400 nm, 10 dB ink budget at 1300 nm, A = 0.400 nm, 10 dB ink budget at 1300 nm, A = 0.400 nm, 10 dB ink budget at 1300 nm, A = 0.400 nm, 10 dB ink budget at 1300 nm, A = 0.400 nm, 10 dB ink budget at 1300 nm, A = 0.400 nm, 10 dB ink budget at 1300 nm, A = 0.400 nm, 10 dB ink budget at 1300 nm, A = 0.400 nm, 10 dB ink budget at 1300 nm, A = 0.400 nm, 10 dB ink budget at 1300	Туре	RS20-0800S2S2SDAPHH04.0.	RS20-0800M4M4SDAEHH04.0.
Layer 2 Professional, for DIN rail store-and-forward-switching, fanless design  Product description  Port type and quantity  8 ports in total; 1. Uplink: 100BASE-FX, SM-SC; 2. Uplink: 100BASE-FX, SM-SC; 2. Uplink: 100BASE-FX, SM-SC; 2. Uplink: 100BASE-FX, SM-SC; 3. Standard 10/100 BASE TX, RJ45  Network size - length of cable  Multimode fiber (MM) 62.5/125 µm  Multimode fiber (MM) 9/125 µm  O - 32.5 km, 16 dB link budget at 1300 nm, A = 0.4 dB/km, 3 dB reserve, B = 800 MHz x km  O - 4000 m, 11 dB link budget at 1300 nm, A = 1 dB/km, 3 dB reserve, B = 500 MHz x km  O - 4000 m, 11 dB link budget at 1300 nm, A = 1 dB/km, 3 dB reserve, B = 500 MHz x km  O - 4000 m, 11 dB link budget at 1300 nm, A = 1 dB/km, 3 dB reserve, B = 500 MHz x km  O - 4000 m, 11 dB link budget at 1300 nm, A = 1 dB/km, 3 dB reserve, B = 500 MHz x km  O - 4000 m, 11 dB link budget at 1300 nm, A = 1 dB/km, 3 dB reserve, B = 500 MHz x km  O - 4000 m, 11 dB link budget at 1300 nm, A = 1 dB/km, 3 dB reserve, B = 500 MHz x km  O - 4000 m, 11 dB link budget at 1300 nm, A = 1 dB/km, 3 dB reserve, B = 500 MHz x km  O - 4000 m, 11 dB link budget at 1300 nm, A = 1 dB/km, 3 dB reserve, B = 500 MHz x km  I dB/km, 3 dB reserve, B = 500 MHz x km  O - 4000 m, 11 dB link budget at 1300 nm, A = 1 dB/km, 3 dB reserve, B = 500 MHz x km  I dB/km, 3 dB reserve, B = 500 MHz x km  O - 4000 m, 11 dB link budget at 1300 nm, A = 1 dB/km, 3 dB reserve, B = 500 MHz x km  I dB/km, 3 dB reserve, B = 500 MHz x km  I dB/km, 3 dB reserve, B = 500 MHz x km  I dB/km, 3 dB reserve, B = 500 MHz x km  I dB/km, 3 dB reserve, B = 500 MHz x km  I dB/km, 3 dB reserve, B = 500 MHz x km  I dB/km, 3 dB reserve, B = 500 MHz x km  I dB/km, 3 dB reserve, B = 500 MHz x km  I dB/km, 3 dB reserve, B = 500 MHz x km  I dB/km, 3 dB reserve, B = 500 MHz x km  I dB/km, 3 dB reserve, B = 500 MHz x km  I dB/km, 3 dB reserve, B = 500 MHz x km  I dB/km, 3 dB reserve, B = 500 MHz x km  I dB/km, 3 dB reserve, B = 500 MHz x km  I dB/km, 3 dB reserve, B = 500 MHz x km  I dB/km, 3 dB reserve, B = 500 MHz x	Order No.	943 434-020	943 434-017
Layer 2 Professional, for DIN rail store-and-forward-switching, fanless design  Product description  Port type and quantity  8 ports in total; 1. Uplink: 100BASE-FX, SM-SC; 2. Uplink: 100BASE-FX, SM-SC; 2. Uplink: 100BASE-FX, SM-SC; 2. Uplink: 100BASE-FX, SM-SC; 3. Standard 10/100 BASE TX, RJ45  Network size - length of cable  Multimode fiber (MM) 62.5/125 µm  Multimode fiber (MM) 9/125 µm  O - 32.5 km, 16 dB link budget at 1300 nm, A = 0.4 dB/km, 3 dB reserve, B = 800 MHz x km  O - 4000 m, 11 dB link budget at 1300 nm, A = 1 dB/km, 3 dB reserve, B = 500 MHz x km  O - 4000 m, 11 dB link budget at 1300 nm, A = 1 dB/km, 3 dB reserve, B = 500 MHz x km  O - 4000 m, 11 dB link budget at 1300 nm, A = 1 dB/km, 3 dB reserve, B = 500 MHz x km  O - 4000 m, 11 dB link budget at 1300 nm, A = 1 dB/km, 3 dB reserve, B = 500 MHz x km  O - 4000 m, 11 dB link budget at 1300 nm, A = 1 dB/km, 3 dB reserve, B = 500 MHz x km  O - 4000 m, 11 dB link budget at 1300 nm, A = 1 dB/km, 3 dB reserve, B = 500 MHz x km  O - 4000 m, 11 dB link budget at 1300 nm, A = 1 dB/km, 3 dB reserve, B = 500 MHz x km  O - 4000 m, 11 dB link budget at 1300 nm, A = 1 dB/km, 3 dB reserve, B = 500 MHz x km  I dB/km, 3 dB reserve, B = 500 MHz x km  O - 4000 m, 11 dB link budget at 1300 nm, A = 1 dB/km, 3 dB reserve, B = 500 MHz x km  I dB/km, 3 dB reserve, B = 500 MHz x km  O - 4000 m, 11 dB link budget at 1300 nm, A = 1 dB/km, 3 dB reserve, B = 500 MHz x km  I dB/km, 3 dB reserve, B = 500 MHz x km  I dB/km, 3 dB reserve, B = 500 MHz x km  I dB/km, 3 dB reserve, B = 500 MHz x km  I dB/km, 3 dB reserve, B = 500 MHz x km  I dB/km, 3 dB reserve, B = 500 MHz x km  I dB/km, 3 dB reserve, B = 500 MHz x km  I dB/km, 3 dB reserve, B = 500 MHz x km  I dB/km, 3 dB reserve, B = 500 MHz x km  I dB/km, 3 dB reserve, B = 500 MHz x km  I dB/km, 3 dB reserve, B = 500 MHz x km  I dB/km, 3 dB reserve, B = 500 MHz x km  I dB/km, 3 dB reserve, B = 500 MHz x km  I dB/km, 3 dB reserve, B = 500 MHz x km  I dB/km, 3 dB reserve, B = 500 MHz x km  I dB/km, 3 dB reserve, B = 500 MHz x			3 11
Rottype and quantity  8 ports in total: 1. Uplink: 100BASE-FX, SM-SC, 6 x standard 10/100 BASE TX, RJ45  Rottype and quantity  8 ports in total: 1. Uplink: 100BASE-FX, SM-SC, 6 x standard 10/100 BASE TX, RJ45  Rottype and quantity  8 ports in total: 1. Uplink: 100BASE-FX, SM-SC, 6 x standard 10/100 BASE TX, RJ45  Rottype and quantity  8 ports in total: 1. Uplink: 100BASE-FX, SM-SC, 6 x standard 10/100 BASE TX, RJ45  Rottype and quantity  8 ports in total: 1. Uplink: 100BASE-FX, SM-SC, 6 x standard 10/100 BASE TX, RJ45  Rottype and quantity  9 consider the property of		Layer 2 Professional, for DIN rail store-and-for-	
Multimode fiber (MM) 50/125 µm  Multimode fiber (MM) 62.5/125 µm  Single mode fiber (SM) 9/125 µm  0 - 32.5 km, 16 dB link budget at 1300 nm, A = 0, 4 dB/km, 3 dB reserve, D = 3.5 ps/(nm x km)  Power requirements  Current consumption at 24 V DC  321 mA  321 mA  321 mA  321 mA  321 mA  321 mB  161 mA  26.3  Software  Diagnostics  LEDs, log-file, syslog, signal contact, RMON, port mirroring, topology discovery 802.1AB, cable clagnostic (TN), disable learning  Comfiguration  Configuration  Configuration  Configuration adapter (ACD11, ACA21-USB), Watchdog configuration; from Release 4.1: integrated DHCP server  Port security (IP and MAC), SNMP V3, SSH, authentication (802.1x), HIPER-ring (ring structure), MRP (IEC-ring functionality), (Release 4.1: RSTP 802.1 w, Release 4.1: RSTP 802.1 hease 4.1: RSTP 802.1	Product description Port type and quantity	2. Uplink: 100BASE-FX, SM-SC, 6 x standard	
O,4 dB/km, 3 dB reserve, D = 3,5 ps/(nm x km)  Power requirements  Current consumption at 24 V DC  Current consumption at 48 V DC  Software  Diagnostics  LEDs, log-file, syslog, signal contact, RMON, port mirroring, topology discovery 802.1AB, cable diagnostic (TX), disable learning  Comand line interface (CL), TELNET, Boot, DHCP, DHCP, DHCP option 82, HIDiscovery, auto-configuration  Comand line interface (CL), TELNET, Boot, DHCP, DHCP, DHCP option 82, HIDiscovery, auto-configuration from Release 4.1: integrated DHCP server  Port security (IP and MAC), SNMP V3, SSH, authentication (802.1x)  HIPER-ring (ring structure), MRP (IEC-ring functionality), (Release 4.1: RSTP 802.1D-2004), redundant network/ring coupling, dual horning, link aggregation, redundant 24 V power supply  QoS 4 classes, priorisation (IEEE 802.1D/p), VLAN (IEEE 802.1D), multicast detection unknown multicast, broadcast; unicast, multicast limiter, fast aging, GMRP IEEE 802.1D  Industrial Profiles  Realtime  SITEP, or Control Logix  SNTP server, realtime clock with energy buffer Flow control 802.3x, port priority 802.1D/p, priority (TOS/DIFFSERV), prior (MAC/IP), priority (TOS/DIFFSERV) prior (MAC/IP), pri	Network size - length of cable Multimode fiber (MM) 50/125 µm  Multimode fiber (MM) 62.5/125 µm  Single mode fiber (SM) 9/125 µm	0 - 32 5 km 16 dB link budget at 1300 nm 4 -	d/km, 3 dB reserve, B = 800 MHz x km 0 - 4000 m, 11 dB link budget at 1300 nm, A =
Current consumption at 24 V DC Current consumption at 48 V DC Current consumption at 48 V DC Power output in Btu (IT) h  26.3  Software Diagnostics  LEDs, log-file, syslog, signal contact, RMON, port mirroring, topology discovery 802.1AB, cable diagnostic (TX), disable learning Comfiguration Comand line interface (CLI), TELNET, BootP, DHCP, DHCP option 82, HIDiscovery, auto-configuration adapter (ACD11, ACA21-USB), Watchdog configuration; from Release 4.1: integrated DHCP server Port security (IP and MAC), SNMP V3, SSH, authentication (802.1x) HIPER-ring (ring structure), MRP (IEC-ring functionality), (Release 4.1: RSTP 802.1bv, Release 4.1: RSTP 802.1bv, Release 4.1: RSTP 802.1bv, Control Release 4.1: RSTP 802.1bv, Unuticast (IGMP snooping/querier), multicast detection unknown multicast, broadcast-, unicast-, multicast limiter, fast aging, GMRP IEEE 802.1D  Industrial Profiles Realtime Industrial Profiles Realtime SITEP7, or Control Logix SNTP server, realtime clock with energy buffer Flow control 802.3x, port priority 802.1D/p, priority (TOS/DIFFSERN), priority (TOS/DIFFSERN), priority (TOS/DIFFSERN)) priority (TOS/DIFFSERN) priority (TOS/DIFFSERN))  321 mA 161 mA 26.3  322 mA 161 mA 26.3  421 mA 161 mA 26.3  422 mA 161 mA 26.3  422 mA 161 mA 26.3  424 mA 161 mA 26.3  425 mA 161 mA 26.3  426 max	. , , ,		
LEDs, log-file, syslog, signal contact, RMON, port mirroring, topology discovery 802.1AB, cable diagnostic (TX), disable learning Comand line interface (CLI), TELNET, BootP, DHCP, DHCP, DHCP option 82, HIDiscovery, auto-configuration adapter (ACD11, ACA21-USB), Watchdog configuration; from Release 4.1: integrated DHCP server Port security (IP and MAC), SNMP V3, SSH, authentication (802.1x) Redundancy functions  HIPER-ring (ring structure), MRP (IEC-ring functionality), (Release 4.0: RSTP 802.1w, Release 4.1: RSTP 802.1D-2004), redundant network-fring coupling, dual homing, link aggregation, redundant 24 V power supply QoS 4 classes, priorisation (IEEE 802.1D/p), VLAN (IEEE 802.1D), multicast (IGMP snooping/querier), multicast detection unknown multicast, broadcast-, unicast-r, multicast limiter, fast aging, GMRP IEEE 802.1D, multicast (IGMP snooping/querier), multicast detection unknown multicast, broadcast-, unicast-r, multicast limiter, fast aging, GMRP IEEE 802.1D, priority (TOS/DIFFSERV), prio (MAC/IP), prio mapping (TOS Layer2), traffic shaping (unicast, multicast, broadcast) ingress / egress  LEDs, log-file, syslog, signal contact, RMON, port mirroring, topology discovery 802.1AB, disable learning Comand line interface (CLI), TELNET, BootP, DHCP,	Power requirements Current consumption at 24 V DC Current consumption at 48 V DC Power output in Btu (IT) h	161 mA	161 mA
port mirroring, topology discovery 802.1AB, cable diagnostic (TX), disable learning Comand line interface (CLI), TELNET, BootP, DHCP, DHCP, DHCP option 82, HIDiscovery, auto-configuration adapter (ACD11, ACA21-USB), Watchdog configuration; from Release 4.1: integrated DHCP server Port security (IP and MAC), SNMP V3, SSH, authentication (802.1x) Redundancy functions HIPER-ring (ring structure), MRP (IEC-ring functionality), (Release 4.1: RSTP 802.1v, Release 4.1: RSTP 802.1bv, redundant network/ring coupling, dual homing, link aggregation, redundant 24 V power supply CoS 4 classes, priorisation (IEEE 802.1D/p), VLAN (IEEE 802.1Q), multicast (IGMP snooping/querier), multicast detection unknown multicast, stroadcast, unicast-, multicast limiter, fast aging, GMRP IEEE 802.1D Realtime Industrial Profiles Realtime Single Graph (ToS Layer2), traffic shaping (unicast, multicast, broadcast) ingress / egress  Ambient conditions	Software		
Port security (IP and MAC), SNMP V3, SSH, authentication (802.1x)  HIPER-ring (ring structure), MRP (IEC-ring functionality), (Release 4.0: RSTP 802.1w, Release 4.1: RSTP 802.1D-2004), redundant network/ring coupling, dual homing, link aggregation, redundant 24 V power supply QoS 4 classes, priorisation (IEEE 802.1D/p), VLAN (IEEE 802.1Q), multicast (IGMP snooping/querier), multicast detection unknown multicast, broadcast-, unicast-, multicast limiter, fast aging, GMRP IEEE 802.1D  Industrial Profiles  Realtime  Realtime  Flow control  Port security (IP and MAC), SNMP V3 (no encryption) HIPER-ring (ring structure), MRP (IEC-ring functionality), (Release 4.0: RSTP 802.1w, Release 4.1: RSTP 802.1D-2004), redundant network/ring coupling, dual homing, ink aggregation, redundant (IEEE 802.1D/p), VLAN (IEEE 802.1D/p), VLAN (IEEE 802.1D/p), VLAN (IEEE 802.1D/p), VLAN (IEEE 802.1D), multicast detection unknown multicast, broadcast-, unicast-, multicast limiter, fast aging functionality), (Release 4.0: RSTP 802.1w, Release 4.1: RSTP 802.1D-2004), redundant network/ring coupling, dual homing, redundant 24 V power supply QoS 4 classes, priorisation (IEEE 802.1D/p), VLAN (IEEE 802.	Diagnostics  Configuration	port mirroring, topology discovery 802.1AB, cable diagnostic (TX), disable learning Comand line interface (CLI), TELNET, BootP, DHCP, DHCP option 82, HIDiscovery, auto-configuration adapter (ACD11, ACA21-USB), Watchdog configuration; from Release 4.1: inte-	port mirroring, topology discovery 802.1AB, disable learning Comand line interface (CLI), TELNET, BootP, DHCP, DHCP option 82, HIDiscovery, auto-configuration adapter (ACD11, ACA21-USB),
functionality), (Release 4.0: RSTP 802.1w, Release 4.1: RSTP 802.1D-2004), redundant network/ring coupling, dual homing, link aggregation, redundant 24 V power supply QoS 4 classes, priorisation (IEEE 802.1D/p), VLAN (IEEE 802.1Q), multicast (IGMP snooping/querier), multicast detection unknown multicast, broadcast-, unicast-, multicast limiter, fast aging, GMRP IEEE 802.1D  Industrial Profiles  Industrial Profiles  EtherNet/IP, PROFINET, configuration and diagnostic via automation software tools like e.g. STEP7, or Control Logix SNTP server, realtime clock with energy buffer Flow control  Flow control  Ambient conditions  Functionality), (Release 4.0: RSTP 802.1b, Release 4.1: RSTP 802.1D-2004), redundant network/ring coupling, dual homing, link aggregation, redundant network/ring coupling, dual homing, late value network/ring coupling, dual homing late value network/ring cou	Security	Port security (IP and MAC), SNMP V3, SSH,	
Filter  QoS 4 classes, priorisation (IEEE 802.1D/p), VLAN (IEEE 802.1Q), multicast (IGMP snoo- ping/querier), multicast detection unknown mul- ticast, broadcast-, unicast-, multicast limiter, fast aging, GMRP IEEE 802.1D  Industrial Profiles  Industrial Profiles  Industrial Profiles  Industrial Profiles  Realtime  Realtime  Realtime  Realtime  Flow control  Flow control  Flow control  Ambient conditions  PoS 4 classes, priorisation (IEEE 802.1D/p), VLAN (IEE	Redundancy functions	HIPER-ring (ring structure), MRP (IEC-ring functionality), (Release 4.0: RSTP 802.1w, Release 4.1: RSTP 802.1D-2004), redundant network/ring coupling, dual homing, link aggre-	HIPER-ring (ring structure), MRP (IEC-ring functionality), (Release 4.0: RSTP 802.1w, Release 4.1: RSTP 802.1D-2004), redundant network/ring coupling, dual homing, redundant
Industrial Profiles  EtherNet/IP, PROFINET, configuration and diagnostic via automation software tools like e.g. STEP7, or Control Logix  Realtime  Realtime Flow control Flow	Filter	QoS 4 classes, priorisation (IEEE 802.1D/p), VLAN (IEEE 802.1Q), multicast (IGMP snoo- ping/querier), multicast detection unknown mul- ticast, broadcast-, unicast-, multicast limiter,	QoS 4 classes, priorisation (IEEE 802.1D/p), VLAN (IEEE 802.1Q), multicast (IGMP snoo- ping/querier), multicast detection unknown mul-
Flow control Flow control 802.3x, port priority 802.1D/p, priority (TOS/DIFFSERV), prio (MAC/IP), prio mapping (TOS Layer2), traffic shaping (unicast, multicast, broadcast) ingress / egress  Ambient conditions	Industrial Profiles	EtherNet/IP, PROFINET, configuration and diagnostic via automation software tools like e.g.	guration and diagnostic via automation software
	Realtime Flow control	SNTP server, realtime clock with energy buffer Flow control 802.3x, port priority 802.1D/p, priority (TOS/DIFFSERV), prio (MAC/IP), prio mapping (TOS Layer2), traffic shaping (unicast,	SNTP server Flow Control 802.3x, Port Priority 802.1D/p,
	Ambient conditions MTBF	31.6 years (MIL-HDBK-217F)	53.4 years (MIL-HDBK-217F)

Туре	RS20-0800M4M4SDAPHH04.0.	RS20-0800T1T1SDABHH04.0.
Order No.	943 434-018	943 434-063
	3 11	
	8 port Fast Ethernet-switch, managed, Software Layer 2 Professional, for DIN rail store-and-for- ward-switching, fanless design	port Fast Ethernet-switch, managed, Softward- Layer 2 Basic, for DIN rail store-and-forward- switching, fanless design
Product description Port type and quantity	8 ports in total; 1. Uplink: 100BASE-FX, MM-ST; 2. Uplink: 100BASE-FX, MM-ST, 6 x standard 10/100 BASE TX, RJ45	8 ports in total; 1. Uplink: 10/100BASE-TX, RJ45; 2. Uplink: 10/100BASE-TX, RJ45, 6 x standard 10/100 BASE TX, RJ45
Network size - length of cable		0. 100
Twisted pair (TP) Multimode fiber (MM) 50/125 µm	0 - 5000 m, 8 dB link budget at 1300 nm, A = 1	0 - 100 m
Multimode fiber (MM) 62.5/125 μm	d/km, 3 dB reserve, B = 800 MHz x km 0 - 4000 m, 11 dB link budget at 1300 nm, A = 1 dB/km, 3 dB reserve, B = 500 MHz x km	
Power requirements	004 4	004 4
Current consumption at 24 V DC Current consumption at 48 V DC	321 mA 161 mA	221 mA 111 mA
Power output in Btu (IT) h	26.3	18.1
Software		
Diagnostics  Configuration	LEDs, log-file, syslog, signal contact, RMON, port mirroring, topology discovery 802.1AB, cable diagnostic (TX), disable learning Comand line interface (CLI), TELNET, BootP, DHCP, DHCP option 82, HIDiscovery, auto-configuration adapter (ACD11, ACA21-USB), Watchdog configuration; from Release 4.1: interested by CDR.	LEDs, log-File, signal contact, RMON (statistic, history, alarms, events), port mirroring, topology discovery 802.1AB Comand Line Interface (CLI), TELNET, BootP, DHCP, DHCP option 82, HIDiscovery, auto-configuration adapter (ACA11)
Security	grated DHCP server Port security (IP and MAC), SNMP V3, SSH, authentication (802.1x)	SNMP V3 (no encryption)
Redundancy functions	HIPER-ring (ring structure), MRP (IEC-ring functionality), (Release 4.0: RSTP 802.1w, Release 4.1: RSTP 802.1D-2004), redundant	HIPER-Ring (no redundancy manager), MRP (IEC-ring functionality), redundant 24 V power supply
Filter	network/ring coupling, dual homing, link aggregation, redundant 24 V power supply QoS 4 classes, priorisation (IEEE 802.1D/p), VLAN (IEEE 802.1Q), multicast (IGMP snooping/guerier), multicast detection unknown mul-	QoS 4 classes, port priorisation(IEEE 802.1D/p) multicast IGMP snooping, fast aging
Industrial Profiles	ticast, broadcast-, unicast-, multicast limiter, fast aging, GMRP IEEE 802.1D EtherNet/IP, PROFINET, configuration and diagnostic via automation software tools like e.g. STEP7, or Control Logix	EtherNet/IP and PROFINET compatibel
Realtime Flow control	STEP1, or Control Logix SNTP server, realtime clock with energy buffer Flow control 802.3x, port priority 802.1D/p, priority (TOS/DIFFSERV), prio (MAC/IP), prio mapping (TOS Layer2), traffic shaping (unicast, multicast, broadcast) ingress / egress	SNTP Client
Ambient conditions		



### OpenRail System Compact > Switches Software Release 4.0

Туре	RS20-0900MMM2SDAEHH04.0.
Order No.	RS20-0900MMM2SDAEHH04.0.
	9 port Fast Ethernet-switch, managed, Software Layer 2 Enhanced, for DIN rail store-and-forward-switching, fanless design
Product description Port type and quantity	9 ports in total; 1. Uplink: 2 x 100BASE-FX, MM-SC; 2. Uplink: 100BASE-FX, MM-SC, 6 x standard 10/100 BASE TX, RJ45
More Interfaces Power supply/signaling contact V.24 interface USB interface	1 x plug-in terminal block, 6-pin 1 x RJ11 socket 1 x to connect auto-configuration adapter ACA21-USB
Network size - length of cable Twisted pair (TP) Multimode fiber (MM) 50/125 μm Multimode fiber (MM) 62.5/125 μm Single mode fiber (SM) 9/125 μm Single mode fiber (LH) 9/125 μm (long haul transceiver)	0 - 5000 m, 8 dB link budget at 1300 nm, A = 1 d/km, 3 dB reserve, B = 800 MHz x km 0 - 4000 m, 11 dB link budget at 1300 nm, A = 1 dB/km, 3 dB reserve, B = 500 MHz x km
Network size - cascadibility  Line - / star topology  Ping structure (HIDER Ring) quantity switches	any
Ring structure (HIPER-Ring) quantity switches  Power requirements	50 (reconfiguration time < 0.3 sec.)
Operating voltage Current consumption at 24 V DC Current consumption at 48 V DC Power output in Btu (IT) h	12/24/48 V DC (9,6-60) V and 24 V AC (18-30) V (redundant) 496 mA 75 mA 40.6
Software Management Diagnostics Configuration	Serial interface, web-interface, SNMP V1/V2, HiVision file transfer SW HTTP/TFTP LEDs, log-file, syslog, signal contact, RMON, port mirroring, topology discovery 802.1AB, disable learning Comand line interface (CLI), TELNET, BootP, DHCP, DHCP option 82, HIDiscovery, auto-configuration
Security Redundancy functions Filter Industrial Profiles	adapter (ACD11, ACA21-USB), Watchdog configuration Port security (IP and MAC), SNMP V3 (no encryption) HIPER-ring (ring structure), MRP (IEC-ring functionality), (Release 4.0: RSTP 802.1w, Release 4.1: RSTP 802.1D-2004), redundant network/ring coupling, dual homing, redundant 24 V power supply QoS 4 classes, priorisation (IEEE 802.1D/p), VLAN (IEEE 802.1Q), multicast (IGMP snooping/querier), multicast detection unknown multicast, broadcast limiter, fast aging EtherNet/IP and PROFINET compatibel, configuration and diagnostic via automation software tools like e.g. STEP7, or Control Logix
Realtime Flow control Presettings	SNTP server Flow Control 802.3x, Port Priority 802.1D/p, Priority (TOS/DIFFSERV) Standard
Ambient conditions Operating temperature Storage/transport temperature Relative humidity (non-condensing) MTBF Protective paint on PCB	0° to +60°C -40° to +70°C 10% to 95% 42.7 years (MIL-HDBK-217F)
Mechanical construction Dimensions (W x H x D) Mounting Weight Protection class	74 x 131 x 111 DIN Rail 440 g IP20
Mechanical stability IEC 60068-2-27 shock IEC 60068-2-6 vibration	15 g, 11 ms duration, 18 schocks 1 mm, 2 Hz - 13.2 Hz, 90 min.; 0.7g, 13,2 Hz - 100 Hz, 90 min.; 3.5 mm, 3 Hz - 9 Hz, 10 cycles, 1 octave/min.; 1g, 9 Hz - 150 Hz, 10 cycles, 1 octave/min.
EMC interference immunity EN 61000-4-2 electrostatic discharge (ESD) EN 61000-4-3 electromagnetic field EN 61000-4-4 fast transients (burst) EN 61000-4-5 surge voltage EN 61000-4-6 conducted immunity	6 kV contact discharge, 8kV air discharge 10 V/m (80 - 1000 MHz) 2 kV power line, 1 kV data line power line: 2kV (line/earth), 1kV (line/line), 1kV data line 3 V (10 kHz - 150 kHz), 10 V (150 kHz - 80 MHz)
EMC emitted immunity FCC CFR47 Part 15 EN 55022	FCC CFR47 Part 15 EN 55022 Class A
Approvals Safety of industrial control equipment Hazardous locations Germanischer Lloyd Substation Railway norm	cUL 508 cUL 1604 Class1 Div 2
ay morni	

Туре	RS20-0900VVM2SDAEHH04.0.
Order No.	RS20-0900VVM2SDAEHH04.0.
	9 port Fast Ethernet-switch, managed, Software Layer 2 Enhanced, for DIN rail store-and-for- ward-switching, fanless design
Product description	
Port type and quantity	9 ports in total; 1. Uplink: 2 x 100BASE-FX, SM-SC; 2. Uplink: 100BASE-FX, MM-SC, 6 x standard 10/100 BASE TX, RJ45
Network size - length of cable	
Multimode fiber (MM) 50/125 μm	0 - 5000 m, 8 dB link budget bei 1300 nm, A = 1 d/km, 3 dB reserve, B = 800 MHz x km
Single mode fiber (SM) 9/125 μm	0 - 32,5 km, 16 dB link budget at 1300 nm, A = 0,4 dB/km, 3 dB reserve, D = 3,5 ps/(nm x km)
Ambient conditions	
MTBF	29 years (MIL-HDBK-217F)

### OpenRail System Compact > Switches Software Release 4.0

Туре	RS20-1600T1T1SDAEHH04.0.
Order No.	943 434-023
	16 port Fast Ethernet-switch, managed, Software Layer 2 Enhanced, for DIN rail store-and-forward-switching, fanless design
Product description Port type and quantity	16 ports in total; 1. Uplink: 10/100BASE-TX, RJ45; 2. Uplink: 10/100BASE-TX, RJ45, 14 x standard 10/100 BASE TX, RJ45
More Interfaces Power supply/signaling contact V.24 interface USB interface	1 x plug-in terminal block, 6-pin 1 x RJ11 socket 1 x to connect auto-configuration adapter ACA21-USB
Network size - length of cable Twisted pair (TP) Multimode fiber (MM) 50/125 µm Multimode fiber (MM) 62.5/125 µm Single mode fiber (SM) 9/125 µm Single mode fiber (LH) 9/125 µm (long haul transceiver)	0 - 100 m
Network size - cascadibility Line - / star topology Ring structure (HIPER-Ring) quantity switches	any 50 (reconfiguration time < 0.3 sec.)
Power requirements Operating voltage Current consumption at 24 V DC Current consumption at 48 V DC Power output in Btu (IT) h	12/24/48 V DC (9,6-60) V and 24 V AC (18-30) V (redundant) 392 mA 196 mA 32.1
Software Management Diagnostics Configuration Security Redundancy functions Filter Industrial Profiles Realtime Flow control Presettings Ambient conditions	Serial interface, web-interface, SNMP V1/V2, HiVision file transfer SW HTTP/TFTP LEDs, log-file, syslog, signal contact, RMON, port mirroring, topology discovery 802.1AB, disable learning Comand line interface (CLI), TELNET, BootP, DHCP, DHCP option 82, HIDiscovery, auto-configuration adapter (ACD11, ACA21-USB), Watchdog configuration Port security (IP and MAC), SNMP V3 (no encryption) HIPER-ring (ring structure), MRP (IEC-ring functionality), (Release 4.0: RSTP 802.1w, Release 4.1: RSTP 802.1D-2004), redundant network/ring coupling, dual homing, redundant 24 V power supply QoS 4 classes, priorisation (IEEE 802.1D/p), VLAN (IEEE 802.1Q), multicast (IGMP snooping/querier), multicast detection unknown multicast, broadcast limiter, fast aging EtherNet/IP and PROFINET compatibel, configuration and diagnostic via automation software tools like e.g. STEP7, or Control Logix SNTP server Flow Control 802.3x, Port Priority 802.1D/p, Priority (TOS/DIFFSERV) Standard
Operating temperature Storage/transport temperature Relative humidity (non-condensing) MTBF Protective paint on PCB  Mechanical construction	0° to +60°C -40° to +70°C 10% to 95% 45.4 years (MIL-HDBK-217F)
Dimensions (W x H x D)  Mounting  Weight  Protection class	110 x 131 x 111 DIN Rail 600 g IP20
Mechanical stability IEC 60068-2-27 shock IEC 60068-2-6 vibration	15 g, 11 ms duration, 18 schocks 1 mm, 2 Hz - 13.2 Hz, 90 min.; 0.7g, 13,2 Hz - 100 Hz, 90 min.; 3.5 mm, 3 Hz - 9 Hz, 10 cycles, 1 octave/min.; 1g, 9 Hz - 150 Hz, 10 cycles, 1 octave/min.
EMC interference immunity EN 61000-4-2 electrostatic discharge (ESD) EN 61000-4-3 electromagnetic field EN 61000-4-4 fast transients (burst) EN 61000-4-5 surge voltage EN 61000-4-6 conducted immunity	6 kV contact discharge, 8kV air discharge 10 V/m (80 - 1000 MHz) 2 kV power line, 1 kV data line power line: 2kV (line/earth), 1kV (line/line), 1kV data line 3 V (10 kHz - 150 kHz), 10 V (150 kHz - 80 MHz)
EMC emitted immunity FCC CFR47 Part 15 EN 55022	FCC CFR47 Part 15 EN 55022 Class A
Approvals Safety of industrial control equipment Hazardous locations Germanischer Lloyd Substation Railway norm	cUL 508 cUL 1604 Class1 Div 2 - -

Туре	RS20-1600T1T1SDAPHH04.0.	RS20-1600M2T1SDAEHH04.0.
Order No.	943 434-024	943 434-025
	16 port Fast Ethernet-switch, managed, Software Layer 2 Professional, for DIN rail store-and-forward-switching, fanless design	16 port Fast Ethernet-switch, managed, Software Layer 2 Enhanced, for DIN rail store- and-forward-switching, fanless design
Product description Port type and quantity	16 ports in total; 1. Uplink: 10/100BASE-TX, RJ45; 2. Uplink: 10/100BASE-TX, RJ45, 14 x standard 10/100 BASE TX, RJ45	16 ports in total; 1. Uplink: 100BASE-FX, MM-SC; 2. Uplink: 10/100BASE-TX, RJ45, 14 x standard 10/100 BASE TX, RJ45
Network size - length of cable Twisted pair (TP) Multimode fiber (MM) 50/125 μm Multimode fiber (MM) 62.5/125 μm	0 - 100 m	0 - 100 m 0 - 5000 m, 8 dB link budget at 1300 nm, A = d/km, 3 dB reserve, B = 800 MHz x km 0 - 4000 m, 11 dB link budget at 1300 nm, A = 1 dB/km, 3 dB reserve, B = 500 MHz x km
Power requirements Current consumption at 24 V DC Current consumption at 48 V DC Power output in Btu (IT) h	392 mA 196 mA 32.1	442 mA 221 mA 36.2
Software Diagnostics Configuration	LEDs, log-file, syslog, signal contact, RMON, port mirroring, topology discovery 802.1AB, cable diagnostic (TX), disable learning Comand line interface (CLI), TELNET, BootP, DHCP, DHCP option 82, HIDiscovery, auto-configuration adapter (ACD11, ACA21-USB), Watchdog configuration; from Release 4.1: inte-	LEDs, log-file, syslog, signal contact, RMON, port mirroring, topology discovery 802.1AB, diable learning Comand line interface (CLI), TELNET, BootP, DHCP, DHCP option 82, HIDiscovery, auto-corfiguration adapter (ACD11, ACA21-USB), Watchdog configuration
Security Redundancy functions	grated DHCP server Port security (IP and MAC), SNMP V3, SSH, authentication (802.1x) HIPER-ring (ring structure), MRP (IEC-ring functionality), (Release 4.0: RSTP 802.1w,	Port security (IP and MAC), SNMP V3 (no encryption) HIPER-ring (ring structure), MRP (IEC-ring functionality), (Release 4.0: RSTP 802.1w,
Filter	Release 4.1: RSTP 802.1D-2004), redundant network/ring coupling, dual homing, link aggregation, redundant 24 V power supply QoS 4 classes, priorisation (IEEE 802.1D/p), VLAN (IEEE 802.1Q), multicast (IGMP snooping/querier), multicast detection unknown multicast, broadcast-, unicast-, multicast limiter,	Release 4.1: RSTP 802.1D-2004), redundant network/ring coupling, dual homing, redundant 24 V power supply QoS 4 classes, priorisation (IEEE 802.1D/p), VLAN (IEEE 802.1Q), multicast (IGMP snooping/querier), multicast detection unknown muticast, broadcast limiter, fast aging
Industrial Profiles	fast aging, GMRP IEEE 802.1D EtherNet/IP, PROFINET, configuration and diagnostic via automation software tools like e.g. STEP7, or Control Logix	EtherNet/IP and PROFINET compatibel, configuration and diagnostic via automation softwatools like e.g. STEP7, or Control Logix
Realtime Flow control	SNTP server, realtime clock with energy buffer Flow control 802.3x, port priority 802.1D/p, priority (TOS/DIFFSERV), prio (MAC/IP), prio mapping (TOS Layer2), traffic shaping (unicast, multicast, broadcast) ingress / egress	SNTP server Flow Control 802.3x, Port Priority 802.1D/p, Priority (TOS/DIFFSERV)
	······································	

Туре	RS20-1600M2T1SDAPHH04.0.	RS20-1600M2M2SDAEHH04.0.
Order No.	943 434-026	943 434-005
	16 port Fast Ethernet-switch, managed, Software Layer 2 Professional, for DIN rail store-and-forward-switching, fanless design	16 port Fast Ethernet-switch, managed, Software Layer 2 Enhanced, for DIN rail store- and-forward-switching, fanless design
Product description Port type and quantity	16 ports in total; 1. Uplink: 100BASE-FX, MM-SC; 2. Uplink: 10/100BASE-TX, RJ45, 14 x standard 10/100 BASE TX, RJ45	16 ports in total; 1. Uplink: 100BASE-FX, MM-SC; 2. Uplink: 100BASE-FX, MM-SC, 14 x standard 10/100 BASE TX, RJ45
Network size - length of cable	0 - 100 m	
Twisted pair (TP) Multimode fiber (MM) 50/125 µm	0 - 5000 m, 8 dB link budget at 1300 nm, A = 1 d/km, 3 dB reserve, B = 800 MHz x km	0 - 5000 m, 8 dB link budget at 1300 nm, A = d/km, 3 dB reserve, B = 800 MHz x km
Multimode fiber (MM) 62.5/125 μm	0 - 4000 m, 11 dB link budget at 1300 nm, A = 1 dB/km, 3 dB reserve, B = 500 MHz x km	0 - 4000 m, 11 dB link budget at 1300 nm, A = 1 dB/km, 3 dB reserve, B = 500 MHz x km
Power requirements Current consumption at 24 V DC Current consumption at 48 V DC Power output in Btu (IT) h	442 mA 221 mA 36.2	492 mA 246 mA 40.3
Software Diagnostics	LEDs, log-file, syslog, signal contact, RMON,	LEDs, log-file, syslog, signal contact, RMON,
Diagnostics  Configuration	port mirroring, topology discovery 802.1AB, cable diagnostic (TX), disable learning Comand line interface (CLI), TELNET, BootP, DHCP, DHCP option 82, HIDiscovery, auto-configuration adapter (ACD11, ACA21-USB), Watchdog configuration; from Release 4.1: integrated DHCP server	port mirroring, topology discovery 802.1AB, disable learning Comand line interface (CLI), TELNET, BootP, DHCP, DHCP option 82, HIDiscovery, auto-configuration adapter (ACD11, ACA21-USB), Watchdog configuration
Security	Port security (IP and MAC), SNMP V3, SSH, authentication (802.1x)	Port security (IP and MAC), SNMP V3 (no encryption)
Redundancy functions Filter	HIPER-ring (ring structure), MRP (IEC-ring functionality), (Release 4.0: RSTP 802.1w, Release 4.1: RSTP 802.1D-2004), redundant network/ring coupling, dual homing, link aggregation, redundant 24 V power supply QoS 4 classes, priorisation (IEEE 802.1D/p),	HIPER-ring (ring structure), MRP (IEC-ring functionality), (Release 4.0: RSTP 802.1w, Release 4.1: RSTP 802.1D-2004), redundant network/ring coupling, dual homing, redundant 24 V power supply QoS 4 classes, priorisation (IEEE 802.1D/p),
	VLAN (IEEE 802.1Q), multicast (IGMP snoo- ping/querier), multicast detection unknown mul- ticast, broadcast-, unicast-, multicast limiter, fast aging, GMRP IEEE 802.1D	VLAN (IEEE 802.1Q), multicast (IGMP snoo- ping/querier), multicast detection unknown mu ticast, broadcast limiter, fast aging
Industrial Profiles	EtherNet/IP, PROFINET, configuration and diagnostic via automation software tools like e.g. STEP7, or Control Logix	EtherNet/IP and PROFINET compatibel, confi- guration and diagnostic via automation softwa tools like e.g. STEP7, or Control Logix
Realtime Flow control	SNTP server, realtime clock with energy buffer Flow control 802.3x, port priority 802.1D/p, priority (TOS/DIFFSERV), prio (MAC/IP), prio mapping (TOS Layer2), traffic shaping (unicast, multicast, broadcast) ingress / egress	SNTP server Flow Control 802.3x, Port Priority 802.1D/p, Priority (TOS/DIFFSERV)
Ambient conditions		

### **Switches Software Release 4.0 > Versions**

Product description Port type and quantity  16 ports in total: 1. Uplink: 100BASE-FX, MM-SC; 2. Uplink: 100BASE-FX, SM-SC; 2.	Туре	RS20-1600M2M2SDAPHH04.0.	RS20-1600S2S2SDAEHH04.0.
Software Layer 2 Professional, for DIN rail store-and-forward-switching, fanless design and-forward-switching, fanless design bent type and quantity and point type and quantity and qua	Order No.	943 434-006	943 434-027
Software Layer 2 Professional, for DIN rail store-and-forward-switching, fanless design and-forward-switching, fanless design and-forward-switchin			
16 ports in total; 1. Uplink: 100BASE-FX, MM-SC; 22. Uplink: 100BASE-FX, MM-SC; 22. Uplink: 100BASE-FX, MM-SC, 14 x standard 10/100 BASE TX, RJ45  Network size - length of cable Multimode fiber (MM) 50/125 μm Multimode fiber (MM) 62.5/125 μm O - 5000 m, 8 dB link budget at 1300 nm, A = 1 d/km, 3 dB reserve, B = 800 MHz x km O - 4000 m, 11 dB link budget at 1300 nm, A = 1 dB/km, 3 dB reserve, B = 500 MHz x km O - 4000 m, 11 dB link budget at 1300 nm, A = 1 dB/km, 3 dB reserve, B = 500 MHz x km O - 32.5 km, 16 dB link budget at 1300 nm, A = 1 dB/km, 3 dB reserve, B = 500 MHz x km O - 32.5 km, 16 dB link budget at 1300 nm, A = 1 dB/km, 3 dB reserve, D = 3.5 ps/(nm x kn dB/km, 3 dB reser		Software Layer 2 Professional, for DIN rail	Software Layer 2 Enhanced, for DIN rail store-
Multimode fiber (MM) 50/125 µm  O - 5000 m, 8 dB link budget at 1300 nm, A = 1 d/km, 3 dB reserve, B = 800 MHz x km  O - 4000 m, 11 dB link budget at 1300 nm, A = 1 dB/km, 3 dB reserve, B = 500 MHz x km  O - 4000 m, 11 dB link budget at 1300 nm, A = 1 dB/km, 3 dB reserve, D = 3,5 ps/(nm x km 0,4 dB/km, 3 dB reserve, D = 3,5 ps/(nm x k		SC; 2. Uplink: 100BASE-FX, MM-SC, 14 x stan-	16 ports in total; 1. Uplink: 100BASE-FX, SM-SC; 2. Uplink: 100BASE-FX, SM-SC, 14 x star dard 10/100 BASE TX, RJ45
Multimode fiber (MM) 62.5/125 µm  0 - 4000 m, 11 dB link budget at 1300 mm, A = 1 dB/km, 3 dB reserve, B = 500 MHz x km  0 - 32.5 km, 16 dB link budget at 1300 nm, A = 0,4 dB/km, 3 dB reserve, D = 3,5 ps/(nm x km 0,4 dB/km, 3 dB			
Power requirements Current consumption at 24 V DC Current consumption at 48 V DC Current cons	Multimode fiber (MM) 62.5/125 μm	d/km, 3 dB reserve, B = 800 MHz x km 0 - 4000 m, 11 dB link budget at 1300 nm, A =	0 - 32.5 km 16 dR link hudget at 1300 pm A
Current consumption at 24 V DC Current consumption at 48 V DC Current consumption at 48 V DC Courrent consumption at 24 V DC Courrent consumption at 24 V DC Courrent consumption at 24 V DC Courrent consumption at 28 V DC Courrent consumption at 48 V DC Courrent consumption at 28 V DC Courrent consumption at 48 V DC Courrent consumption and clien consumption adapter (AcD11, AcA21-USB), Watchdog configuration adapter (AcD	onigie mode noor (ON) 3/123 µm		0,4 dB/km, 3 dB reserve, D = 3,5 ps/(nm x km
246 mA   226 mA   226 mA   23	Power requirements	400 4	400 4
Power output in Btu (IT) h  40.3  40.4  40.8  40.8  40.8  41.EDS, log-file, syslog, signal contact, RMON, port mirroring, topology discovery 802.1AB, cable learning 40.21.HB, cable learning 40.21.HC, phCP D			l .
LEDs, log-file, syslog, signal contact, RMON, port mirroring, topology discovery 802.1AB, cable diagnostic (TX), disable learning Comand line interface (CLI), TELNET, BootP, DHCP, DHCP option 82, HIDiscovery, auto-configuration adapter (ACD11, ACA21-USB), Watchdog configuration; from Release 4.1: integrated DHCP server Port security (IP and MAC), SNMP V3, SSH, authentication (802.1x) HIPER-ring (ring structure), MRP (IEC-ring functionality), (Release 4.0: RSTP 802.1w, Release 4.1: RSTP 802.1w, Release 4.1: RSTP 802.1b, redundant network/ring coupling, dual homing, link aggregation, redundant 24 V power supply CoS 4 classes, priorisation (IEEE 802.1D/p), VLAN (IEEE 802.1Q), multicast detection unknown multicast, broadcast-, unicast-, multicast limiter, fast aging, GMRP IEEE 802.1D EtherNet/IP, PROFINET, configuration and diagnostic via automation software tools like e.g. STEP7, or Control Logix SNTP server, realtime clock with energy buffer Flow control 802.3x, port priority 802.1D/p, priority (TOS/DIFFSERV), prio (MAC/IP), prio mapping (TOS Layer2), traffic shaping (unicast, multicast, broadcast) ingress / egress			
port mirroring, topology discovery 802.1AB, cable diagnostic (TX), disable learning Comand line interface (CLI), TELNET, BootP, DHCP, DHCP option 82, HIDiscovery, auto-configuration adapter (ACD11, ACA21-USB), Watchdog configuration; from Release 4.1: integrated DHCP server Port security (IP and MAC), SNMP V3, SSH, authentication (802.1x) HIPER-ring (ring structure), MRP (IEC-ring functionality), (Release 4.0: RSTP 802.1D-2004), redundant network/ring coupling, dual horning, link aggregation, redundant 24 V power supply QoS 4 classes, priorisation (IEEE 802.1D/p), VLAN (IEEE 802.1D), uniticast (IGMP snooping/querier), multicast detection unknown multicast, broadcast-, unicast-, multicast limiter, fast aging, GMRP IEEE 802.1D Industrial Profiles  Port security (IP and MAC), SNMP V3, SSH, authentication (802.1x) HIPER-ring (ring structure), MRP (IEC-ring functionality), (Release 4.0: RSTP 802.1then encryption) HIPER-ring (ring structure), MRP (IEC-ring functionality), (Release 4.0: RSTP 802.1then encryption) HIPER-ring (ring structure), MRP (IEC-ring functionality), (Release 4.1: RSTP 802.1D-2004), redundant network/ring coupling, dual horning, link aggregation adapter (ACD11, ACA21-USB), Watchdog configuration a	Software		
Port security (IP and MAC), SNMP V3, SSH, authentication (802.1x) HIPER-ring (ring structure), MRP (IEC-ring functionality), (Release 4.0: RSTP 802.1w, Release 4.1: RSTP 802.1D-2004), redundant network/ring coupling, dual homing, link aggregation, redundant 24 V power supply QoS 4 classes, priorisation (IEEE 802.1D/p), VLAN (IEEE 802.1Q), multicast (IGMP snooping/querier), multicast detection unknown multicast, broadcast-, unicast-, multicast limiter, fast aging, GMRP IEEE 802.1D  Industrial Profiles  Realtime Flow control  Port security (IP and MAC), SNMP V3 (no encryption) HIPER-ring (ring structure), MRP (IEC-ring functionality), (Release 4.0: RSTP 802.1w, Release 4.1: RSTP 802.1D-2004), redundant network/ring coupling, dual homing, redundant ne	Diagnostics  Configuration	port mirroring, topology discovery 802.1AB, cable diagnostic (TX), disable learning Comand line interface (CLI), TELNET, BootP, DHCP, DHCP option 82, HIDiscovery, auto-configuration adapter (ACD11, ACA21-USB), Watchdog configuration; from Release 4.1: inte-	port mirroring, topology discovery 802.1AB, di able learning Comand line interface (CLI), TELNET, BootP, DHCP, DHCP option 82, HIDiscovery, auto-col figuration adapter (ACD11, ACA21-USB),
HIPER-ring (ring structure), MRP (IEC-ring functionality), (Release 4.0: RSTP 802.1w, Release 4.1: RSTP 802.1D-2004), redundant network/ring coupling, dual homing, link aggregation, redundant 24 V power supply QoS 4 classes, priorisation (IEEE 802.1D/p), VLAN (IEEE 802.1Q), multicast (IGMP snooping/querier), multicast detection unknown multicast, broadcast-, unicast-, multicast limiter, fast aging, GMRP IEEE 802.1D EtherNet/IP, PROFINET, configuration and diagnostic via automation software tools like e.g. STEP7, or Control Logix SNTP server, realtime clock with energy buffer Flow control  HIPER-ring (ring structure), MRP (IEC-ring functionality), (Release 4.1: RSTP 802.1D-2004), redundant network/ring coupling, dual homing, ink aggregation, redundant network/ring coupling, dual homing, ink agrees, elease 4.1: RSTP 802.1D/p, publicated network/ring coupling, dual homing, redundant network/ring cupling, dual homing, ink agrees, priorisation (IEEE 802.1D/p), VLAN (IEEE 8	Security	Port security (IP and MAC), SNMP V3, SSH,	
QoS 4 classes, priorisation (IEEE 802.1D/p), VLAN (IEEE 802.1D/p),	Redundancy functions	HIPER-ring (ring structure), MRP (IEC-ring functionality), (Release 4.0: RSTP 802.1w, Release 4.1: RSTP 802.1D-2004), redundant network/ring coupling, dual homing, link aggre-	HIPER-ring (ring structure), MRP (IEC-ring functionality), (Release 4.0: RSTP 802.1w, Release 4.1: RSTP 802.1D-2004), redundant network/ring coupling, dual homing, redundar
EtherNet/IP, PROFINET, configuration and diagnostic via automation software tools like e.g. STEP7, or Control Logix  Realtime  Realtime  Flow control  Flow	Filter	QoS 4 classes, priorisation (IEEE 802.1D/p), VLAN (IEEE 802.1Q), multicast (IGMP snoo- ping/querier), multicast detection unknown mul- ticast, broadcast-, unicast-, multicast limiter,	QoS 4 classes, priorisation (IEEE 802.1D/p), VLAN (IEEE 802.1Q), multicast (IGMP snoo- ping/querier), multicast detection unknown mu
Flow control Flow control 802.3x, port priority 802.1D/p, priority (TOS/DIFFSERV), prio (MAC/IP), prio mapping (TOS Layer2), traffic shaping (unicast, multicast, broadcast) ingress / egress	Industrial Profiles	EtherNet/IP, PROFINET, configuration and diagnostic via automation software tools like e.g.	EtherNet/IP and PROFINET compatibel, confi- guration and diagnostic via automation softwa tools like e.g. STEP7, or Control Logix
multicast, broadcast) ingress / egress	Realtime Flow control	Flow control 802.3x, port priority 802.1D/p, priority (TOS/DIFFSERV), prio (MAC/IP), prio	Flow Control 802.3x, Port Priority 802.1D/p,
, , , , ,			
	Ambient conditions		

www.hirschmann.com

Туре	RS20-1600S2S2SDAPHH04.0.
Order No.	943 434-028
	16 port Fast Ethernet-switch, managed, Software Layer 2 Professional, for DIN rail store-and-forward-switching, fanless design
Product description Port type and quantity	16 ports in total; 1. Uplink: 100BASE-FX, SM-SC; 2. Uplink: 100BASE-FX, SM-SC, 14 x standard 10/100 BASE TX, RJ45
<b>Network size - length of cable</b> Single mode fiber (SM) 9/125 μm	0 - 32,5 km, 16 dB link budget at 1300 nm, A = 0,4 dB/km, 3 dB reserve, D = 3,5 ps/(nm x km)
Power requirements Current consumption at 24 V DC Current consumption at 48 V DC Power output in Btu (IT) h	492 mA 246 mA 40.3
Software Diagnostics Configuration	LEDs, log-file, syslog, signal contact, RMON, port mirroring, topology discovery 802.1AB, cable diagnostic (TX), disable learning Comand line interface (CLI), TELNET, BootP, DHCP, DHCP option 82, HIDiscovery, auto-configuration adapter (ACD11, ACA21-USB), Watchdog configuration; from Release 4.1: inte
Security Redundancy functions	grated DHCP server Port security (IP and MAC), SNMP V3, SSH, authentication (802.1x) HIPER-ring (ring structure), MRP (IEC-ring functionality), (Release 4.0: RSTP 802.1w, Release 4.1: RSTP 802.1D-2004), redundant network/ring coupling, dual homing, link aggre-
Filter	gation, redundant 24 V power supply QoS 4 classes, priorisation (IEEE 802.1D/p), VLAN (IEEE 802.1Q), multicast (IGMP snoo- ping/querier), multicast detection unknown mul- ticast, broadcast-, unicast-, multicast limiter,
Industrial Profiles	fast aging, GMRP IEEE 802.1D EtherNet/IP, PROFINET, configuration and diagnostic via automation software tools like e.g. STEP7, or Control Logix
Realtime Flow control	STEP/, or Control Logix SNTP server, realtime clock with energy buffer Flow control 802.3x, port priority 802.1D/p, priority (TOS/DIFFSERV), prio (MAC/IP), prio mapping (TOS Layer2), traffic shaping (unicast, multicast, broadcast) ingress / egress
Ambient conditions MTBF	26.4 years (MIL-HDBK-217F)

### OpenRail System Compact > Switches Software Release 4.0

Туре	RS20-2400T1T1SDAEHH04.0.
Order No.	943 434-041
	24 port Fast Ethernet-switch, managed, Software Layer 2 Enhanced, for DIN rail store-and-forward-switching, fanless design
Product description Port type and quantity	24 ports in total; 1. Uplink: 10/100BASE-TX, RJ45; 2. Uplink: 10/100BASE-TX, RJ45, 22 x standard 10/100 BASE TX, RJ45
More Interfaces Power supply/signaling contact V.24 interface USB interface	1 x plug-in terminal block, 6-pin 1 x RJ11 socket 1 x to connect auto-configuration adapter ACA21-USB
Network size - length of cable Twisted pair (TP) Multimode fiber (MM) 50/125 μm Multimode fiber (MM) 62.5/125 μm Single mode fiber (SM) 9/125 μm Single mode fiber (LH) 9/125 μm (long haul transceiver)	0 - 100 m
Network size - cascadibility Line - / star topology Ring structure (HIPER-Ring) quantity switches	any 50 (reconfiguration time < 0.3 sec.)
Power requirements Operating voltage Current consumption at 24 V DC Current consumption at 48 V DC Power output in Btu (IT) h	12/24/48 V DC (9,6-60) V and 24 V AC (18-30) V (redundant) 563 mA 282 mA 46.1
Software Management Diagnostics Configuration Security Redundancy functions Filter Industrial Profiles Realtime Flow control Presettings	Serial interface, web-interface, SNMP V1/V2, HiVision file transfer SW HTTP/TFTP LEDs, log-file, syslog, signal contact, RMON, port mirroring, topology discovery 802.1AB, disable learning Comand line interface (CLI), TELNET, BootP, DHCP, DHCP option 82, HIDiscovery, auto-configuration adapter (ACD11, ACA21-USB), Watchdog configuration Port security (IP and MAC), SNMP V3 (no encryption) HIPER-ring (ring structure), MRP (IEC-ring functionality), (Release 4.0: RSTP 802.1w, Release 4.1: RSTP 802.1D-2004), redundant network/ring coupling, dual homing, redundant 24 V power supply QoS 4 classes, priorisation (IEEE 802.1D/p), VLAN (IEEE 802.1Q), multicast (IGMP snooping/querier), multicast detection unknown multicast, broadcast limiter, fast aging EtherNet/IP and PROFINET compatibel, configuration and diagnostic via automation software tools like e.g. STEP7, or Control Logix SNTP server Flow Control 802.3x, Port Priority 802.1D/p, Priority (TOS/DIFFSERV) Standard
Ambient conditions Operating temperature Storage/transport temperature Relative humidity (non-condensing) MTBF Protective paint on PCB	0° to +60°C -40° to +70°C 10% to 95% 37.5 years (MIL-HDBK-217F)
Mechanical construction Dimensions (W x H x D) Mounting Weight Protection class	110 x 131 x 111 DIN Rail 650 g IP20
Mechanical stability IEC 60068-2-27 shock IEC 60068-2-6 vibration	15 g, 11 ms duration, 18 schocks 1 mm, 2 Hz - 13.2 Hz, 90 min.; 0.7g, 13,2 Hz - 100 Hz, 90 min.; 3.5 mm, 3 Hz - 9 Hz, 10 cycles, 1 octave/min.; 1g, 9 Hz - 150 Hz, 10 cycles, 1 octave/min.
EMC interference immunity EN 61000-4-2 electrostatic discharge (ESD) EN 61000-4-3 electromagnetic field EN 61000-4-4 fast transients (burst) EN 61000-4-5 surge voltage EN 61000-4-6 conducted immunity EMC emitted immunity	6 kV contact discharge, 8kV air discharge 10 V/m (80 - 1000 MHz) 2 kV power line, 1 kV data line power line: 2kV (line/earth), 1kV (line/line), 1kV data line 3 V (10 kHz - 150 kHz), 10 V (150 kHz - 80 MHz)
FCC CFR47 Part 15 EN 55022	FCC CFR47 Part 15 EN 55022 Class A
Approvals Safety of industrial control equipment Hazardous locations Germanischer Lloyd Substation Railway norm	cUL 508 cUL 1604 Class1 Div 2

Туре	RS20-2400T1T1SDAPHH04.0.	RS20-2400M2M2SDAEHH04.0.
Order No.	943 434-042	943 434-043
	24 port Fast Ethernet-switch, managed, Software Layer 2 Professional, for DIN rail store-and-forward-switching, fanless design	24 port Fast Ethernet-switch, managed, Software Layer 2 Enhanced, for DIN rail store- and-forward-switching, fanless design
Product description Port type and quantity	24 ports in total; 1. Uplink: 10/100BASE-TX, RJ45; 2. Uplink: 10/100BASE-TX, RJ45, 22 x standard 10/100 BASE TX, RJ45	24 ports in total; 1. Uplink: 100BASE-FX, MM-SC; 2. Uplink: 100BASE-FX, MM-SC, 22 x standard 10/100 BASE TX, RJ45
Network size - length of cable	0. 100	
Twisted pair (TP) Multimode fiber (MM) 50/125 μm  Multimode fiber (MM) 62.5/125 μm	0 - 100 m	0 - 5000 m, 8 dB link budget at 1300 nm, A = 1 d/km, 3 dB reserve, B = 800 MHz x km 0 - 4000 m, 11 dB link budget at 1300 nm, A = 1 dB/km, 3 dB reserve, B = 500 MHz x km
Power requirements Current consumption at 24 V DC Current consumption at 48 V DC Power output in Btu (IT) h	563 mA 282 mA 46.1	663 mA 332 mA 54.3
Software Diagnostics  Configuration	LEDs, log-file, syslog, signal contact, RMON, port mirroring, topology discovery 802.1AB, cable diagnostic (TX), disable learning Comand line interface (CLI), TELNET, BootP, DHCP, DHCP option 82, HIDiscovery, auto-configuration adapter (ACD11, ACA21-USB), Watchdog configuration; from Release 4.1: integrated DHCP service.	LEDs, log-file, syslog, signal contact, RMON, port mirroring, topology discovery 802.1AB, dis able learning Comand line interface (CLI), TELNET, BootP, DHCP, DHCP option 82, HIDiscovery, auto-configuration adapter (ACD11, ACA21-USB), Watchdog configuration
Security	grated DHCP server Port security (IP and MAC), SNMP V3, SSH, authentication (802.1x)	Port security (IP and MAC), SNMP V3 (no encryption)
Redundancy functions	HIPER-ring (ring structure), MRP (IEC-ring functionality), (Release 4.0: RSTP 802.1w, Release 4.1: RSTP 802.1D-2004), redundant network/ring coupling, dual homing, link aggregation, redundant 24 V power supply	HIPER-ring (ring structure), MRP (IEC-ring functionality), (Release 4.0: RSTP 802.1w, Release 4.1: RSTP 802.1D-2004), redundant network/ring coupling, dual homing, redundant 24 V power supply
Filter	QoS 4 classes, priorisation (IEEE 802.1D/p), VLAN (IEEE 802.1Q), multicast (IGMP snoo- ping/querier), multicast detection unknown mul- ticast, broadcast-, unicast-, multicast limiter, fast aging, GMRP IEEE 802.1D	QoS 4 classes, priorisation (IEEE 802.1D/p), VLAN (IEEE 802.1Q), multicast (IGMP snoo- ping/querier), multicast detection unknown mul ticast, broadcast limiter, fast aging
Industrial Profiles	EtherNet/IP, PROFINET, configuration and diagnostic via automation software tools like e.g. STEP7, or Control Logix	EtherNet/IP and PROFINET compatibel, confi- guration and diagnostic via automation softwar tools like e.g. STEP7, or Control Logix
Realtime Flow control	STEP7, or Control Logix SNTP server, realtime clock with energy buffer Flow control 802.3x, port priority 802.1D/p, priority (TOS/DIFFSERV), prio (MAC/IP), prio mapping (TOS Layer2), traffic shaping (unicast, multicast, broadcast) ingress / egress	SNTP server Flow Control 802.3x, Port Priority 802.1D/p, Priority (TOS/DIFFSERV)
Ambient conditions	25 VOORS (MIL HDBK 0175)	22.9 years (MIL HDBK 0475)
MTBF	35 years (MIL-HDBK-217F)	33.8 years (MIL-HDBK-217F)

Туре	RS20-2400M2M2SDAPHH04.0.	RS20-2400S2S2SDAEHH04.0.
Order No.	943 434-044	943 434-045
	24 port Fast Ethernet-switch, managed, Software Layer 2 Professional, for DIN rail store-and-forward-switching, fanless design	24 port Fast Ethernet-switch, managed, Software Layer 2 Enhanced, for DIN rail store- and-forward-switching, fanless design
Product description Port type and quantity	24 ports in total; 1. Uplink: 100BASE-FX, MM-SC; 2. Uplink: 100BASE-FX, MM-SC, 22 x standard 10/100 BASE TX, RJ45	24 ports in total; 1. Uplink: 100BASE-FX, SM-SC; 2. Uplink: 100BASE-FX, SM-SC, 22 x standard 10/100 BASE TX, RJ45
Network size - length of cable Multimode fiber (MM) 50/125 μm Multimode fiber (MM) 62.5/125 μm Single mode fiber (SM) 9/125 μm	0 - 5000 m, 8 dB link budget at 1300 nm, A = 1 d/km, 3 dB reserve, B = 800 MHz x km 0 - 4000 m, 11 dB link budget at 1300 nm, A = 1 dB/km, 3 dB reserve, B = 500 MHz x km	0 - 32,5 km, 16 dB link budget at 1300 nm, A = 0,4 dB/km, 3 dB reserve, D = 3,5 ps/(nm x km)
Power requirements		0,4 db/km, 5 db feserve, b = 0,5 ps/(iim x km)
Current consumption at 24 V DC Current consumption at 48 V DC Power output in Btu (IT) h	663 mA 332 mA 54.3	663 mA 332 mA 54.3
Software Diagnostics	LEDs, log-file, syslog, signal contact, RMON,	LEDs, log-file, syslog, signal contact, RMON,
Configuration	port mirroring, topology discovery 802.1AB, cable diagnostic (TX), disable learning Comand line interface (CLI), TELNET, BootP, DHCP, DHCP option 82, HIDiscovery, auto-configuration adapter (ACD11, ACA21-USB), Watchdog configuration; from Release 4.1: integrated DHCP server	port mirroring, topology discovery 802.1AB, disable learning Comand line interface (CLI), TELNET, BootP, DHCP, DHCP option 82, HIDiscovery, auto-configuration adapter (ACD11, ACA21-USB), Watchdog configuration
Security	Port security (IP and MAC), SNMP V3, SSH, authentication (802.1x)	Port security (IP and MAC), SNMP V3 (no encryption)
Redundancy functions	HIPER-ring (ring structure), MRP (IEC-ring functionality), (Release 4.0: RSTP 802.1w, Release 4.1: RSTP 802.1D-2004), redundant network/ring coupling, dual homing, link aggregation, redundant 24 V power supply	HIPER-ring (ring structure), MRP (IEC-ring functionality), (Release 4.0: RSTP 802.1w, Release 4.1: RSTP 802.1D-2004), redundant network/ring coupling, dual homing, redundant 24 V power supply
Filter	QoS 4 classes, priorisation (IEEE 802.1D/p), VLAN (IEEE 802.1Q), multicast (IGMP snoo- ping/querier), multicast detection unknown mul- ticast, broadcast-, unicast-, multicast limiter, fast aging, GMRP IEEE 802.1D	QoS 4 classes, priorisation (IEEE 802.1D/p), VLAN (IEEE 802.1Q), multicast (IGMP snoo- ping/querier), multicast detection unknown mul ticast, broadcast limiter, fast aging
Industrial Profiles	EtherNet/IP, PROFINET, configuration and diagnostic via automation software tools like e.g. STEP7, or Control Logix	EtherNet/IP and PROFINET compatibel, confi- guration and diagnostic via automation softwar tools like e.g. STEP7, or Control Logix
Realtime Flow control	SNTP server, realtime clock with energy buffer Flow control 802.3x, port priority 802.1D/p, priority (TOS/DIFFSERV), prio (MAC/IP), prio	SNTP server Flow Control 802.3x, Port Priority 802.1D/p, Priority (TOS/DIFFSERV)
	mapping (TOS Layer2), traffic shaping (unicast, multicast, broadcast) ingress / egress	

Туре	RS20-2400S2S2SDAPHH04.0.
Order No.	943 434-046
	24 port Fast Ethernet-switch, managed, Software Layer 2 Professional, for DIN rail store-and-forward-switching, fanless design
Product description Port type and quantity	24 ports in total; 1. Uplink: 100BASE-FX, SM-SC; 2. Uplink: 100BASE-FX, SM-SC, 22 x standard 10/100 BASE TX, RJ45
<b>Network size - length of cable</b> Single mode fiber (SM) 9/125 μm	0 - 32,5 km, 16 dB link budget at 1300 nm, A = 0,4 dB/km, 3 dB reserve, D = 3,5 ps/(nm x km)
Power requirements Current consumption at 24 V DC Current consumption at 48 V DC Power output in Btu (IT) h	663 mA 332 mA 54.3
Software Diagnostics Configuration	LEDs, log-file, syslog, signal contact, RMON, port mirroring, topology discovery 802.1AB, cable diagnostic (TX), disable learning Comand line interface (CLI), TELNET, BootP, DHCP, DHCP option 82, HIDiscovery, auto-configuration adapter (ACD11, ACA21-USB), Watchdog configuration; from Release 4.1: inte
Security Redundancy functions	watchdog coninguration, from Release 4.1. The grated DHCP server Port security (IP and MAC), SNMP V3, SSH, authentication (802.1x) HIPER-ring (ring structure), MRP (IEC-ring functionality), (Release 4.0: RSTP 802.1w, Release 4.1: RSTP 802.1D-2004), redundant network/ring coupling, dual homing, link aggre-
Filter	gation, redundant 24 V power supply QoS 4 classes, priorisation (IEEE 802.1D/p), VLAN (IEEE 802.1Q), multicast (IGMP snoo- ping/querier), multicast detection unknown mul ticast, broadcast-, unicast-, multicast limiter,
Industrial Profiles	fast aging, GMRP IEEE 802.1D EtherNet/IP, PROFINET, configuration and diagnostic via automation software tools like e.g.
Realtime Flow control	STEP7, or Control Logix SNTP server, realtime clock with energy buffer Flow control 802.3x, port priority 802.1D/p, priority (TOS/DIFFSERV), prio (MAC/IP), prio mapping (TOS Layer2), traffic shaping (unicast, multicast, broadcast) ingress / egress
Ambient conditions MTBF	23.5 years (MIL-HDBK-217F)

### OpenRail System Compact > Switches Software Release 4.0

Туре	RS30-0802T1T1SDAEHH04.0.
Order No.	943 434-029
	10 port Gigabit/Fast Ethernet-switch (2 x GE, 8 x FE), managed, Software Layer 2 Enhanced, for DII rail store-and-forward-switching, fanless design
Product description	
Port type and quantity	10 ports in total, 2 Gigabit Ethernet Ports; 1. Uplink: 10/1000BASE-TX, RJ45; 2. Uplink: 10/1000BASE-TX, RJ45, 8 standard 10/100 BASE TX, RJ45
More Interfaces Power supply/signaling contact	1 x plug-in terminal block, 6-pin
V.24 interface	1 x RJ11 socket
USB interface	1 x to connect auto-configuration adapter ACA21-USB
Network size - length of cable Twisted pair (TP) Multimode fiber (MM) 50/125 μm Multimode fiber (MM) 62.5/125 μm Single mode fiber (SM) 9/125 μm Single mode fiber (LH) 9/125 μm (long haul transceiver)	0 - 100 m
Network size - cascadibility Line - / star topology	any
Ring structure (HIPER-Ring) quantity switches	50 (reconfiguration time < 0.3 sec.)
Power requirements Operating voltage	12/24/48 V DC (9,6-60) V and 24 V AC (18-30) V (redundant)
Current consumption at 24 V DC	346 mA
Current consumption at 48 V DC Power output in Btu (IT) h	186 mA 28.3
Software	20.0
Management Diagnostics Configuration	Serial interface, web-interface, SNMP V1/V2, HiVision file transfer SW HTTP/TFTP LEDs, log-file, syslog, signal contact, RMON, port mirroring, topology discovery 802.1AB, disable learning Comand line interface (CLI), TELNET, BootP, DHCP, DHCP option 82, HIDiscovery, auto-configuration
Security Redundancy functions	adapter (ACD11, ACA21-USB), Watchdog configuration Port security (IP and MAC), SNMP V3 (no encryption) HIPER-ring (ring structure), MRP (IEC-ring functionality), (Release 4.0: RSTP 802.1w, Release 4.1: RSTP 802.1D-2004), redundant network/ring coupling, dual homing, redundant 24 V power supply
Filter Industrial Profiles	QoS 4 classes, priorisation (IEEE 802.1D/p), VLAN (IEEE 802.1Q), multicast (IGMP snooping/querier multicast detection unknown multicast, broadcast limiter, fast aging EtherNet/IP and PROFINET compatibel, configuration and diagnostic via automation software tools
Realtime	like e.g. STEP7, or Control Logix SNTP server
Flow control	Flow Control 802.3x, Port Priority 802.1D/p, Priority (TOS/DIFFSERV)
Presettings Ambient conditions	Standard
Operating temperature Storage/transport temperature Relative humidity (non-condensing) MTBF	0° to +60°C -40° to +70°C 10% to 95% 52.6 years (MIL-HDBK-217F)
Protective paint on PCB	-
Mechanical construction Dimensions (W x H x D)	74 x 131 x 111
Mounting	DIN Rail
Weight Protection class	410 g IP20
Mechanical stability	11 20
IEC 60068-2-27 shock IEC 60068-2-6 vibration	15 g, 11 ms duration, 18 schocks 1 mm, 2 Hz - 13.2 Hz, 90 min.; 0.7g, 13,2 Hz - 100 Hz, 90 min.; 3.5 mm, 3 Hz - 9 Hz, 10 cycles, 1 octave/min.; 1g, 9 Hz - 150 Hz, 10 cycles, 1 octave/min.
EMC interference immunity EN 61000-4-2 electrostatic discharge (ESD) EN 61000-4-3 electromagnetic field EN 61000-4-4 fast transients (burst) EN 61000-4-5 surge voltage EN 61000-4-6 conducted immunity	6 kV contact discharge, 8kV air discharge 10 V/m (80 - 1000 MHz) 2 kV power line, 1 kV data line power line: 2kV (line/earth), 1kV (line/line), 1kV data line 3 V (10 kHz - 150 kHz), 10 V (150 kHz - 80 MHz)
EMC emitted immunity FCC CFR47 Part 15 EN 55022	FCC CFR47 Part 15 EN 55022 Class A
Approvals Safety of industrial control equipment Hazardous locations	cUL 508 cUL 1604 Class1 Div 2
Germanischer Lloyd	
Substation Railway norm	



Туре	RS30-0802T1T1SDAPHH04.0.	RS30-0802O6O6SDAEHH04.0.
Order No.	943 434-030	943 434-031
	10 port Gigabit/Fast Ethernet-switch (2 x GE, 8 x FE), managed, Software Layer 2 Professional, for DIN rail store-and-forward-switching, fanless design	10 port Gigabit/Fast Ethernet-switch (2 x GE, 8 x FE), managed, Software Layer 2 Enhanced, for DIN rail store-and-forward-switching, fanless design
Product description Port type and quantity	10 ports in total, 2 Gigabit Ethernet Ports; 1. Uplink: 10/1000BASE-TX, RJ45; 2. Uplink: 10/1000BASE-TX, RJ45, 8 standard 10/100 BASE TX, RJ45	10 ports in total, 2 Gigabit Ethernet Ports; 1. Uplink: Gigabit SFP-Slot; 2. Uplink: Gigabit SFP-Slot, 8 standard 10/100 BASE TX, RJ45
Network size - length of cable		
Twisted pair (TP) Multimode fiber (MM) 50/125 μm  Multimode fiber (MM) 62.5/125 μm  Single mode fiber (SM) 9/125 μm  Single mode fiber (LH) 9/125 μm (long haul transceiver)	0 - 100 m	cf. SFP module M-SFP-SX/LC and M-SFP- LX/LC cf. SFP module M-SFP-SX/LC and M-SFP- LX/LC cf. SFP module M-SFP-LX/LC cf. SFP module M-SFP-LH/LC and M-SFP- LX+/LC
Power requirements Current consumption at 24 V DC Current consumption at 48 V DC Power output in Btu (IT) h	346 mA 186 mA 28.3	320 mA 172 mA 26.3
Software Diagnostics  Configuration	LEDs, log-file, syslog, signal contact, RMON, port mirroring, topology discovery 802.1AB, cable diagnostic (TX), disable learning Comand line interface (CLI), TELNET, BootP, DHCP, DHCP option 82, HIDiscovery, auto-configuration adapter (ACD11, ACA21-USB), Watchdog configuration; from Release 4.1: inte-	LEDs, log-file, syslog, signal contact, RMON, port mirroring, topology discovery 802.1AB, dis able learning Comand line interface (CLI), TELNET, BootP, DHCP, DHCP option 82, HIDiscovery, auto-configuration adapter (ACD11, ACA21-USB), Watchdog configuration
Security	grated DHCP server Port security (IP and MAC), SNMP V3, SSH,	Port security (IP and MAC), SNMP V3 (no
Redundancy functions	authentication (802.1x) HIPER-ring (ring structure), MRP (IEC-ring functionality), (Release 4.0: RSTP 802.1w, Release 4.1: RSTP 802.1D-2004), redundant network/ring coupling, dual homing, link aggre-	encryption) HIPER-ring (ring structure), MRP (IEC-ring functionality), (Release 4.0: RSTP 802.1w, Release 4.1: RSTP 802.1D-2004), redundant network/ring coupling, dual homing, redundant
Filter	gation, redundant 24 V power supply QoS 4 classes, priorisation (IEEE 802.1D/p), VLAN (IEEE 802.1Q), multicast (IGMP snoo- ping/querier), multicast detection unknown mul- ticast, broadcast-, unicast-, multicast limiter, fast aging, GMRP IEEE 802.1D	24 V power supply QoS 4 classes, priorisation (IEEE 802.1D/p), VLAN (IEEE 802.1Q), multicast (IGMP snoo- ping/querier), multicast detection unknown mul- ticast, broadcast limiter, fast aging
Industrial Profiles	EtherNet/IP, PROFINET, configuration and diagnostic via automation software tools like e.g. STEP7, or Control Logix	EtherNet/IP and PROFINET compatibel, confi- guration and diagnostic via automation softward tools like e.g. STEP7, or Control Logix
Realtime Flow control	SNTP server, realtime clock with energy buffer Flow control 802.3x, port priority 802.1D/p, priority (TOS/DIFFSERV), prio (MAC/IP), prio mapping (TOS Layer2), traffic shaping (unicast, multicast, broadcast) ingress / egress	SNTP server Flow Control 802.3x, Port Priority 802.1D/p, Priority (TOS/DIFFSERV)
Ambient conditions	47.9 years (MII -HDBK-217E)	52.6 years (MIL-HDRK 2175)
MTBF	47.9 years (MIL-HDBK-217F)	52.6 years (MIL-HDBK-217F)

Туре	RS30-0802O6O6SDAPHH04.0.	RS30-0802OOZZSDAEHH04.0.
Order No.	943 434-032	RS30-0802OOZZSDAEHH04.0.
	10 port Gigabit/Fast Ethernet-switch (2 x GE, 8 x FE), managed, Software Layer 2 Professional, for DIN rail store-and-forward-switching, fanless design	10 port Gigabit/Fast Ethernet-switch (2 x GE, 8 x FE), managed, Software Layer 2 Enhanced, for DIN rail store-and-forward-switching, fanles design
Product description Port type and quantity	10 ports in total, 2 Gigabit Ethernet Ports; 1. Uplink: Gigabit SFP-Slot; 2. Uplink: Gigabit SFP-Slot, 8 standard 10/100 BASE TX, RJ45	10 ports in total, 2 Gigabit Ethernet ports; 1. Uplink: 2 x Gigabit/Fast Ethernet SFP slot; 2. Uplink: 2 x Fast Ethernet SFP slot, 6 x standard 10/100 BASE TX, RJ45
<b>Network size - length of cable</b> Multimode fiber (MM) 50/125 μm	cf. SFP module M-SFP-SX/LC and M-SFP- LX/LC	cf. SFP module M-SFP-SX/LC and M-SFP- LX/LC
Multimode fiber (MM) 62.5/125 μm	cf. SFP module M-SFP-SX/LC and M-SFP- LX/LC	cf. SFP LWL modul M-SFP-SX/LC and M-SFP LX/LC
Single mode fiber (SM) 9/125 µm Single mode fiber (LH) 9/125 µm (long haul transceiver)	cf. SFP module M-SFP-LX/LC cf. SFP module M-SFP-LH/LC and M-SFP-LX+/LC	cf. SFP LWL modul M-SFP-LX/LC cf. SFP LWL modul M-SFP-LH/LC and M-SFP LH+/LC
Power requirements	EAT/EO	ETT#/EO
Current consumption at 24 V DC Current consumption at 48 V DC Power output in Btu (IT) h	320 mA 172 mA 26.3	294 mA 158 mA 24.3
Software		
Diagnostics  Configuration	LEDs, log-file, syslog, signal contact, RMON, port mirroring, topology discovery 802.1AB, cable diagnostic (TX), disable learning Comand line interface (CLI), TELNET, BootP,	LEDs, log-file, syslog, signal contact, RMON, port mirroring, topology discovery 802.1AB, disable learning Comand line interface (CLI), TELNET, BootP,
Oomigaration	DHCP, DHCP option 82, HIDiscovery, auto-configuration adapter (ACD11, ACA21-USB), Watchdog configuration; from Release 4.1: integrated DHCP server	DHCP, DHCP option 82, HIDiscovery, auto-cor figuration adapter (ACD11, ACA21-USB), Watchdog configuration
Security	Port security (IP and MAC), SNMP V3, SSH, authentication (802.1x)	Port security (IP and MAC), SNMP V3 (no encryption)
Redundancy functions	HIPER-ring (ring structure), MRP (IEC-ring functionality), (Release 4.0: RSTP 802.1w, Release 4.1: RSTP 802.1D-2004), redundant network/ring coupling, dual homing, link aggregation, redundant 24 V power supply	HIPER-ring (ring structure), MRP (IEC-ring functionality), (Release 4.0: RSTP 802.1w, Release 4.1: RSTP 802.1D-2004), redundant network/ring coupling, dual homing, redundant 24 V power supply
Filter	QoS 4 classes, priorisation (IEEE 802.1D/p), VLAN (IEEE 802.1Q), multicast (IGMP snoo- ping/querier), multicast detection unknown mul- ticast, broadcast-, unicast-, multicast limiter, fast aging, GMRP IEEE 802.1D	QoS 4 classes, priorisation (IEEE 802.1D/p), VLAN (IEEE 802.1Q), multicast (IGMP snoo- ping/querier), multicast detection unknown mu ticast, broadcast limiter, fast aging
Industrial Profiles	EtherNet/IP, PROFINET, configuration and diagnostic via automation software tools like e.g.	EtherNet/IP and PROFINET compatibel, configuration and diagnostic via automation softwa
Realtime Flow control	STEP7, or Control Logix SNTP server, realtime clock with energy buffer Flow control 802.3x, port priority 802.1D/p, priority (TOS/DIFFSERV), prio (MAC/IP), prio mapping (TOS Layer2), traffic shaping (unicast, multicast, broadcast) ingress / egress	tools like e.g. STEP7, or Control Logix SNTP server Flow Control 802.3x, Port Priority 802.1D/p, Priority (TOS/DIFFSERV)
Ambient conditions	. 5	
MTBF	47.9 years (MIL-HDBK-217F)	

### OpenRail System Compact > Switches Software Release 4.0

Туре	RS30-1602T1T1SDAEHH04.0.
Order No.	943 434-033
	18 port Gigabit/Fast Ethernet-switch (2 x GE, 16 x FE), managed, Software Layer 2 Enhanced, for DIN rail store-and-forward-switching, fanless design
Product description Port type and quantity	18 ports in total, 2 Gigabit Ethernet Ports; 1. Uplink: 10/1000BASE-TX, RJ45; 2. Uplink: 10/1000BASE-TX, RJ45, 16 standard 10/100 BASE TX, RJ45
More Interfaces Power supply/signaling contact V.24 interface USB interface	1 x plug-in terminal block, 6-pin 1 x RJ11 socket 1 x to connect auto-configuration adapter ACA21-USB
Network size - length of cable Twisted pair (TP) Multimode fiber (MM) 50/125 μm Multimode fiber (MM) 62.5/125 μm Single mode fiber (SM) 9/125 μm Single mode fiber (LH) 9/125 μm (long haul transceiver)	0 - 100 m
Network size - cascadibility Line - / star topology Ring structure (HIPER-Ring) quantity switches	any 50 (reconfiguration time < 0.3 sec.)
Power requirements Operating voltage Current consumption at 24 V DC Current consumption at 48 V DC Power output in Btu (IT) h	12/24/48 V DC (9,6-60) V and 24 V AC (18-30) V (redundant) 542 mA 271 mA 44.4
Software Management Diagnostics Configuration Security Redundancy functions Filter Industrial Profiles Realtime Flow control Presettings	Serial interface, web-interface, SNMP V1/V2, HiVision file transfer SW HTTP/TFTP LEDs, log-file, syslog, signal contact, RMON, port mirroring, topology discovery 802.1AB, disable learning Comand line interface (CLI), TELNET, BootP, DHCP, DHCP option 82, HIDiscovery, auto-configuration adapter (ACD11, ACA21-USB), Watchdog configuration Port security (IP and MAC), SNMP V3 (no encryption) HIPER-ring (ring structure), MRP (IEC-ring functionality), (Release 4.0: RSTP 802.1w, Release 4.1: RSTP 802.1D-2004), redundant network/ring coupling, dual homing, redundant 24 V power supply QoS 4 classes, priorisation (IEEE 802.1D/p), VLAN (IEEE 802.1Q), multicast (IGMP snooping/querier), multicast detection unknown multicast, broadcast limiter, fast aging EtherNet/IP and PROFINET compatibel, configuration and diagnostic via automation software tools like e.g. STEP7, or Control Logix SNTP server Flow Control 802.3x, Port Priority 802.1D/p, Priority (TOS/DIFFSERV) Standard
Ambient conditions Operating temperature Storage/transport temperature Relative humidity (non-condensing) MTBF Protective paint on PCB  Mechanical construction Dimensions (W x H x D)	0° to +60°C -40° to +70°C 10% to 95% 39.6 years (MIL-HDBK-217F)
Mounting Weight Protection class	DIN Rail 600 g IP20
Mechanical stability IEC 60068-2-27 shock IEC 60068-2-6 vibration	15 g, 11 ms duration, 18 schocks 1 mm, 2 Hz - 13.2 Hz, 90 min.; 0.7g, 13,2 Hz - 100 Hz, 90 min.; 3.5 mm, 3 Hz - 9 Hz, 10 cycles, 1 octave/min.; 1g, 9 Hz - 150 Hz, 10 cycles, 1 octave/min.
EMC interference immunity EN 61000-4-2 electrostatic discharge (ESD) EN 61000-4-3 electromagnetic field EN 61000-4-4 fast transients (burst) EN 61000-4-5 surge voltage EN 61000-4-6 conducted immunity	6 kV contact discharge, 8kV air discharge 10 V/m (80 - 1000 MHz) 2 kV power line, 1 kV data line power line: 2kV (line/earth), 1kV (line/line), 1kV data line 3 V (10 kHz - 150 kHz), 10 V (150 kHz - 80 MHz)
EMC emitted immunity FCC CFR47 Part 15 EN 55022	FCC CFR47 Part 15 EN 55022 Class A
Approvals Safety of industrial control equipment Hazardous locations Germanischer Lloyd Substation Railway norm	cUL 508 cUL 1604 Class1 Div 2 - -

Туре	RS30-1602T1T1SDAPHH04.0.	RS30-1602O6O6SDAEHH04.0.
Order No.	943 434-034	943 434-035
	18 port Gigabit/Fast Ethernet-switch (2 x GE, 16 x FE), managed, Software Layer 2 Professional, for DIN rail store-and-forward- switching, fanless design	18 port Gigabit/Fast Ethernet-switch (2 x GE, 16 x FE), managed, Software Layer 2 Enhanced, for DIN rail store-and-forward-switching, fanless design
Product description Port type and quantity	18 ports in total, 2 Gigabit Ethernet Ports; 1. Uplink: 10/1000BASE-TX, RJ45; 2. Uplink: 10/1000BASE-TX, RJ45, 16 standard 10/100 BASE TX, RJ45	18 ports in total, 2 Gigabit Ethernet Ports; 1. Uplink: Gigabit SFP-Slot; 2. Uplink: Gigabit SFP-Slot, 16 standard 10/100 BASE TX, RJ45
Network size - length of cable		
Twisted pair (TP) Multimode fiber (MM) 50/125 µm  Multimode fiber (MM) 62.5/125 µm  Single mode fiber (SM) 9/125 µm	0 - 100 m	cf. SFP module M-SFP-SX/LC and M-SFP- LX/LC cf. SFP module M-SFP-SX/LC and M-SFP- LX/LC cf. SFP module M-SFP-LX/LC
Single mode fiber (LH) 9/125 µm (long haul transceiver)		cf. SFP module M-SFP-LH/LC and M-SFP- LX+/LC
Power requirements		
Current consumption at 24 V DC Current consumption at 48 V DC	542 mA 271 mA	516 mA 257 mA
Power output in Btu (IT) h	44.4	42.4
Software		
Diagnostics Configuration	LEDs, log-file, syslog, signal contact, RMON, port mirroring, topology discovery 802.1AB, cable diagnostic (TX), disable learning Comand line interface (CLI), TELNET, BootP, DHCP, DHCP option 82, HIDiscovery, auto-configuration adapter (ACD11, ACA21-USB), Watchdog configuration; from Release 4.1: integrated DHCP server	LEDs, log-file, syslog, signal contact, RMON, port mirroring, topology discovery 802.1AB, di able learning Comand line interface (CLI), TELNET, BootP, DHCP, DHCP option 82, HIDiscovery, auto-corfiguration adapter (ACD11, ACA21-USB), Watchdog configuration
Security	Port security (IP and MAC), SNMP V3, SSH,	Port security (IP and MAC), SNMP V3 (no
Redundancy functions	authentication (802.1x) HIPER-ring (ring structure), MRP (IEC-ring functionality), (Release 4.0: RSTP 802.1w, Release 4.1: RSTP 802.1D-2004), redundant network/ring coupling, dual homing, link aggregation, redundant 24 V power supply	encryption) HIPER-ring (ring structure), MRP (IEC-ring functionality), (Release 4.0: RSTP 802.1w, Release 4.1: RSTP 802.1D-2004), redundant network/ring coupling, dual homing, redundan 24 V power supply
Filter	QoS 4 classes, priorisation (IEEE 802.1D/p), VLAN (IEEE 802.1Q), multicast (IGMP snoo- ping/querier), multicast detection unknown mul- ticast, broadcast-, unicast-, multicast limiter, fast aging, GMRP IEEE 802.1D	QoS 4 classes, priorisation (IEEE 802.1D/p), VLAN (IEEE 802.1Q), multicast (IGMP snooping/querier), multicast detection unknown muticast, broadcast limiter, fast aging
Industrial Profiles	EtherNet/IP, PROFINET, configuration and diagnostic via automation software tools like e.g. STEP7, or Control Logix	EtherNet/IP and PROFINET compatibel, confi- guration and diagnostic via automation softwa tools like e.g. STEP7, or Control Logix
Realtime Flow control	SNTP server, realtime clock with energy buffer Flow control 802.3x, port priority 802.1D/p, priority (TOS/DIFFSERV), prio (MAC/IP), prio mapping (TOS Layer2), traffic shaping (unicast,	SNTP server Flow Control 802.3x, Port Priority 802.1D/p, Priority (TOS/DIFFSERV)
Ambient conditions	multicast, broadcast) ingress / egress	

Туре	RS30-1602O6O6SDAPHH04.0.
Order No.	943 434-036
	18 port Gigabit/Fast Ethernet-switch (2 x GE, 16 x FE), managed, Software Layer 2 Professional, for DIN rail store-and-forward-switching, fanless design
Product description Port type and quantity	18 ports in total, 2 Gigabit Ethernet Ports; 1. Uplink: Gigabit SFP-Slot; 2. Uplink: Gigabit SFP-Slot, 16 standard 10/100 BASE TX, RJ45
Network size - length of cable	of OED was did M OED OV/I O and M OED
Multimode fiber (MM) 50/125 μm	cf. SFP module M-SFP-SX/LC and M-SFP- LX/LC
Multimode fiber (MM) 62.5/125 μm	cf. SFP module M-SFP-SX/LC and M-SFP- LX/LC
Single mode fiber (SM) 9/125 µm	cf. SFP module M-SFP-LX/LC
Single mode fiber (LH) 9/125 µm (long haul	cf. SFP module M-SFP-LH/LC and M-SFP-
transceiver)	LX+/LC
Power requirements Current consumption at 24 V DC Current consumption at 48 V DC Power output in Btu (IT) h	516 mA 257 mA 42.4
Software	
Diagnostics  Configuration	LEDs, log-file, syslog, signal contact, RMON, port mirroring, topology discovery 802.1AB, cable diagnostic (TX), disable learning Comand line interface (CLI), TELNET, BootP, DHCP, DHCP option 82, HIDiscovery, auto-configuration adapter (ACD11, ACA21-USB), Watchdog configuration; from Release 4.1: integrated DHCP server
Security	Port security (IP and MAC), SNMP V3, SSH, authentication (802.1x)
Redundancy functions	HIPER-ring (ring structure), MRP (IEC-ring functionality), (Release 4.0: RSTP 802.1w, Release 4.1: RSTP 802.1D-2004), redundant network/ring coupling, dual homing, link aggregation, redundant 24 V power supply
Filter	QoS 4 classes, priorisation (IEEE 802.1D/p), VLAN (IEEE 802.1Q), multicast (IGMP snoo- ping/querier), multicast detection unknown mul- ticast, broadcast-, unicast-, multicast limiter, fast aging, GMRP IEEE 802.1D
Industrial Profiles	EtherNet/IP, PROFINET, configuration and diagnostic via automation software tools like e.g. STEP7, or Control Logix
Realtime Flow control	SNTP server, realtime clock with energy buffer Flow control 802.3x, port priority 802.1D/p, priority (TOS/DIFFSERV), prio (MAC/IP), prio mapping (TOS Layer2), traffic shaping (unicast, multicast, broadcast) ingress / egress
Ambient conditions	
MTBF	36.9 years (MIL-HDBK-217F)

### OpenRail System Compact > Switches Software Release 4.0

Туре	RS30-2402T1T1SDAEHH04.0.
Order No.	943 434-037
	26 port Gigabit/Fast Ethernet-switch (2 x GE, 24 x FE), managed, Software Layer 2 Enhanced, for DIN rail store-and-forward-switching, fanless design
Product description	
Port type and quantity	26 ports in total, 2 Gigabit Ethernet Ports; 1. Uplink: 10/1000BASE-TX, RJ45; 2. Uplink: 10/1000BASE-TX, RJ45, 24 standard 10/100 BASE TX, RJ45
More Interfaces	1 v plus in terminal block 6 pin
Power supply/signaling contact V.24 interface	1 x plug-in terminal block, 6-pin 1 x RJ11 socket
USB interface	1 x to connect auto-configuration adapter ACA21-USB
Network size - length of cable	
Twisted pair (TP) Multimode fiber (MM) 50/125 µm Multimode fiber (MM) 62.5/125 µm Single mode fiber (SM) 9/125 µm Single mode fiber (LH) 9/125 µm (long haul transceiver)	0 - 100 m
Network size - cascadibility	
Line - / star topology Ring structure (HIPER-Ring) quantity switches	any 50 (reconfiguration time < 0.3 sec.)
Power requirements	oo (recorningaritation time < 0.0 see.)
Operating voltage	12/24/48 V DC (9,6-60) V and 24 V AC (18-30) V (redundant)
Current consumption at 24 V DC	654 mA
Current consumption at 48 V DC	327 mA 53.6
Power output in Btu (IT) h Software	55.0
Management Diagnostics	Serial interface, web-interface, SNMP V1/V2, HiVision file transfer SW HTTP/TFTP LEDs, log-file, syslog, signal contact, RMON, port mirroring, topology discovery 802.1AB, disable learning
Configuration Security Redundancy functions	Comand line interface (CLI), TELNET, BootP, DHCP, DHCP option 82, HIDiscovery, auto-configuration adapter (ACD11, ACA21-USB), Watchdog configuration Port security (IP and MAC), SNMP V3 (no encryption) HIPER-ring (ring structure), MRP (IEC-ring functionality), (Release 4.0: RSTP 802.1w, Release 4.1: RSTP 802.1D-2004), redundant network/ring coupling, dual homing, redundant 24 V power supply
Filter Industrial Profiles	QoS 4 classes, priorisation (IEEE 802.1D/p), VLAN (IEEE 802.1Q), multicast (IGMP snooping/querie multicast detection unknown multicast, broadcast limiter, fast aging EtherNet/IP and PROFINET compatibel, configuration and diagnostic via automation software tools like e.g. STEP7, or Control Logix
Realtime	SNTP server
Flow control	Flow Control 802.3x, Port Priority 802.1D/p, Priority (TOS/DIFFSERV)
Presettings Ambient conditions	Standard
Operating temperature Storage/transport temperature Relative humidity (non-condensing) MTBF	0° to +60°C -40° to +70°C 10% to 95% 33.5 years (MIL-HDBK-217F)
Protective paint on PCB	•
Mechanical construction Dimensions (W x H x D)	110 x 131 x 111
Mounting	DIN Rail
Weight	650 g
Protection class	IP20
Mechanical stability IEC 60068-2-27 shock IEC 60068-2-6 vibration	15 g, 11 ms duration, 18 schocks 1 mm, 2 Hz - 13.2 Hz, 90 min.; 0.7g, 13,2 Hz - 100 Hz, 90 min.; 3.5 mm, 3 Hz - 9 Hz, 10 cycles, 1 octave/min.; 1g, 9 Hz - 150 Hz, 10 cycles, 1 octave/min.
EMC interference immunity EN 61000-4-2 electrostatic discharge (ESD) EN 61000-4-3 electromagnetic field EN 61000-4-4 fast transients (burst) EN 61000-4-5 surge voltage EN 61000-4-6 conducted immunity	6 kV contact discharge, 8kV air discharge 10 V/m (80 - 1000 MHz) 2 kV power line, 1 kV data line power line: 2kV (line/earth), 1kV (line/line), 1kV data line 3 V (10 kHz - 150 kHz), 10 V (150 kHz - 80 MHz)
EMC emitted immunity FCC CFR47 Part 15 EN 55022	FCC CFR47 Part 15 EN 55022 Class A
Approvals Safety of industrial control equipment Hazardous locations Gormanischer Lloyd	cUL 508 cUL 1604 Class1 Div 2
Germanischer Lloyd	-
Substation	



Туре	RS30-2402T1T1SDAPHH04.0.	RS30-2402O6O6SDAEHH04.0.	
Order No.	943 434-038	943 434-039	
	26 port Gigabit/Fast Ethernet-switch (2 x GE, 24 x FE), managed, Software Layer 2 Professional, for DIN rail store-and-forward-switching, fanless design	26 port Gigabit/Fast Ethernet-switch (2 x GE, 24 x FE), managed, Software Layer 2 Enhanced, for DIN rail store-and-forward-switching, fanless design	
Product description Port type and quantity	26 ports in total, 2 Gigabit Ethernet Ports; 1. Uplink: 10/1000BASE-TX, RJ45; 2. Uplink: 10/1000BASE-TX, RJ45, 24 standard 10/100 BASE TX, RJ45	26 ports in total, 2 Gigabit Ethernet Ports; 1. Uplink: Gigabit SFP-Slot; 2. Uplink: Gigabit SFP-Slot, 24 standard 10/100 BASE TX, RJ45	
Network size - length of cable Twisted pair (TP) Multimode fiber (MM) 50/125 µm  Multimode fiber (MM) 62.5/125 µm  Single mode fiber (SM) 9/125 µm  Single mode fiber (LH) 9/125 µm (long haul transceiver)	0 - 100 m	cf. SFP module M-SFP-SX/LC and M-SFP- LX/LC cf. SFP module M-SFP-SX/LC and M-SFP- LX/LC cf. SFP module M-SFP-LX/LC cf. SFP module M-SFP-LH/LC and M-SFP- LX+/LC	
Power requirements Current consumption at 24 V DC Current consumption at 48 V DC Power output in Btu (IT) h	654 mA 327 mA 53.6	628 mA 313 mA 51.6	
Software Diagnostics Configuration	LEDs, log-file, syslog, signal contact, RMON, port mirroring, topology discovery 802.1AB, cable diagnostic (TX), disable learning Comand line interface (CLI), TELNET, BootP, DHCP, DHCP option 82, HIDiscovery, auto-configuration adapter (ACD11, ACA21-USB), Watchdog configuration; from Release 4.1: interview.	LEDs, log-file, syslog, signal contact, RMON, port mirroring, topology discovery 802.1AB, disable learning Comand line interface (CLI), TELNET, BootP, DHCP, DHCP option 82, HIDiscovery, auto-configuration adapter (ACD11, ACA21-USB), Watchdog configuration	
Security Redundancy functions	grated DHCP server Port security (IP and MAC), SNMP V3, SSH, authentication (802.1x) HIPER-ring (ring structure), MRP (IEC-ring functionality), (Release 4.0: RSTP 802.1w, Release 4.1: RSTP 802.1D-2004), redundant network/ring coupling, dual homing, link aggre-	Port security (IP and MAC), SNMP V3 (no encryption) HIPER-ring (ring structure), MRP (IEC-ring functionality), (Release 4.0: RSTP 802.1w, Release 4.1: RSTP 802.1D-2004), redundant network/ring coupling, dual homing, redundant	
Filter	gation, redundant 24 V power supply QoS 4 classes, priorisation (IEEE 802.1D/p), VLAN (IEEE 802.1Q), multicast (IGMP snoo- ping/querier), multicast detection unknown mul- ticast, broadcast-, unicast-, multicast limiter, fact eging, CMPD IEEE 802.1D.	24 V power supply QoS 4 classes, priorisation (IEEE 802.1D/p), VLAN (IEEE 802.1Q), multicast (IGMP snoo- ping/querier), multicast detection unknown mu ticast, broadcast limiter, fast aging	
Industrial Profiles	fast aging, GMRP IEEE 802.1D EtherNet/IP, PROFINET, configuration and diagnostic via automation software tools like e.g. STEP7, or Control Logix	EtherNet/IP and PROFINET compatibel, configuration and diagnostic via automation softwa tools like e.g. STEP7, or Control Logix	
		ONTD	
Realtime Flow control  Ambient conditions	SNTP server, realtime clock with energy buffer Flow control 802.3x, port priority 802.1D/p, priority (TOS/DIFFSERV), prio (MAC/IP), prio mapping (TOS Layer2), traffic shaping (unicast, multicast, broadcast) ingress / egress	SNTP server Flow Control 802.3x, Port Priority 802.1D/p, Priority (TOS/DIFFSERV)	



Туре	RS30-2402O6O6SDAPHH04.0.
Order No.	943 434-040
	26 port Gigabit/Fast Ethernet-switch (2 x GE, 24 x FE), managed, Software Layer 2 Professional, for DIN rail store-and-forward-switching, fanless design
Product description Port type and quantity	26 ports in total, 2 Gigabit Ethernet Ports; 1. Uplink: Gigabit SFP-Slot; 2. Uplink: Gigabit SFP-Slot, 24 standard 10/100 BASE TX, RJ45
Network size - length of cable	. ,
Multimode fiber (MM) 50/125 μm	cf. SFP module M-SFP-SX/LC and M-SFP-LX/LC
Multimode fiber (MM) 62.5/125 μm	cf. SFP module M-SFP-SX/LC and M-SFP- LX/LC
Single mode fiber (SM) 9/125 µm Single mode fiber (LH) 9/125 µm (long haul	cf. SFP module M-SFP-LX/LC cf. SFP module M-SFP-LH/LC and M-SFP-
transceiver)	LX+/LC
Power requirements Current consumption at 24 V DC Current consumption at 48 V DC Power output in Btu (IT) h	628 mA 313 mA 51.6
Software	
Diagnostics  Configuration	LEDs, log-file, syslog, signal contact, RMON, port mirroring, topology discovery 802.1AB, cable diagnostic (TX), disable learning Comand line interface (CLI), TELNET, BootP, DHCP, DHCP option 82, HIDiscovery, auto-configuration adapter (ACD11, ACA21-USB), Watchdog configuration; from Release 4.1: integrated DHCP server
Security	Port security (IP and MAC), SNMP V3, SSH, authentication (802.1x)
Redundancy functions	HIPER-ring (ring structure), MRP (IEC-ring functionality), (Release 4.0: RSTP 802.1w, Release 4.1: RSTP 802.1D-2004), redundant network/ring coupling, dual homing, link aggregation, redundant 24 V power supply
Filter	QoS 4 classes, priorisation (IEEE 802.1D/p), VLAN (IEEE 802.1Q), multicast (IGMP snooping/querier), multicast detection unknown multicast, broadcast-, unicast-, multicast limiter, fast aging, GMRP IEEE 802.1D
Industrial Profiles	EtherNet/IP, PROFINET, configuration and diagnostic via automation software tools like e.g. STEP7, or Control Logix
Realtime Flow control	SNTP server, realtime clock with energy buffer Flow control 802.3x, port priority 802.1D/p, priority (TOS/DIFFSERV), prio (MAC/IP), prio mapping (TOS Layer2), traffic shaping (unicast, multicast, broadcast) ingress / egress
Ambient conditions MTBF	31.5 years (MIL-HDBK-217F)





### **Built to take the punishment:**

The rugged new rail switches.



- Extremely high EMV immunity
- Shock and vibration protection
- Modular design for maximum versatility
- Extended temperature range:
   -40° C up to +85° C
- Compact design with metal housing
- Simple, user-friendly ring configuration

The new Hirschmann™ rail switches deliver excellent performance in substations and any other applications and environments where there is a need for extremely rugged DIN rail switches. The new Hirschmann™ family is the solution of choice whenever rugged design, long-term reliability and very good EMI immunity are required to withstand extreme operating conditions such as temperature, shock and

vibration. The range of applications includes marine systems, transportation automation and extremely harsh industrial environments. The new rugged rail switches cover the entire spectrum from stand-alone solutions, with models ranging from the 8-port TX to the 10-port full fiber switch, to complete ruggedized solutions.



### Accessories

for this family you can find on the following pages: Transceiver Page 212 System Accessories Page 220

User configuratio with the Openion System  extending a system of the Configuration of the Con			
man out that is well and the			
はから	Holel		
	RSR20 Rail-SoftchRhygel Fast-Ethernet RSR30 Rail-SoftchRhygel Glydub-Ethernet Uplink ports		
00	Ris & Elliente by oaks		
	DS 6x 100 mbps Bitrement	08	8x100 mbps Bilemet
	07 7x 100 inlips Bitienet	00	3x100 mbps Bilemet
02	Posts Myniff Effound		
	00 0x 1000 intops Ethernet 02 2x 100 intops Ethernet	0.8	8x1000 into a Ethernet
82	Uplinds Poats		
	CC 2x Combo Port Gignlift Ethenert	07	Country Port Gigabit-Etiennet
	OO 2x SFP-Slot Glyalift-Effrencet	œ	SEP-Stot Gignlift Editoriet
	TT 2x Tolisto-FP atr (Tx)/R-M6	T1	Teliste i- Pair (Tx) / RJ-46
	RTR1 2x Rhifthnoile FA 80 JJ 2x Rhifthnoile FA RTTR J	RTE RTB	RhiftinoleFX 80 RhiftinoleFX RTRJ
	IIII 2x Rhitthnoile FX 8T	R14	RidinoleFXST
	W 2x Singlemorie FX 80	82	Single-noteFX SC
	UU 2x Shiphenorie FX ST	84	Single-noteFXST
	LL 2x Singlemorie Long Hand FX 80	L2	Single note Long Hant FX 80
	66 2x Singlemorie Long Hand +FX 80 (200 lan)	92	Single-note Long HartHFX 90 (200 km)
	ZZ 2x SFP-Skot (100 inlips)	ZØ	SEP-Stat () 00 inteps)
H2	Upfinds Posit 2		
	ZZ	R74	Ridino le FX ST
	07 ComboPort Glynbit-Ethernet	82	Single note FX 80
	OS SFP-Skot Glynist-Etiennet	84	Single note: FX ST
	T1 Telebral Pair (Tx) VR J4S R12 Rhitthroute FX 80	LE GE	Single-novieLong Hamil FX SC Single-novieLong Hamil-FX SC (200 lan)
	RIS RINKEROUSE FX RTTR-J	28	SEP-Stot () III (nulpe)
TI	Resembling goals		
	T1 Telebel-Pair (Tx)/RJ46	Ze	SEP-Slot () III inteps)
			W. W. Carrey
U	There is the same		
	S Standard D'Cupto +6D'C		
	U Extension -40° Cup to +85° C F Extension -40° Cup to +85° Clustusies Confo	nnai Coathy	
c	Mollinge sampe 1		
•	C 24/98/AIS VDC	К	80/120/250 VDC mail 11 0/280 VAC
			CONTROL OF THE PROPERTY
c	No Marjo sarrijo 2		
	3 lifet assemble l c 24/86/46 VDC	К	80 H 20 AS 0 VD C WAT 11 0V 28 0 VAC
•	Approats		
-	H ## ##USD8,GL,IB0 81850; IEEE 1818; BI 50121		
P	SO Exercises section		
•	P Professional		
	Configuration		
-	H Hir estargana		
• ***	•BI-typ		
	H Hirstingen		
DQD.	Politicano solbaro		
	D4.D. Software release	XX.X	Het est 3 off terme Referee
Conjuitory (Bh) Cylinial	Bijoyamanine kolik sanihuneyam iyenilali saliki aksa		reforming your Justil Sections in the delec-
	miled with another recent extentions have after recognitional arrangement of the		



### RSR > Switches Release 4.0

RSR > Switches Release 4.0	
Туре	RSR20-0800T1T1T1UK9HPHH04.0.
Order No.	RSR20-0800T1T1T1UK9HPHH04.0.
	8 port Fast Ethernet Switch, managed, Software Layer 2 Professional, for DIN rail, store-and-forward-switching, fanless design
Product description Port type and quantity	8 ports in total, 8 x FE; 1. Uplink: 10/100BASE-TX, RJ45; 2. Uplink: 10/100BASE-TX, RJ45; 6 x 10/100BASE TX, RJ45
More Interfaces Power supply/signaling contact V.24 interface USB interface	Power supply 1: 1 x plug-in terminal block 3-pin 1 x plug-in terminal block 2-pin; 1 x RJ11 socket 1 x to connect auto-configuration adapter ACA21-USB
Network size - length of cable Twisted pair (TP) Multimode fiber (MM) 50/125 μm Multimode fiber (MM) 62.5/125 μm Single mode fiber (SM) 9/125 μm Single mode fiber (LH) 9/125 μm (long haul transceiver)	0 - 100m - - - -
Network size - cascadibility Line - / star topology Ring structure (HIPER-Ring) quantity switches Rekonfiguration time	any > 100 < 10ms (10 switches), < 30ms (50 switches), < 40ms (100 switches), < 60ms (200 switches)
Power requirements Operating voltage  Power output in Btu (IT) h Power consumption	Power supply 1: 60/120/250 VDC (48-320)V and 110/230 VAC (90-265)V, Power supply 2: not assembled 41 mA 10 W
Software	10 W
Management Diagnostics  Configuration  Security Redundancy functions	Serial interface, web-interface, SNMP V1/V2, HiVision file transfer SW HTTP/TFTP LEDs, log-file, syslog, signal contact, RMON (statistic, history, alarms, events), port mirroring, topology discovery 802.1AB, cable diagnostic Comand line interface (CLI), TELNET, BootP, DHCP, DHCP option 82, HIDiscovery, auto-configuration adapter (ACD11, ACA21-USB), Watchdog configuration; from Release 4.1: integrated DHCP server Port Security (IP und MAC), SNMP V3, SSH, Authentication (802.1x) HIPER-ring (ring structure), MRP (IEC-ring functionality), (Release 4.0: RSTP 802.1w, Release 4.1: RSTP 802.1D-2004), redundant network/ring coupling, dual homing, link aggregation, redundant 24 V power supply
Filter  Realtime Flow control  Industrial Profiles	QoS 4 Klassen, Portpriorisierung (IEEE 802.1D/p), VLAN (IEEE 802.1Q), shared VLAN learning, Multicast (IGMP Snooping/Querier), Multicast Detection unknown Multicast, Broadcastlimiter, Fast Aging, Multicast GMRP IEEE 802.1D  SNTP server, realtime clock with energy buffer Flow Control 802.3x, Port Priority 802.1D/p, Priority (TOS/DIFFSERV), Prio (MAC/IP), Prio Mapping (TOS Layer2), Traffic Shaping (Unicast, Multicast, Broadcast) Ingress / Egress EtherNet/IP, PROFINET compatible, configuration and diagnostic via automation software tools like e.g. STEP7, or Control Logix
Ambient conditions Operating temperature + Storage/transport temperature Relative humidity (non-condensing)	-40° to +85°C 10% to 95%
Mechanical construction Dimensions (W x H x D) Mounting Weight Protection class	120 x 137 x 115 DIN Rail appr. 1kg IP30
Mechanical stability IEC 60068-2-27 shock IEC 60068-2-6 vibration	15 g, 11 ms Dauer, 18 Schocks 1 mm, 2 Hz - 13,2 Hz, 90 min.; 0,7g, 13,2 Hz - 100 Hz, 90 min.; 3,5 mm, 3 Hz - 9 Hz, 10 cycles, 1 octave/min.; 1g, 9 Hz - 150 Hz, 10 Zyklen, 1 Oktave/min.
EMC interference immunity EN 61000-4-2 electrostatic discharge (ESD) EN 61000-4-3 electromagnetic field EN 61000-4-4 fast transients (burst) EN 61000-4-5 surge voltage EN 61000-4-6 conducted immunity EMC emitted immunity	8 kV contact discharge, 15 kV air discharge 35 V/m (80 - 2700 MHz); 1kHz, 80% AM 4 kV power line, 4 kV data line power line: 2 kV (line/earth), 1 kV (line/line), 1 kV data line IEEE1613: power line 5kV (line/earth) 3 V (10 kHz - 150 kHz), 10 V (150 kHz - 80 MHz)
FCC CFR47 Part 15 EN 55022	FCC CFR47 Part 15 Class A EN 55022 Class A
Approvals Safety of industrial control equipment Hazardous locations Germanischer Lloyd Substation Railway norm Transportation	cUL 508 (pending) cUL 1604 Class1 Div 2 (pending) Germanischer Lloyd (pending) IEC 61850-3, IEEE 1613 EN 50121-4 NEMA TS2 (pending)

### Switches Release 4.0 > Versions

Туре	RSR20-0800M2M2T1UK9HPHH04.0.	RSR20-0900MMM2T1UK9HPHH04.0.
Order No.	RSR20-0800M2M2T1UK9HPHH04.0.	RSR20-0900MMM2T1UK9HPHH04.0.
	8 port Fast Ethernet Switch, managed, Software Layer 2 Professional, for DIN rail, store-and-for- ward-switching, fanless design	9 port Fast Ethernet Switch, managed, Software Layer 2 Professional, for DIN rail, store-and-for- ward-switching, fanless design
Product description Port type and quantity	8 ports in total, 8 x FE; 1. Uplink: 100BASE-FX, MM-SC; 2. Uplink: 100BASE-FX, MM-SC; 6 x 10/100BASE TX, RJ45	9 ports in total, 9 x FE; 1. Uplink: 2 x 100BASE-FX, MM-SC; 2. Uplink: 100BASE-FX, MM-SC; 6 x 10/100BASE TX, RJ45
Network size - length of cable Multimode fiber (MM) 50/125 μm Multimode fiber (MM) 62.5/125 μm	0 - 5000 m, 8 dB link budget at 1300 nm, A = 1 dB/km, 3 dB reserve, B = 800 MHz x km 0 - 5000 m, 8 dB link budget at 1300 nm, A = 1 dB/km, 3 dB reserve, B = 800 MHz x km	0 - 5000 m, 8 dB link budget at 1300 nm, A = 1 dB/km, 3 dB reserve, B = 800 MHz x km 0 - 5000 m, 8 dB link budget at 1300 nm, A = 1 dB/km, 3 dB reserve, B = 800 MHz x km
Single mode fiber (SM) 9/125 μm Single mode fiber (LH) 9/125 μm (long haul transceiver)	- -	- ' '
Power requirements Power output in Btu (IT) h Power consumption	47.8 mA 12 W	38.5 mA 14 W

Туре	RSR30-0603CCO7T1UK9HPHH04.0.	RSR30-0703OOO6T1UK9HPHH04.0.
Order No.	RSR30-0603CCO7T1UK9HPHH04.0.	RSR30-0703OOO6T1UK9HPHH04.0.
	9 port Gigabit/Fast Ethernet Switch, (3 x GE, 6 x FE), managed, Software Layer 2 Professional, for DIN rail, store-and-forward-switching, fanless design	10 port Gigabit/Fast Ethernet Switch, (3 x GE, 7 x FE), managed, Software Layer 2 Professional, for DIN rail, store-and-forward-switching, fanless design
Product description Port type and quantity	9 ports in total, 3 x GE, 6 x FE; 1. Uplink: 2 x Gigabit SFP-Combo Port; 2. Uplink: Gigabit SFP-Combo Port; 6 x 10/100BASE TX, RJ45	10 ports in total, 3 x GE, 7 x FE; 1. Uplink: 2 x Gigabit SFP-Slot; 2. Uplink: Gigabit SFP-Slot; 6 x 10/100BASE TX, RJ45
<b>Network size - length of cable</b> Multimode fiber (MM) 50/125 μm	cf. SFP LWL-Modul M-SFP-SX/LC and M-SFP-	cf. SFP LWL-Modul M-SFP-SX/LC and M-SFP-
Multimode fiber (MM) 62.5/125 μm	LX/LC cf. SFP LWL-Modul M-SFP-SX/LC and M-SFP- LX/LC	LX/LC cf. SFP LWL-Modul M-SFP-SX/LC and M-SFP-LX/LC
Single mode fiber (SM) 9/125 μm Single mode fiber (LH) 9/125 μm (long haul transceiver)	cf. SFP LWL-Modul M-SFP-LX/LC cf. SFP LWL-Modul M-SFP-LH/LC and M-SFP- LH+/LC	cf. SFP LWL-Modul M-SFP-LX/LC cf. SFP LWL-Modul M-SFP-LH/LC and M-SFP- LH+/LC
Power requirements Power output in Btu (IT) h Power consumption	51.2 mA 15 W	68.4 mA 20 W



### Modular, gigabit, managed, flexible, economical.

The MICE, all of our expertise in one switch.



- Modular from the 8-port Fast-Ethernet Layer 2 switch to the Layer 3 and Gigabit-capable 28-port switch.
- Future-safe extensions such as routing and security.
- Maximum network redundancy with HIPER-Ring, RSTP, Dual Homing and Link Aggregation.
- Maximum flexibility by Gigabit-SFP fiberoptic modules.
- Extended temperature ranges from -40° C up to +70° C.
- Very easy commissioning by HiDiscovery, autoconfiguration, autocrossing, VLAN, RSTP, SNTP and much more.
- Power over Ethernet (PoE) and IEEE1588 real time modules.
- Supported standards: 10BASE-T/-FL, 100BASE-TX/-FX and 1000BASE-TX/-SX.
- Connections for twisted pair, multimode or single mode LWL,
   PoF, HCS, AUI and M12 connectors.
- Heat dissipation via integrated cooling units.

Industrially compatible, flexible, economical and future-safe – you should never expect less from your Ethernet switches today. But more would be overdoing things: you want to put together the functions and connections tailor-made to meet your individual application. No problem for the intelligent MICE module system! The modular structure pays off especially in the long term: MICE Switches and media modules offer you maximum flexibility and are therefore perfectly prepared for the growing network demands of the future. The MICE components are integrated in the "OpenRail" concept and therefore offer tailor-made solutions for all applications. The structure also guarantees long-term availability.

Large labeling fields and smart functions such as autoconfiguration and autocrossing make commissioning a lot easier.

And like all Industrial Ethernet products from the world market leader Hirschmann, the members of our MICE product family can be snapped onto the DIN rail at the drop of a hat, can be supplied redundantly and support the HIPER-Ring. Because only systems which run around the clock can guarantee your success.



### Accessories

for this family you can find on the following pages: Transceiver Page 212 System Accessories Page 220





### Hirschmann™ Competence Center

For MICE products too, the Hirschmann™ Competence Center offers the appropriate consulting services in the network planning: **Network optimization check, risk reduction consulting, network technology evaluation and network baselining consulting.** Plus the following trainings: CP3d Industrial Backbone components in theory and practice, IMd Hirschmann™ in overview, CPUd Update Rail family and CB2d Industrial Ethernet II technology in detail. We also support you with certification testing, installation, configuration and pre-assembly as well as via our service hotline and later offer Advance Hardware Replacement and warranty extension.

### www.hicomcenter.com

### **G**::

### MICE > Switches

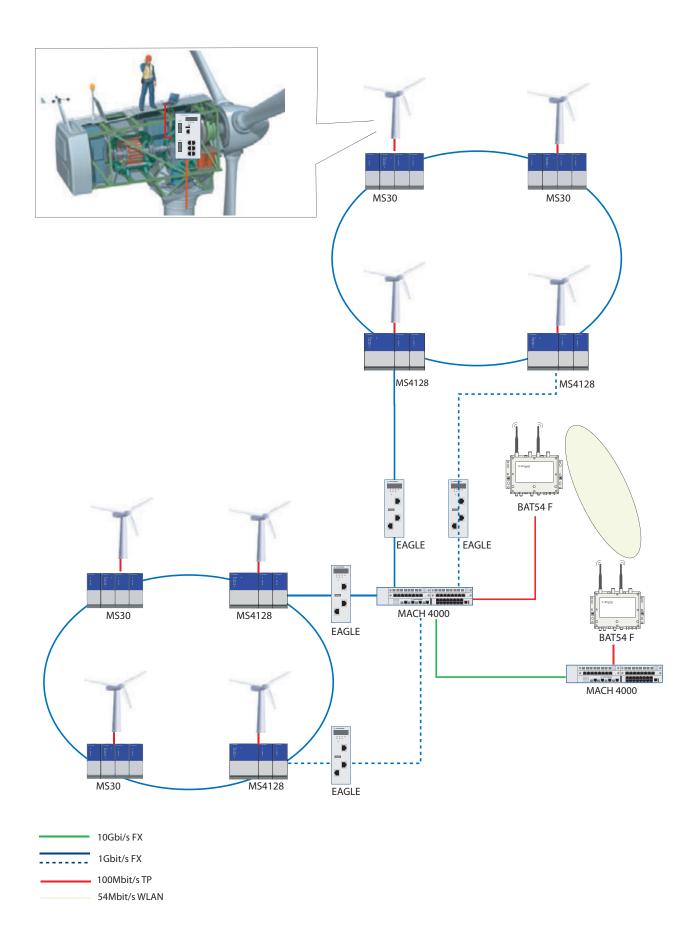
MICE > Switches	
Туре	MS4128-L2P
Order No.	943 009-101
	Power MICE, modular, managed Industrial Ethernet Switch, Layer 2 Switch with Software Professional. Ehternet (10 Mbit/s) and Fast-Ethernet (100 Mbit/s) and Gigabit-Ethernet (1000 Mbit/s)
Product description Port type and quantity	up to 28 ports above media modules practicable, 4 X 1000 BASE-SX with SFP modules or 4 x 10/100/1000 BASE-TX and 24 Fast Ethernet (100 Mbit/s) ports (with MB-2T)
More Interfaces Power supply/signaling contact V.24 interface USB interface	2 plug-in terminal blocks, 4-pin 1 x RJ11 socket 1 USB interface to connect auto-configuration adapter (ACA21-USB)
Network size - cascadibility Line - / star topology Ring structure (HIPER-Ring) quantity switches	any 50 (reconfiguration time < 50 ms typ. at LWL)
Power requirements Operating voltage Current consumption at 24 V DC Power consumption	24 V DC (-25% to +30%) 630 mA (without media modules) 15 W (without media modules)
Service Management Diagnostics  Configuration	serial interface, web interface, SNMP V1/V2/V3, HiVision, file transfer SW HTTP/TFTP LEDs (power, link status, data, 100 Mbit/s, auto-negotiation, full-duplex, error, redundancy management, ring-port, LED-test), signal contact, syslog, logfile, RMON, port mirroring, Topology Discovery IEEE 802.1AB (LLDP) command line interface (CLI), TELNET, BootP, DHCP, DHCP Option 82, HiDiscovery, auto-configura-
Security	tion adapter (ACA21-USB) port-security (MAC- and IP-adresses), access control to agent (VLAN/IP) authentication 802.1x, SSH SSL, SNMP V3
Other services	QoS 8 classes, priorisation (IEEE 802.1D/p), VLAN (IEEE 802.1Q), multicast (IGMP snooping/querier), broadcastlimiter, flow control IEEE 802.3x, SNTP (Simple Network Time Protocol), TOS (Type of Service) DiffServ (DSCP), TOS-Prio-Mapping, protocol based VLANs (IP, nonIP Traffic), Traffic Shaping MSTP-802.1s
Prepared for Routing Dynamic routing Multicast routing Redundancy	WISTF-002.15
Redundancy functions	HIPER-Ring (ring structure), RSTP IEEE 802.1w (rapid spanning tree protocol), redundant network/ring coupling (master/receiver functionality), dual homing (master/receiver functionality), redundant 24 V power supply
Ambient conditions Operating temperature Storage/transport temperature Relative humidity (non-condensing) MTBF	0 °C to +60 °C -25 °C to +70 °C 10% to 95% 24.2 years; MIL-HDBK 217F: Gb 25 °C
Mechanical construction Dimensions (W x H x D) Mounting Weight Protection class	315 mm x 134 mm x 140 mm DIN Rail 2,2 kg IP 20
Mechanical stability IEC 60068-2-27 shock IEC 60068-2-6 vibration	15 g, 11 ms duration, 18 shocks 1 mm, 2 Hz - 13.2 Hz, 90 min.; 0.7 g, 13.2 Hz - 100 Hz, 90 min.; 3.5 mm, 3 Hz - 9 Hz, 10 cycles, 1 octave/min.; 1 g, 9 Hz - 150 Hz, 10 cycles, 1 octave/min
EMC interference immunity EN 61000-4-2 electrostatic discharge (ESD) EN 61000-4-3 electromagnetic field EN 61000-4-4 fast transients (burst) EN 61000-4-5 surge voltage EN 61000-4-6 conducted immunity	6 kV contact discharge, 8 kV air discharge 10 V/m (80 - 1000 MHz) 2 kV power line, 1 kV data line power line: 2 kV (line/earth), 1 kV (line/line), 1 kV data line 3 V (10 kHz - 150 kHz), 10 V (150 kHz - 80 MHz)
EMC emitted immunity FCC CFR47 Part 15 EN 55022	FCC CFR47 Part 15 Class A EN 55022 Class A
Approvals Safety of industrial control equipment Hazardous locations Germanischer Lloyd Railway norm	cUL 508 cUL 1604 Class 1 Div 2 Germanischer Lloyd EN50121-4
Scope of delivery and accessories Scope of delivery Accessories to order separately	device, 2 terminal blocks, operating manual rail power supply RPS 30, RPS 80 EEC or RPS 120 EEC, terminal cable, HiVision network management, auto-configuration adapter (ACA21-USB), 19" installation frame, labels ML-MS2/MM, additional backplane MB-2T

## Switches > Versions

Туре	MS4128-L3E	MS4128-L3P
Order No.	943 009-201	943 009-301
	Power MICE, modular, managed Industrial Ethernet Switch, Layer 3 Switch with Software Enhanced. Ethernet (10 Mbit/s) and Fast- Ethernet (100 Mbit/s) and Gigabit-Ethernet (1000 Mbit/s)	Power MICE, modular, managed Industrial Ethernet Switch, Layer 3 Switch with Software Professional. Ehternet (10 Mbit/s) and Fast- Ethernet (100 Mbit/s) and Gigabit-Ethernet (1000 Mbit/s)
Service Routing  Dynamic routing Multicast routing	static routing, VRRP router redundancy; layer 3 - ACL, HiVRRP router redundancy < 500 ms RIP V1/2	static routing, VRRP router redundancy; layer 3 - ACL, HiVRRP router redundancy < 500 ms RIP V1/2, OSPF Multicast routing DVMRP/PIM DM

www.hirschmann.com





Fice configuration will the Openian Loyaleum from Massi	THERET.	
H2-20-20022-AF = 040.		
11040-	RR20 First Etiemet Uplink-Forts RR30 Gignitt-Etiemet Uplink-Forts	
20	Prob Billion retigo alto   08	
tú:	# ## ## ## ## ## ## ## ## ## ## ## ## #	
*	Thereperature sample  S	
₽.	Wo Bingle sample	
Α	A CULSOS - CULTROM - Clased Div2 H CULSOS - CULTROM - Clased Div2 GL: General Livyl - IBC 2835D-2 Substation IEEE/812 Substation - EI/SO121 -4; Railway (along track)  8 CULSOS - CULTROM - Clased Div2 GL: General Livyl - IBC 2835D-2 Substation IEEE/812 Substation - EI/SO121 -4; Railway (along track) ATEXTOR , Zonez: Har zar konst. Credion C ULSOS, CULTROM - Clased Div2 GL, EC 2813D-3 (IEEE 1813, BL 50121-4, EI/S015S	
P	20 Bitimate Sension  E Bitimates Remote access, diagnostic, filter, reductions/ P Professional: Software Entended Phile Security, advanced diagnostic and reductions/	
•	Configuration  H Standard P PRORIET pre-cetting  X Customer specific E Bismet/P pre-cetting	
•	H Staniani X Customer specific	
ogn.	20 Etymes us bines B4.2 Software Release	
Continue of the Continue of th	Configure your Confit Open Call (with a stary by with our online to observing and with reduction	

BELDEN

www.hirschmann.com

### OpenRail System > Modular > Switches Software Release 4.0

Туре	MS20-0800SAAEHH04.0.
Order No.	MS20-0800SAAEHH04.0.
	8 Port Gigabit/Fast Ethernet switch, managed, Software Layer 2 Enhanced, for DIN rail store-and-forward-switching, fanless design
Product description Port type and quantity	Fast ethernet ports in total: 8; Gigabit Ethernet Ports: 0
More Interfaces	
Power supply/signaling contact V.24 interface USB interface	1 x plug-in terminal block, 4-pin 1 x RJ11 socket 1 x to connect auto-configuration adapter ACA21-USB
Network size - cascadibility Line - / star topology Ring structure (HIPER-Ring) quantity switches	any 50 (reconfiguration time < 0.3 sec.)
Power requirements Operating voltage Current consumption at 24 V DC Current consumption at 48 V DC Power output in Btu (IT) h	24 V DC (18-32) V 208 mA 155 mA 17.1
Software Management Diagnostics Configuration	Serial interface, web-interface, SNMP V1/V2, HiVision file transfer SW HTTP/TFTP LEDs, log-File, syslog, signal contact, RMON (Statistic, history, alarme, events), port mirroring, topology discovery 802.1AB Comand line interface (CLI), TELNET, BootP, DHCP, DHCP option 82, HIDiscovery, auto-configuration
Security Redundancy functions	adapter (ACA11, ACA21-USB), watchdog configuration Port security (IP and MAC), SNMP V3 (no encryption) HIPER-ring (ring structure), MRP (IEC-ring functionality), (Release 4.0: RSTP 802.1w, Release 4.1: RSTP 802.1D-2004), redundant network/ring coupling, dual homing, redundant 24 V power supply,
Filter	redundant signal contact QoS 4 Klassen, Portpriorisierung (IEEE 802.1D/p), VLAN (IEEE 802.1Q), shared VLAN learning, Multicast (IGMP Snooping/Querier), Multicast Detection unknown Multicast, Broadcastlimiter, Fast Aging
Industrial Profiles  Realtime Flow control	EtherNet/IP and PROFINET compatibel, configuration and diagnostic via automation software tools like e.g. STEP7, or Control Logix SNTP server, PTP / IEEE 1588 support with media module Flow control 802.3x, port priority 802.1D/p, priority (TOS/DIFFSERV)
Presettings	Standard Standard
Ambient conditions Operating temperature	0° to +60°C
Storage/transport temperature Relative humidity (non-condensing) MTBF	-40° to +70°C 10% to 95% 54.7 years
Protective paint on PCB  Mechanical construction	·
Dimensions (W x H x D)  Mounting  Weight  Protection class	125 x 133 x 100 (140 at 48 V module) DIN Rail 610 g (700 g at 48 V module)g IP20
Mechanical stability	
IEC 60068-2-27 shock IEC 60068-2-6 vibration	15 g, 11 ms duration, 18 schocks 1 mm, 2 Hz - 13.2 Hz, 90 min.; 0.7g, 13,2 Hz - 100 Hz, 90 min.; 3.5 mm, 3 Hz - 9 Hz, 10 cycles, 1 octave/min.; 1g, 9 Hz - 150 Hz, 10 cycles, 1 octave/min.
EMC interference immunity EN 61000-4-2 electrostatic discharge (ESD) EN 61000-4-3 electromagnetic field EN 61000-4-4 fast transients (burst) EN 61000-4-5 surge voltage EN 61000-4-6 conducted immunity	6 kV contact discharge, 8kV air discharge 10 V/m (80 - 1000 MHz) 2 kV power line, 1 kV data line power line: 2kV (line/earth), 1kV (line/line), 1kV data line 3 V (10 kHz - 150 kHz), 10 V (150 kHz - 80 MHz)
EMC emitted immunity FCC CFR47 Part 15 EN 55022	FCC CFR47 Part 15 EN 55022 Class A
Approvals Safety of industrial control equipment Hazardous locations Germanischer Lloyd Substation	cUL 508 cUL 1604 Class1 Div 2 -
Railway norm	-
Scope of delivery and accessories Scope of delivery Accessories to order separately	Device, terminal block, operating manual Rail power supply RPS 30, RPS 80 EEC or RPS 120 EEC, terminal cable, network management HiVision, auto-configuration adapter (ACA21-USB), 19" installation frame

Туре	MS20-0800SAAPHH04.0.	
Order No.	MS20-0800SAAPHH04.0.	
	8 Port Gigabit/Fast Ethernet switch, managed, Software Layer 2 Professional, for DIN rail store-and-forward-switching, fanless design	
Software Diagnostics	LEDs, log-File, syslog, signal contact, RMON	
Configuration	(statistic, history, alarme, events), port mirroring, topology discovery 802.1AB, cable tester Comand line interface (CLI), TELNET, BootP, DHCP, DHCP option 82, HIDiscovery, auto-configuration adapter (ACA11, ACA21-USB),	
Security	watchdog konfiguration, from Release 4.1: integrated DHCP server Port security (IP und MAC), SNMP V3, SSH, authentication (802.1x)	
Redundancy functions	HIPER-ring (ring structure), MRP (IEC-ring functionality), (Release 4.0: RSTP 802.1w, Release 4.1: RSTP 802.1D-2004), redundant network/ring coupling, dual homing, link aggregation, redundant 24 V power supply, redundant signal contact	
Filter	QoS 4 classes, port priorisierung (IEEE 802.1D/p), VLAN (IEEE 802.1Q), shared VLAN learning, Multicast (IGMP Snooping/Querier), Multicast Detection unknown Multicast, Broadcastlimiter, Fast Aging, Multicast GMRP IEEE 802.1D	
Industrial Profiles	EtherNet/IP, PROFINET, configuration and diagnostic via automation software tools like e.g. STEP7, or Control Logix	
Realtime	SNTP server, PTP / IEEE 1588 support with media module, realtime clock with energy buffer	
Flow control	Flow control 802.3x, port priority 802.1D/p, priority (TOS/DIFFSERV), prio (MAC/IP), prio mapping (TOS Layer2), traffic shaping (unicast, multicast, broadcast) ingress / egress	
Ambient conditions MTBF	49.6 years	

### OpenRail System > Modular > Switches Software Release 4.0

Type	MS20-1600SAAEHH04.0.
Order No.	MS20-1600SAAEHH04.0.
Order No.	MS20-1600SAAEHH04.0.
	(2) (2) (2) (2)
	The tall tall tall
	Part Brown and and and
	40 D + 0' + 1' / 5 + 5' + - 1' + - 1 + 0 / 5 + - 1 / 5   D   1 + 1 + 1 + 1 + 1 + 1 + 1 + 1 + 1 + 1
	16 Port Gigabit/Fast Ethernet switch, managed, Software Layer 2 Enhanced, for DIN rail store-and-forward-switching, fanless design
Product description	Torward-Switching, famess design
Port type and quantity	Fast ethernet ports in total: 16; Gigabit Ethernet Ports: 0
More Interfaces	, ,
Power supply/signaling contact	1 x plug-in terminal block, 4-pin
V.24 interface	1 x RJ11 socket
USB interface	1 x to connect auto-configuration adapter ACA21-USB
Network size - cascadibility	
Line - / star topology Ring structure (HIPER-Ring) quantity switches	any 50 (reconfiguration time < 0.3 sec.)
Power requirements	30 (reconliguration time < 0.3 sec.)
Operating voltage	24 V DC (18-32) V
Current consumption at 24 V DC	500 mA
Current consumption at 48 V DC	325 mA
Power output in Btu (IT) h	41
Software	
Management	Serial interface, web-interface, SNMP V1/V2, HiVision file transfer SW HTTP/TFTP
Diagnostics	LEDs, log-File, syslog, signal contact, RMON (Statistic, history, alarme, events), port mirroring, topology discovery 802.1AB
Configuration	Comand line interface (CLI), TELNET, BootP, DHCP, DHCP option 82, HIDiscovery, auto-configuration
Comgaration	adapter (ACA11, ACA21-USB), watchdog configuration
Security	Port security (IP and MAC), SNMP V3 (no encryption)
Redundancy functions	HIPER-ring (ring structure), MRP (IEC-ring functionality), (Release 4.0: RSTP 802.1w, Release 4.1:
	RSTP 802.1D-2004), redundant network/ring coupling, dual homing, redundant 24 V power supply,
Filter	redundant signal contact  OoS 4 Klasson Portraining (IEEE 903 1D/p) V/ AN (IEEE 903 10) chared V/ AN learning
Filter	QoS 4 Klassen, Portpriorisierung (IEEE 802.1D/p), VLAN (IEEE 802.1Q), shared VLAN learning, Multicast (IGMP Snooping/Querier), Multicast Detection unknown Multicast, Broadcastlimiter, Fast
	Aging
Industrial Profiles	EtherNet/IP and PROFINET compatibel, configuration and diagnostic via automation software tools
	like e.g. STEP7, or Control Logix
Realtime	SNTP server, PTP / IEEE 1588 support with media module
Flow control Presettings	Flow control 802.3x, port priority 802.1D/p, priority (TOS/DIFFSERV) Standard
Ambient conditions	Standard
Operating temperature	0° to +60°C
Storage/transport temperature	-40° to +70°C
Relative humidity (non-condensing)	10% to 95%
MTBF	36.5 years
Protective paint on PCB	-
Mechanical construction	
Dimensions (W x H x D)	202 x 133 x 100 (140 at 48 V module)
Mounting Weight	DIN Rail 880 g (970 g at 48 V module)
Protection class	IP20
Mechanical stability	
IEC 60068-2-27 shock	15 g, 11 ms duration, 18 schocks
IEC 60068-2-6 vibration	1 mm, 2 Hz - 13.2 Hz, 90 min.; 0.7g, 13,2 Hz - 100 Hz, 90 min.; 3.5 mm, 3 Hz - 9 Hz, 10 cycles, 1
	octave/min.; 1g, 9 Hz - 150 Hz, 10 cycles, 1 octave/min.
EMC interference immunity	
EN 61000-4-2 electrostatic discharge (ESD)	6 kV contact discharge, 8kV air discharge
EN 61000-4-3 electromagnetic field EN 61000-4-4 fast transients (burst)	10 V/m (80 - 1000 MHz) 2 kV power line, 1 kV data line
EN 61000-4-5 surge voltage	power line; 1 kV data line power line; 2kV (line/earth), 1kV (line/line), 1kV data line
EN 61000-4-6 conducted immunity	3 V (10 kHz - 150 kHz), 10 V (150 kHz - 80 MHz)
EMC emitted immunity	
FCC CFR47 Part 15	FCC CFR47 Part 15
EN 55022	EN 55022 Class A
Approvals	LII 500
Safety of industrial control equipment	CUL 508
Hazardous locations Germanischer Lloyd	cUL 1604 Class1 Div 2
Substation	
Railway norm	
Scope of delivery and accessories	
Scope of delivery	Device, terminal block, operating manual
Accessories to order separately	Rail power supply RPS 30, RPS 80 EEC or RPS 120 EEC, terminal cable, network management
	HiVision, auto-configuration adapter (ACA21-USB), 19" installation frame



Order No. MS20-1600SAAPHH04.0.
16 Port Gigabit/Fast Ethernet switch, managed, Software Layer 2 Professional, for DIN rail store-and-forward-switching, fanless design
Software
Diagnostics  LEDs, log-File, syslog, signal contact, RMON (statistic, history, alarme, events), port mirroring, topology discovery 802.1AB, cable tester
Configuration  Comand line interface (CLI), TELNET, BootP, DHCP, DHCP option 82, HIDiscovery, auto-con- figuration adapter (ACA11, ACA21-USB), watchdog konfiguration, from Release 4.1: inte- grated DHCP server
Security Port security (IP und MAC), SNMP V3, SSH, authentication (802.1x)
Redundancy functions  HIPER-ring (ring structure), MRP (IEC-ring functionality), (Release 4.0: RSTP 802.1w, Release 4.1: RSTP 802.1D-2004), redundant network/ring coupling, dual homing, link aggregation, redundant 24 V power supply, redundant signal contact
Filter  QoS 4 classes, port priorisierung (IEEE 802.1D/p), VLAN (IEEE 802.1Q), shared VLAN learning, Multicast (IGMP Snooping/Querier), Multicast Detection unknown Multicast, Broadcastlimiter, Fast Aging, Multicast GMRP IEEE 802.1D
Industrial Profiles  EtherNet/IP, PROFINET, configuration and diagnostic via automation software tools like e.g. STEP7, or Control Logix
Realtime SNTP server, PTP / IEEE 1588 support with media module, realtime clock with energy buffer
Flow control  Flow control 802.3x, port priority 802.1D/p, priority (TOS/DIFFSERV), prio (MAC/IP), prio mapping (TOS Layer2), traffic shaping (unicast, multicast, broadcast) ingress / egress
Ambient conditions MTBF 34.2 years

### OpenRail System > Modular > Switches Software Release 4.0

Туре	MS20-2400SAAEHH04.0.
Order No.	MS20-2400SAAEHH04.0.
	0 0 0 0
	Page 1
	04 Part Circle I Thought suitch represed Coffware Lovey 0 Enhanced for DIN vill store and
	24 Port Gigabit/Fast Ethernet switch, managed, Software Layer 2 Enhanced, for DIN rail store-and-
	forward-switching, fanless design
Product description	
Port type and quantity	Fast ethernet ports in total: 24; Gigabit Ethernet Ports: 0
More Interfaces	
Power supply/signaling contact	1 x plug-in terminal block, 4-pin
V.24 interface	1 x RJ11 socket
USB interface	1 x to connect auto-configuration adapter ACA21-USB
	1 A to dominot date domingulation datapter 7.07 E 1 CCD
Network size - cascadibility	
Line - / star topology	any
Ring structure (HIPER-Ring) quantity switches	50 (reconfiguration time < 0.3 sec.)
Power requirements	
Operating voltage	24 V DC (18-32) V
Current consumption at 24 V DC	500 mA
Current consumption at 48 V DC	325 mA
Power output in Btu (IT) h	0
	v
Software	0.111.6
Management	Serial interface, web-interface, SNMP V1/V2, HiVision file transfer SW HTTP/TFTP
Diagnostics	LEDs, log-File, syslog, signal contact, RMON (Statistic, history, alarme, events), port mirroring, topo-
	logy discovery 802.1AB
Configuration	Comand line interface (CLI), TELNET, BootP, DHCP, DHCP option 82, HIDiscovery, auto-configuration
	adapter (ACA11, ACA21-USB), watchdog configuration
Security	Port security (IP and MAC), SNMP V3 (no encryption)
Redundancy functions	HIPER-ring (ring structure), MRP (IEC-ring functionality), (Release 4.0: RSTP 802.1w, Release 4.1:
riculation functions	RSTP 802.1D-2004), redundant network/ring coupling, dual homing, redundant 24 V power supply,
E''I	redundant signal contact
Filter	QoS 4 Klassen, Portpriorisierung (IEEE 802.1D/p), VLAN (IEEE 802.1Q), shared VLAN learning,
	Multicast (IGMP Snooping/Querier), Multicast Detection unknown Multicast, Broadcastlimiter, Fast
	Aging
Industrial Profiles	EtherNet/IP and PROFINET compatibel, configuration and diagnostic via automation software tools
	like e.g. STEP7, or Control Logix
Realtime	SNTP server, PTP / IEEE 1588 support with media module
Flow control	Flow control 802.3x, port priority 802.1D/p, priority (TOS/DIFFSERV)
Presettings	Standard
Ambient conditions	Otalian a
	03.45 + 0000
Operating temperature	0° to +60°C
Storage/transport temperature	-40° to +70°C
Relative humidity (non-condensing)	10% to 95%
MTBF	36.1 years
Protective paint on PCB	
Mechanical construction	
Dimensions (W x H x D)	278 x 133 x 100 (140 at 48 V module)
,	DIN Rail
Mounting	
Weight	1030 g (1120 g at 48 V module)
Protection class	IP20
Mechanical stability	
IEC 60068-2-27 shock	15 g, 11 ms duration, 18 schocks
IEC 60068-2-6 vibration	1 mm, 2 Hz - 13.2 Hz, 90 min.; 0.7g, 13,2 Hz - 100 Hz, 90 min.; 3.5 mm, 3 Hz - 9 Hz, 10 cycles, 1
	octave/min.; 1g, 9 Hz - 150 Hz, 10 cycles, 1 octave/min.
EMC interference immunity	25.2.5, .g, 6.1.2 100.1.2, 10.050.00, 1.050.007.11111.
EMC interference immunity	Clay southest disable was Clay six disab
EN 61000-4-2 electrostatic discharge (ESD)	6 kV contact discharge, 8kV air discharge
EN 61000-4-3 electromagnetic field	10 V/m (80 - 1000 MHz)
EN 61000-4-4 fast transients (burst)	2 kV power line, 1 kV data line
EN 61000-4-5 surge voltage	power line: 2kV (line/earth), 1kV (line/line), 1kV data line
EN 61000-4-6 conducted immunity	3 V (10 kHz - 150 kHz), 10 V (150 kHz - 80 MHz)
EMC emitted immunity	
FCC CFR47 Part 15	FCC CFR47 Part 15
EN 55022	EN 55022 Class A
	LIT GOOLE GIAGO A
Approvals	
Safety of industrial control equipment	cUL 508
	cUL 1604 Class1 Div 2
Hazardous locations Germanischer Lloyd	-
Hazardous locations Germanischer Lloyd	
Hazardous locations Germanischer Lloyd Substation	· ·
Hazardous locations Germanischer Lloyd Substation Railway norm	<u>.</u>
Hazardous locations Germanischer Lloyd Substation Railway norm Scope of delivery and accessories	
Hazardous locations Germanischer Lloyd Substation Railway norm Scope of delivery and accessories Scope of delivery	Device, terminal block, operating manual
Hazardous locations Germanischer Lloyd Substation Railway norm Scope of delivery and accessories	



Туре	MS20-2400SAAPHH04.0.
Order No.	MS20-2400SAAPHH04.0.
	0000
	24 Port Gigabit/Fast Ethernet switch, managed, Software Layer 2 Professional, for DIN rail store-and-forward-switching, fanless design
Software	
Diagnostics	LEDs, log-File, syslog, signal contact, RMON (statistic, history, alarme, events), port mirroring, topology discovery 802.1AB, cable tester
Configuration	Comand line interface (CLI), TELNET, BootP, DHCP, DHCP option 82, HIDiscovery, auto-configuration adapter (ACA11, ACA21-USB), watchdog konfiguration, from Release 4.1: integrated DHCP server
Security	Port security (IP und MAC), SNMP V3, SSH, authentication (802.1x)
Redundancy functions	HIPER-ring (ring structure), MRP (IEC-ring functionality), (Release 4.0: RSTP 802.1w, Release 4.1: RSTP 802.1D-2004), redundant network/ring coupling, dual homing, link aggregation, redundant 24 V power supply, redundant signal contact
Filter	QoS 4 classes, port priorisierung (IEEE 802.1D/p), VLAN (IEEE 802.1Q), shared VLAN learning, Multicast (IGMP Snooping/Querier), Multicast Detection unknown Multicast, Broadcastlimiter, Fast Aging, Multicast GMRP IEEE 802.1D
Industrial Profiles	EtherNet/IP, PROFINET, configuration and diagnostic via automation software tools like e.g. STEP7, or Control Logix
Realtime	SNTP server, PTP / IEEE 1588 support with media module, realtime clock with energy buffer
Flow control	Flow control 802.3x, port priority 802.1D/p, priority (TOS/DIFFSERV), prio (MAC/IP), prio mapping (TOS Layer2), traffic shaping (unicast, multicast, broadcast) ingress / egress
Ambient conditions	
MTBF	33.8 years

### OpenRail System > Modular > Switches Software Release 4.0

Type	MS30-0802SAAEHH04.0.
Order No.	MS30-0802SAAEHH04.0.
	10 Port Gigabit/Fast Ethernet switch (2 x GE, 8 x FE), managed, Software Layer 2 Enhanced, for DIN rail store-and-forward-switching, fanless design
Product description	
Port type and quantity  More Interfaces	Fast ethernet ports in total: 8; Gigabit Ethernet Ports: 2
Power supply/signaling contact V.24 interface USB interface	1 x plug-in terminal block, 4-pin 1 x RJ11 socket 1 x to connect auto-configuration adapter ACA21-USB
Network size - cascadibility	3
Line - / star topology Ring structure (HIPER-Ring) quantity switches	any 50 (reconfiguration time < 0.3 sec.)
Power requirements	04 V DO (40 00) V
Operating voltage Current consumption at 24 V DC Current consumption at 48 V DC Power output in Btu (IT) h	24 V DC (18-32) V 233 mA 180 mA 19.1
Software	
Management Diagnostics	Serial interface, web-interface, SNMP V1/V2, HiVision file transfer SW HTTP/TFTP LEDs, log-File, syslog, signal contact, RMON (Statistic, history, alarme, events), port mirroring, topology discovery 802.1AB
Configuration	Comand line interface (CLI), TELNET, BootP, DHCP, DHCP option 82, HIDiscovery, auto-configuration adapter (ACA11, ACA21-USB), watchdog configuration
Security Redundancy functions	Port security (IP and MAC), SNMP V3 (no encryption) HIPER-ring (ring structure), MRP (IEC-ring functionality), (Release 4.0: RSTP 802.1w, Release 4.1: RSTP 802.1D-2004), redundant network/ring coupling, dual homing, redundant 24 V power supply,
Filter	redundant signal contact QoS 4 Klassen, Portpriorisierung (IEEE 802.1D/p), VLAN (IEEE 802.1Q), shared VLAN learning, Multicast (IGMP Snooping/Querier), Multicast Detection unknown Multicast, Broadcastlimiter, Fast Aging
Industrial Profiles  Realtime	EtherNet/IP and PROFINET compatibel, configuration and diagnostic via automation software tools like e.g. STEP7, or Control Logix  SNTP server, PTP / IEEE 1588 support with media module
Flow control Presettings	Flow control 802.3x, port priority 802.1D/p, priority (TOS/DIFFSERV) Standard
Ambient conditions	Glandard
Operating temperature	0° to +60°C
Storage/transport temperature Relative humidity (non-condensing)	-40° to +70°C 10% to 95%
MTBF	46.1 years
Protective paint on PCB	- '
Mechanical construction	100 - 100 - 100 (110 - 100 ) - 100 / 100
Dimensions (W x H x D)  Mounting	163 x 133 x 100 (140 at 48 V module)  DIN Rail
Weight	740 g (830 g at 48 V module)
Protection class	IP20
Mechanical stability IEC 60068-2-27 shock	15 g, 11 ms duration, 18 schocks
IEC 60068-2-6 vibration	1 mm, 2 Hz - 13.2 Hz, 90 min.; 0.7g, 13,2 Hz - 100 Hz, 90 min.; 3.5 mm, 3 Hz - 9 Hz, 10 cycles, 1 octave/min.; 1g, 9 Hz - 150 Hz, 10 cycles, 1 octave/min.
EMC interference immunity EN 61000-4-2 electrostatic discharge (ESD)	6 kV contact discharge, 8kV air discharge
EN 61000-4-3 electromagnetic field	10 V/m (80 - 1000 MHz)
EN 61000-4-4 fast transients (burst)	2 kV power line, 1 kV data line
EN 61000-4-5 surge voltage EN 61000-4-6 conducted immunity	power line: 2kV (line/earth), 1kV (line/line), 1kV data line 3 V (10 kHz - 150 kHz), 10 V (150 kHz - 80 MHz)
EMC emitted immunity	
FCC CFR47 Part 15 EN 55022	FCC CFR47 Part 15 EN 55022 Class A
Approvals	LII FOO
Safety of industrial control equipment Hazardous locations	cUL 508 cUL 1604 Class1 Div 2
Germanischer Lloyd	
Substation	-
Railway norm  Scope of delivery and accessories	-
Scope of delivery Accessories to order separately	Device, terminal block, operating manual Rail power supply RPS 30, RPS 80 EEC or RPS 120 EEC, terminal cable, network management HiVision, auto-configuration adapter (ACA21-USB), 19" installation frame



Туре	MS30-0802SAAPHH04.0.
Order No.	MS30-0802SAAPHH04.0.
	10 Port Gigabit/Fast Ethernet switch (2 x GE, 8 x FE), managed, Software Layer 2 Professional, for DIN rail store-and-forward-switching, fanless design
Software	
Diagnostics	LEDs, log-File, syslog, signal contact, RMON (statistic, history, alarme, events), port mirroring, topology discovery 802.1AB, cable tester
Configuration	Comand line interface (CLI), TELNET, BootP, DHCP, DHCP option 82, HIDiscovery, auto-configuration adapter (ACA11, ACA21-USB), watchdog konfiguration, from Release 4.1: integrated DHCP server
Security	Port security (IP und MAC), SNMP V3, SSH, authentication (802.1x)
Redundancy functions	HIPER-ring (ring structure), MRP (IEC-ring functionality), (Release 4.0: RSTP 802.1w, Release 4.1: RSTP 802.1D-2004), redundant network/ring coupling, dual homing, link aggregation, redundant 24 V power supply, redundant signal contact
Filter	QoS 4 classes, port priorisierung (IEEE 802.1D/p), VLAN (IEEE 802.1Q), shared VLAN learning, Multicast (IGMP Snooping/Querier), Multicast Detection unknown Multicast, Broadcastlimiter, Fast Aging, Multicast GMRP IEEE 802.1D
Industrial Profiles	EtherNet/IP, PROFINET, configuration and diagnostic via automation software tools like e.g. STEP7, or Control Logix
Realtime	SNTP server, PTP / IEEE 1588 support with media module, realtime clock with energy buffer
Flow control	Flow control 802.3x, port priority 802.1D/p, priority (TOS/DIFFSERV), prio (MAC/IP), prio mapping (TOS Layer2), traffic shaping (unicast, multicast, broadcast) ingress / egress
Ambient conditions	
MTBF	42.4 years

### OpenRail System > Modular > Switches Software Release 4.0

Type	MS20 1602SAAEUU04 0	
Type	MS30-1602SAAEHH04.0.	
Order No.	MS30-1602SAAEHH04.0.	
	18 Port Gigabit/Fast Ethernet switch (2 x GE, 16 x FE), managed, Software Layer 2 Enhanced, for DIN rail store-and-forward-switching, fanless design	
Product description Port type and quantity	Fast ethernet ports in total: 16; Gigabit Ethernet Ports: 2	
More Interfaces Power supply/signaling contact V.24 interface USB interface	1 x plug-in terminal block, 4-pin 1 x RJ11 socket 1 x to connect auto-configuration adapter ACA21-USB	
Network size - cascadibility Line - / star topology Ring structure (HIPER-Ring) quantity switches	any 50 (reconfiguration time < 0.3 sec.)	
Power requirements Operating voltage Current consumption at 24 V DC Current consumption at 48 V DC Power output in Btu (IT) h	24 V DC (18-32) V 525 mA 350 mA 43	
Software Management Diagnostics Configuration Security	Serial interface, web-interface, SNMP V1/V2, HiVision file transfer SW HTTP/TFTP LEDs, log-File, syslog, signal contact, RMON (Statistic, history, alarme, events), port mirroring, topology discovery 802.1AB Comand line interface (CLI), TELNET, BootP, DHCP, DHCP option 82, HIDiscovery, auto-configuration adapter (ACA11, ACA21-USB), watchdog configuration Port security (IP and MAC), SNMP V3 (no encryption)	
Filter Industrial Profiles	HIPER-ring (ring structure), MRP (IEC-ring functionality), (Release 4.0: RSTP 802.1w, Release 4.1: RSTP 802.1D-2004), redundant network/ring coupling, dual homing, redundant 24 V power supply, redundant signal contact  QoS 4 Klassen, Portpriorisierung (IEEE 802.1D/p), VLAN (IEEE 802.1Q), shared VLAN learning, Multicast (IGMP Snooping/Querier), Multicast Detection unknown Multicast, Broadcastlimiter, Fast Aging  EtherNet/IP and PROFINET compatible, configuration and diagnostic via automation software tools	
Realtime Flow control Presettings	like e.g. STEP7, or Control Logix SNTP server, PTP / IEEE 1588 support with media module Flow control 802.3x, port priority 802.1D/p, priority (TOS/DIFFSERV) Standard	
Ambient conditions Operating temperature Storage/transport temperature Relative humidity (non-condensing) MTBF Protective paint on PCB	0° to +60°C -40° to +70°C 10% to 95% 32.5 years	
Mechanical construction Dimensions (W x H x D) Mounting Weight Protection class	240 x 133 x 100 (140 at 48 V module) DIN Rail 1010 g (1100 g at 48 V module) IP20	
Mechanical stability IEC 60068-2-27 shock IEC 60068-2-6 vibration	15 g, 11 ms duration, 18 schocks 1 mm, 2 Hz - 13.2 Hz, 90 min.; 0.7g, 13,2 Hz - 100 Hz, 90 min.; 3.5 mm, 3 Hz - 9 Hz, 10 cycles, 1 octave/min.; 1g, 9 Hz - 150 Hz, 10 cycles, 1 octave/min.	
EMC interference immunity EN 61000-4-2 electrostatic discharge (ESD) EN 61000-4-3 electromagnetic field EN 61000-4-4 fast transients (burst) EN 61000-4-5 surge voltage EN 61000-4-6 conducted immunity	6 kV contact discharge, 8kV air discharge 10 V/m (80 - 1000 MHz) 2 kV power line, 1 kV data line power line: 2kV (line/earth), 1kV (line/line), 1kV data line 3 V (10 kHz - 150 kHz), 10 V (150 kHz - 80 MHz)	
EMC emitted immunity FCC CFR47 Part 15 EN 55022	FCC CFR47 Part 15 EN 55022 Class A	
Approvals Safety of industrial control equipment Hazardous locations Germanischer Lloyd Substation	cUL 508 cUL 1604 Class1 Div 2 -	
Railway norm  Scope of delivery and accessories Scope of delivery Accessories to order separately	Device, terminal block, operating manual Rail power supply RPS 30, RPS 80 EEC or RPS 120 EEC, terminal cable, network management HiVision, auto-configuration adapter (ACA21-USB), 19" installation frame	

Туре	MS30-1602SAAPHH04.0.	
Order No.	MS30-1602SAAPHH04.0.	
	18 Port Gigabit/Fast Ethernet switch (2 x GE, 16 x FE), managed, Software Layer 2 Professional, for DIN rail store-and-forward-switching, fanless design	
Software	LEDa lan Eila avalan simal austat DMON	
Diagnostics  Configuration	LEDs, log-File, syslog, signal contact, RMON (statistic, history, alarme, events), port mirroring, topology discovery 802.1AB, cable tester Comand line interface (CLI), TELNET, BootP,	
Oomgaaton	DHCP, DHCP option 82, HIDiscovery, auto-configuration adapter (ACA11, ACA21-USB), watchdog konfiguration, from Release 4.1: integrated DHCP server	
Security	Port security (IP und MAC), SNMP V3, SSH, authentication (802.1x)	
Redundancy functions	HIPER-ring (ring structure), MRP (IEC-ring functionality), (Release 4.0: RSTP 802.1w, Release 4.1: RSTP 802.1b-2004), redundant network/ring coupling, dual homing, link aggregation, redundant 24 V power supply, redundant signal contact	
Filter	QoS 4 classes, port priorisierung (IEEE 802.1D/p), VLAN (IEEE 802.1Q), shared VLAN learning, Multicast (IGMP Snooping/Querier), Multicast Detection unknown Multicast, Broadcastlimiter, Fast Aging, Multicast GMRP IEEE 802.1D	
Industrial Profiles	EtherNet/IP, PROFINET, configuration and diagnostic via automation software tools like e.g. STEP7, or Control Logix	
Realtime	SNTP server, PTP / IEEE 1588 support with media module, realtime clock with energy buffer	
Flow control	Flow control 802.3x, port priority 802.1D/p, priority (TOS/DIFFSERV), prio (MAC/IP), prio mapping (TOS Layer2), traffic shaping (unicast, multicast, broadcast) ingress / egress	
Ambient conditions MTBF	30.6 years	

### OpenRail System > Modular > Switches Software Release 4.0

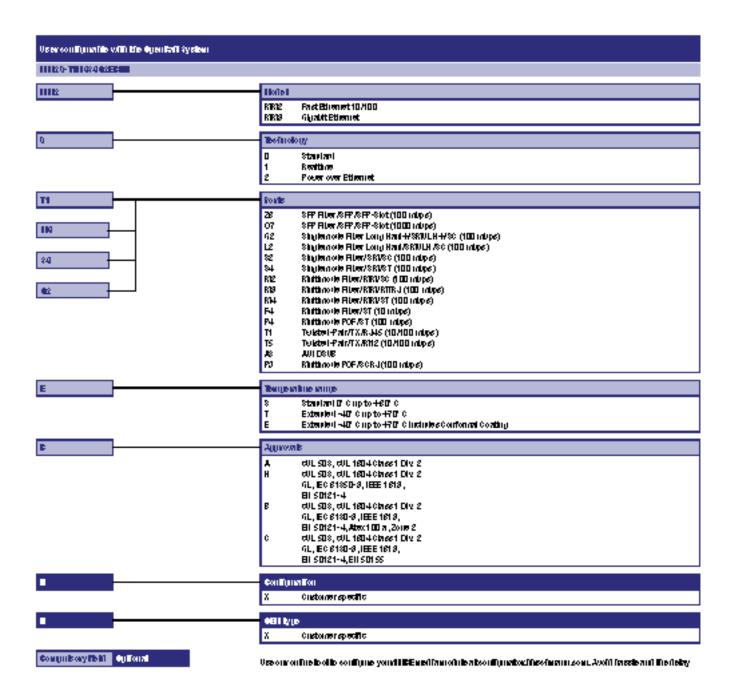
Type	MS30-2402SAAEHH04.0.	
Order No.	MS30-2402SAAEHH04.0.	
Order No.	M530-24025AAEHH04.0.	
	26 Port Gigabit/Fast Ethernet switch (2 x GE, 24 x FE), managed, Software Layer 2 Enhanced, for DIN rail store-and-forward-switching, fanless design	
Product description Port type and quantity	Fast ethernet ports in total: 24; Gigabit Ethernet Ports: 2	
More Interfaces	Tact difference porto in total. 2 1, digusti Ethornot Forto. 2	
Power supply/signaling contact V.24 interface USB interface	1 x plug-in terminal block, 4-pin 1 x RJ11 socket 1 x to connect auto-configuration adapter ACA21-USB	
Network size - cascadibility		
Line - / star topology Ring structure (HIPER-Ring) quantity switches	any 50 (reconfiguration time < 0.3 sec.)	
Power requirements		
Operating voltage Current consumption at 24 V DC Current consumption at 48 V DC Power output in Btu (IT) h	24 V DC (18-32) V 525 mA 350 mA 0	
Software Management Diagnostics	Serial interface, web-interface, SNMP V1/V2, HiVision file transfer SW HTTP/TFTP LEDs, log-File, syslog, signal contact, RMON (Statistic, history, alarme, events), port mirroring, topology discovery 802.1AB	
Configuration	Comand line interface (CLI), TELNET, BootP, DHCP, DHCP option 82, HIDiscovery, auto-configuration adapter (ACA11, ACA21-USB), watchdog configuration	
Security Redundancy functions	Port security (IP and MAC), SNMP V3 (no encryption) HIPER-ring (ring structure), MRP (IEC-ring functionality), (Release 4.0: RSTP 802.1w, Release 4.1: RSTP 802.1D-2004), redundant network/ring coupling, dual homing, redundant 24 V power supply, redundant signal contact	
Filter	QoS 4 Klassen, Portpriorisierung (IEEE 802.1D/p), VLAN (IEEE 802.1Q), shared VLAN learning, Multicast (IGMP Snooping/Querier), Multicast Detection unknown Multicast, Broadcastlimiter, Fast Aging	
Industrial Profiles  Realtime	EtherNet/IP and PROFINET compatibel, configuration and diagnostic via automation software tools like e.g. STEP7, or Control Logix SNTP server, PTP / IEEE 1588 support with media module	
Flow control	Flow control 802.3x, port priority 802.1D/p, priority (TOS/DIFFSERV)	
Presettings	Standard	
Ambient conditions	004 0000	
Operating temperature Storage/transport temperature	0° to +60°C -40° to +70°C	
Relative humidity (non-condensing)	10% to 95%	
MTBF	32.2 years	
Protective paint on PCB	- '	
Mechanical construction Dimensions (W x H x D)	316 x 133 x 100 (140 at 48 V module)	
Mounting	DIN Rail	
Weight	1160 g (1250 g at 48 V module)	
Protection class  Mechanical stability	IP20	
IEC 60068-2-27 shock	15 g, 11 ms duration, 18 schocks	
IEC 60068-2-6 vibration	1 mm, 2 Hz - 13.2 Hz, 90 min.; 0.7g, 13,2 Hz - 100 Hz, 90 min.; 3.5 mm, 3 Hz - 9 Hz, 10 cycles, 1 octave/min.; 1g, 9 Hz - 150 Hz, 10 cycles, 1 octave/min.	
EMC interference immunity		
EN 61000-4-2 electrostatic discharge (ESD)	6 kV contact discharge, 8kV air discharge	
EN 61000-4-3 electromagnetic field EN 61000-4-4 fast transients (burst)	10 V/m (80 - 1000 MHz) 2 kV power line, 1 kV data line	
EN 61000-4-5 surge voltage	power line: 2kV (line/earth), 1kV (line/line), 1kV data line	
EN 61000-4-6 conducted immunity	3 V (10 kHz - 150 kHz), 10 V (150 kHz - 80 MHz)	
EMC emitted immunity FCC CFR47 Part 15 EN 55022	FCC CFR47 Part 15 EN 55022 Class A	
Approvals	-111 500	
Safety of industrial control equipment Hazardous locations	cUL 508 cUL 1604 Class1 Div 2	
Germanischer Lloyd	-	
Substation		
Railway norm	•	
Scope of delivery and accessories Scope of delivery	Device, terminal block, operating manual	
Accessories to order separately	Rail power supply RPS 30, RPS 80 EEC or RPS 120 EEC, terminal cable, network management	
	HiVision, auto-configuration adapter (ACA21-USB), 19" installation frame	



Туре	MS30-2402SAAPHH04.0.
Order No.	MS30-2402SAAPHH04.0.
	ME
	26 Port Gigabit/Fast Ethernet switch (2 x GE, 24
	x FE), managed, Software Layer 2 Professional,
	for DIN rail store-and-forward-switching, fanless
	design
Software	
Diagnostics	LEDs, log-File, syslog, signal contact, RMON
	(statistic, history, alarme, events), port mirroring, topology discovery 802.1AB, cable tester
Configuration	Comand line interface (CLI), TELNET, BootP,
Oomgaration	DHCP, DHCP option 82, HIDiscovery, auto-con-
	figuration adapter (ACA11, ACA21-USB),
	watchdog konfiguration, from Release 4.1: inte-
	grated DHCP server
Security	Port security (IP und MAC), SNMP V3, SSH,
Dadwadana furationa	authentication (802.1x)
Redundancy functions	HIPER-ring (ring structure), MRP (IEC-ring functionality), (Release 4.0: RSTP 802.1w,
	Release 4.1: RSTP 802.1D-2004), redundant
	network/ring coupling, dual homing, link aggre-
	gation, redundant 24 V power supply, redun-
	dant signal contact
Filter	QoS 4 classes, port priorisierung (IEEE
	802.1D/p), VLAN (IEEE 802.1Q), shared VLAN
	learning, Multicast (IGMP Snooping/Querier), Multicast Detection unknown Multicast,
	Broadcastlimiter, Fast Aging, Multicast GMRP
	IEEE 802.1D
Industrial Profiles	EtherNet/IP, PROFINET, configuration and dia-
	gnostic via automation software tools like e.g.
D #	STEP7, or Control Logix
Realtime	SNTP server, PTP / IEEE 1588 support with media module, realtime clock with energy buffer
Flow control	Flow control 802.3x, port priority 802.1D/p,
Thom control	priority (TOS/DIFFSERV), prio (MAC/IP), prio
	mapping (TOS Layer2), traffic shaping (unicast,
	multicast, broadcast) ingress / egress
Ambient conditions	
MTBF	30.3 years

### OpenRail System > Modular > Accessories

Туре	MB-2T
Order No.	Expansion backplane with 2 slots for MS20/30-16 and MS4128 MICE switches
Product description Port type and quantity	2 slots integrated on backplane (8 ports possible via media modules)
Network size - length of cable Twisted pair (TP) Multimode fiber (MM) 50/125 μm Multimode fiber (MM) 62.5/125 μm Single mode fiber (SM) 9/125 μm Single mode fiber (LH) 9/125 μm (long haul transceiver)	
Power requirements Operating voltage Power consumption	0 W
Service Diagnostics	
Ambient conditions Operating temperature Storage/transport temperature Relative humidity (non-condensing) MTBF	0 °C bis +60 °C standart ( optional -40°C to +70°C) -25 °C to +70 °C 10% to 95% 1146.1 years; MIL-HDBK 217F: Gb 25 °C
Mechanical construction Dimensions (W x H x D) Mounting Weight Protection class	79 mm x 134 mm x 22 mm DIN Rail 35 mm 150 g IP 20
Mechanical stability IEC 60068-2-27 shock IEC 60068-2-6 vibration	15 g, 11 ms duration, 18 shocks 1 mm, 2 Hz - 13.2 Hz, 90 min.; 0.7g, 13.2 Hz - 100 Hz, 90 min.; 3.5 mm, 3 Hz - 9 Hz, 10 cycles, 1 octave/min.; 1g, 9 Hz - 150 Hz, 10 cycles, 1 octave/min.
EMC interference immunity EN 61000-4-2 electrostatic discharge (ESD) EN 61000-4-3 electromagnetic field EN 61000-4-4 fast transients (burst) EN 61000-4-5 surge voltage EN 61000-4-6 conducted immunity	6 kV contact discharge, 8 kV air discharge 10 V/m (80 - 1000 MHz) 2 kV power line, 1 kV data line Power line: 2 kV (line/earth), 1 kV (line/line), 1 kV data line 3 V (10 kHz - 150 kHz), 10 V (150 kHz - 80 MHz)
EMC emitted immunity FCC CFR47 Part 15 EN 55022	FCC CFR47 Part 15 Class A EN 55022 Class A
Approvals Safety of industrial control equipment Hazardous locations Safety of information technology equipment Germanischer Lloyd	cUL 508 (E175531) cUL 1604 Class 1 Div 2 (E203960) optional
Number of labels Labels per DIN A 4 sheet	
Scope of delivery and accessories Scope of delivery Accessories to order separately	



## MICE > Gigabit Ethernet Media Modules

MICE > Gigabit Ethernet Media		
Туре	MM4-2TX/SFP	
Order No.	943 622-001  Media module for MICE Switch MS4128, MS30xx, 10/100/1000BASE-TX und 1000BASE-SX/LX	
Product description Port type and quantity	2 x 1000BASE-fiber with SFP modules, or 2 x 10/100/1000BASE-TX, TP cable, RJ45-sockets, autocrossing, autoneg., autopolarity any combination TX or SFP, 1 SFP deactivates 1TX, up to 2 ports	
Network size - length of cable Twisted pair (TP) Multimode fiber HCS (MM) 200/230 μm Multimode fiber POF (MM) 980/1000 μm Multimode fiber (MM) 50/125 μm Multimode fiber (MM) 62.5/125 μm Single mode fiber (SM) 9/125 μm Single mode fiber (LH) 9/125 μm (long haul transceiver)	0 - 100 m  cf. SFP module M-SFP-SX/LC and M-SFP-LX/LC cf. SFP module M-SFP-SX/LC and M-SFP-LX/LC cf. SFP module M-SFP-LX/LC cf. SFP module M-SFP-LH/LC and M-SFP-LH+/LC	
Power requirements Operating voltage Power consumption PoE voltage	power supply via the backplane of the MICE switch 2 W	
Service Diagnostics Other services	LEDs (power, link status, data, 1000 Mbit/s, auto-negotiation, full duplex, ring port, LED test)	
Ambient conditions Operating temperature Storage/transport temperature Protective paint on PCB Relative humidity (non-condensing) MTBF	0 °C bis +60 °C standart (optional -40°C to +70°C) -40 °C to +70 °C optional 10% to 95% 163 years; MIL-HDBK 217F: Gb 25 °C	
Mechanical construction Dimensions (W x H x D) Mounting Weight Protection class	38 mm x 134 mm x 77 mm  Backplane 160 g IP 20	
Mechanical stability IEC 60068-2-27 shock IEC 60068-2-6 vibration	15 g, 11 ms duration, 18 shocks 1 mm, 2 Hz - 13.2 Hz, 90 min.; 0.7g, 13.2 Hz - 100 Hz, 90 min.; 3.5 mm, 3 Hz - 9 Hz, 10 cycles, 1 octave/min.; 1g, 9 Hz - 150 Hz, 10 cycles, 1 octave/min.	
EMC interference immunity EN 61000-4-2 electrostatic discharge (ESD) EN 61000-4-3 electromagnetic field EN 61000-4-4 fast transients (burst) EN 61000-4-5 surge voltage EN 61000-4-6 conducted immunity	6 kV contact discharge, 8 kV air discharge 10 V/m (80 - 1000 MHz) 2 kV power line, 1 kV data line power line: 2 kV (line/earth), 1 kV (line/line), 1kV data line 3 V (10 kHz - 150 kHz), 10 V (150 kHz - 80 MHz)	
EMC emitted immunity FCC CFR47 Part 15 EN 55022	FCC CFR47 Part 15 Class A EN 55022 Class A	
Approvals Safety of industrial control equipment Hazardous locations Germanischer Lloyd Railway norm Substation	cUL 508 (E175531) cUL 1604 class1 div2 optional optional optional	
Scope of delivery and accessories Scope of delivery Accessories to order separately	module, operating manual ML-MS2/MM labels	

### Gigabit Ethernet Media Modules > Versions

Туре	MM4-4TX/SFP
Order No.	943 010-001
	Media module for MICE Switch MS4128,
	10/100/1000BASE-TX und 1000BASE-SX/LX
Product description Port type and quantity	4 x 1000BASE-fiber with SFP modules, or 4 x 10/100/1000BASE-TX, TP cable, RJ45-sokkets, autocrossing, autoneg., autopolarity, any combination TX or SFP, 1 SFP deactivates 1TX, up to 4 ports
Mechanical construction	00 404 440
Dimensions (W x H x D) Weight	38 mm x 134 mm x 118 mm 180 g
Mechanical stability IEC 60068-2-6 vibration	1 mm, 2 Hz - 13.2 Hz, 90 min.; 0.7g, 13.2 Hz - 100 Hz, 90 min.; 3.5 mm, 3 Hz - 9 Hz, 10 cycles, 1 octave/min.; 1g, 9 Hz - 150 Hz, 10 cycles, 1 octave/min.
Approvals Hazardous locations	cUL 1604 Class 1 Div 2 (E203960)

### MICE > Ethernet / Fast-Ethernet Media Modules

Туре	MM22-T1T1T1T1SAHH
Order No.	MM22-T1T1T1T1SAHH
Duradu at also suinti an	Fast Ethernet media module for MICE Switches (MS), supportive of Power over Ethernet, IEEE 802.3af
Product description Port type and quantity	Port 1: 10/100BASE-TX, RJ45, Port 2: 10/100BASE-TX, RJ45, Port 3: 10/100BASE-TX, RJ45, Port 4: 10/100BASE-TX, RJ45
Network size - length of cable	0. 400
Twisted pair (TP) Multimode fiber HCS (MM) 200/230 µm	0 - 100m
Multimode fiber POF (MM) 980/1000 µm	
Multimode fiber (MM) 50/125 μm	
Multimode fiber (MM) 62.5/125 μm	•
Single mode fiber (SM) 9/125 µm Single mode fiber (LH) 9/125 µm (long haul	
transceiver)	
Power requirements	
Operating voltage	Power supply via the backplane of the MICE switch
Power consumption	0.8 W
PoE voltage Service	
Diagnostics Other services	
Ambient conditions	
Operating temperature Storage/transport temperature	0° to +60°C -40° to +70°C
Protective paint on PCB	-40 to +70 C
Relative humidity (non-condensing)	10% to 95%
MTBF	
Mechanical construction	00 404 440
Dimensions (W x H x D)  Mounting	38 mm x 134 mm x 118 mm  Backplane
Weight	n/a
Protection class	IP20
Mechanical stability	
IEC 60068-2-27 shock IEC 60068-2-6 vibration	15 g, 11 ms duration, 18 shocks 1 mm, 2 Hz - 13,2 Hz, 90 min.; 0,7g, 13,2 Hz - 100 Hz, 90 min.; 3,5 mm, 3 Hz - 9 Hz, 10 cycles, 1
ILO 00000-Z-0 VIDIALION	octave/min.; 1g, 9 Hz - 150 Hz, 10 cycles, 1 octave/min
EMC interference immunity	
EN 61000-4-2 electrostatic discharge (ESD)	6 kV contact discharge, 8 kV air discharge
EN 61000-4-3 electromagnetic field EN 61000-4-4 fast transients (burst)	10 V/m (80 - 1000 MHz) 2 kV power line, 1 kV data line
EN 61000-4-4 fast transients (burst) EN 61000-4-5 surge voltage	power line: 2 kV (line/earth), 1 kV (line/line), 1 kV data line
EN 61000-4-6 conducted immunity	3 V (10 kHz - 150 kHz), 10 V (150 kHz - 80 MHz)
EMC emitted immunity	
FCC CFR47 Part 15	FCC CFR47 Part 15 Class A
EN 55022	EN 55022 Class A
Approvals Safety of industrial control equipment	cUL 508
Hazardous locations	cUL 1604 Class1 Div 2 (pending)
Germanischer Lloyd	-
Railway norm	•
Substation	
Scope of delivery and accessories	Module, operating manual
Scope of delivery	

Туре	MM20-Z6Z6Z6Z6SAHH	MM2-4TX1
Order No.	MM20-Z6Z6Z6Z6SAHH	943 722-101
	Fast Ethernet media module for MICE Switches (MS)	Media module for MICE Switches (MS), 10BASE-T and 100BASE-TX
Product description Port type and quantity	Port 1: Fast Ethernet SFP-Slot, Port 2: Fast Ethernet SFP-Slot, Port 3: Fast Ethernet SFP- Slot, Port 4: Fast Ethernet SFP-Slot	4 x 10/100BASE-TX, TP cable, RJ45 sockets, auto-crossing, auto-negotiation, auto-polarity
Network size - length of cable Twisted pair (TP) Multimode fiber (MM) 50/125 µm Multimode fiber (MM) 62.5/125 µm Single mode fiber (SM) 9/125 µm Single mode fiber (LH) 9/125 µm (long haul transceiver)	cf. SFP LWL-module M-Fast-SFP MM cf. SFP LWL-module M-Fast-SFP MM cf. SFP LWL-module M-Fast-SFP SM and M- Fast-SFP SM+ cf. SFP LWL-module M-Fast-SFP LH	0 -100 m
Power requirements Power consumption	4 W	0.8 W
Scope of delivery and accessories Accessories to order separately	ML-MS2/MM labels, 100Mbps SFPs cf. accessories	ML-MS2/MM labels

### MICE > Ethernet / Fast-Ethernet Media Modules

Туре	MM2-4TX1-EEC
Order No.	943 722-151
	Media module for MICE Switches (MS), 10BASE-T and 100BASE-TX
Product description	
Port type and quantity	4 x 10/100BASE-TX, TP cable, RJ45 sockets, auto-crossing, auto-negotiation, auto-polarity
Network size - length of cable Twisted pair (TP) Multimode fiber HCS (MM) 200/230 μm Multimode fiber POF (MM) 980/1000 μm Multimode fiber (MM) 50/125 μm Multimode fiber (MM) 62.5/125 μm Single mode fiber (SM) 9/125 μm Single mode fiber (LH) 9/125 μm (long haul transceiver)	0 -100 m
Power requirements Operating voltage Power consumption PoE voltage	power supply via the backplane of the MICE switch 0.8 W
Service Diagnostics Other services	LEDs (power, link status, data, 100 Mbit/s, auto-negotiation, full duplex, ring port, LED test)
Ambient conditions Operating temperature Storage/transport temperature Protective paint on PCB Relative humidity (non-condensing) MTBF	-40 °C to +70 °C -40 °C to +70 °C optional 10% to 95% 432.8 years; MIL-HDBK 217F: Gb 25 °C
Mechanical construction Dimensions (W x H x D) Mounting Weight Protection class	38 mm x 134 mm x 77 mm  Backplane 170 g IP 20
Mechanical stability IEC 60068-2-27 shock IEC 60068-2-6 vibration	15 g, 11 ms duration, 18 shocks 1 mm, 2 Hz - 13.2 Hz, 90 min.; 0.7g, 13.2 Hz - 100 Hz, 90 min.; 3.5 mm, 3 Hz - 9 Hz, 10 cycles, 1 octave/min.; 1g, 9 Hz - 150 Hz, 10 cycles, 1 octave/min.
EMC interference immunity EN 61000-4-2 electrostatic discharge (ESD) EN 61000-4-3 electromagnetic field EN 61000-4-4 fast transients (burst) EN 61000-4-5 surge voltage EN 61000-4-6 conducted immunity	6 kV contact discharge, 8 kV air discharge 10 V/m (80 - 1000 MHz) 2 kV power line, 1 kV data line power line: 2 kV (line/earth), 1 kV (line/line), 1kV data line 3 V (10 kHz - 150 kHz), 10 V (150 kHz - 80 MHz)
EMC emitted immunity FCC CFR47 Part 15 EN 55022	FCC CFR47 Part 15 Class A EN 55022 Class A
Approvals Safety of industrial control equipment Hazardous locations Germanischer Lloyd Railway norm Substation	cUL 508 (E175531) cUL 1604 Class 1 Div 2 (E203960) optional optional optional
Scope of delivery and accessories Scope of delivery Accessories to order separately	module, operating manual ML-MS2/MM labels

Туре	MM2-4FXM3	MM2-2FXM2
Order No.	943 721-101	943 718-101
	Media module for MICE Switches (MS), 100BASE-FX multi-mode F/O	Media module for MICE Switches (MS), 100BASE-FX multi-mode F/O
Product description Port type and quantity	4 x 100BASE-FX, MM cable, MTRJ sockets	2 x 100BASE-FX, MM cable, SC sockets
Network size - length of cable Multimode fiber (MM) 50/125 μm  Multimode fiber (MM) 62.5/125 μm	0 - 5000 m 8 dB link budget at 1300 nm A = 1 dB/km, 3 dB reserve, B = 800 MHz x m 0 - 4000 m 11 dB link budget at 1300 nm A = 1 dB/km, 3 dB reserve, B = 500 MHz x m	0 - 5000 m 8 dB link budget at 1300 nm A = 1 dB/km, 3 dB reserve, B = 800 MHz x km 0 - 4000 m 11 dB link budget at 1300 nm A = 1 dB/km, 3 dB reserve, B = 500 MHz x km
Power requirements Power consumption	7 W	3,4 W
Service Diagnostics	LEDs (power, link status, data, 100 Mbit/s, full duplex, ring port, LED test)	LEDs (power, link status, data, 100 Mbit/s, full duplex, ring port, LED test)
Ambient conditions Operating temperature Storage/transport temperature Protective paint on PCB MTBF	0 °C to +60 °C standard (optional -40°C to +70°C) -40 °C to +70 °C optional 30.2 years; MIL-HDBK 217F: Gb 25 °C	0 °C to +60 °C standard (optional -40°C to +70°C) -40 °C bis +70 °C optional 83.5 years; MIL-HDBK 217F: Gb 25 °C
Mechanical construction Dimensions (W x H x D) Weight Protection class	38 mm x 134 mm x 77 mm 170 g IP 20	38 mm x 134 mm x 77 mm 170 g IP 20
Mechanical stability IEC 60068-2-6 vibration	1 mm, 2 Hz - 13.2 Hz, 90 min.; 0.7g, 13.2 Hz - 100 Hz, 90 min.; 3.5 mm, 3 Hz - 9 Hz, 10 cycles, 1 octave/min.; 1g, 9 Hz - 150 Hz, 10 cycles, 1 octave/min.	1 mm, 2 Hz - 13.2 Hz, 90 min.; 0.7g, 13.2 Hz - 100 Hz, 90 min.; 3.5 mm, 3 Hz - 9 Hz, 10 cycles, 1 octave/min.; 1g, 9 Hz - 150 Hz, 10 cycles, 1 octave/min.
EMC interference immunity EN 61000-4-3 electromagnetic field EN 61000-4-5 surge voltage	10 V/m (80 - 1000 MHz) power line: 2 kV (line/earth), 1 kV (line/line), 1kV data line	10 V/m (80 - 1000 MHz) power line: 2 kV (line/earth), 1 kV (line/line), 1kV data line
Approvals Hazardous locations	cUL 1604 Class 1 Div 2 (E203960)	cUL 1604 Class 1 Div 2 (E203960)
Scope of delivery and accessories Scope of delivery Accessories to order separately	module, operating manual ML-MS2/MM labels	module, operating manual ML-MS2/MM labels

Туре	MM2-2FXM3/2TX1	MM3-4FLM4
Order No.	943 720-101  Media module for MICE Switches (MS), 100BASE-TX and 100BASE-FX multi-mode F/O	943 760-101  Media module for MICE Switches (MS), 10BASE-FL multi-mode F/O
Product description Port type and quantity	2 x 100BASE-FX, MM cables, MTRJ sockets, 2 x 10/100BASE-TX, TP cables, RJ45 sockets, auto-crossing, auto-negotiation, auto-polarity	4 x 10BASE-FL, MM cables, ST (BFOC/) sokkets
Network size - length of cable Twisted pair (TP) Multimode fiber (MM) 50/125 μm  Multimode fiber (MM) 62.5/125 μm	0 -100 m 0 - 5000 m, 8 dB link budget at 1300 nm, A = 1 dB/km, 3 dB reserve, B = 800 MHz x km 0 - 4000 m, 11 dB link budget at 1300 nm, A = 1 dB/km, 3 dB reserve, B = 500 MHz x km	0 - 2300 m 10 dB link budget at 850 nm A = 3 dB/km, 3 dB reserve, B = 400 MHz x km 0 - 3100 m 13 dB link budget at 850 nm A = 3.2 dB/km, 3 dB reserve, B = 200 MHz x km
Power requirements Power consumption	3,4 W	7 W
Service Diagnostics	LEDs (power, link status, data, 100 Mbit/s, autonegotiation, full duplex, ring port, LED test)	LEDs (power, link status, data, 100 Mbit/s, full duplex, ring port, LED test)
Ambient conditions Operating temperature Storage/transport temperature Protective paint on PCB MTBF Mechanical construction	0 °C to +60 °C standard (optional -40°C to +70°C) -40 °C to +70 °C optional 48.7 years; MIL-HDBK 217F: Gb 25 °C	0 °C to +60 °C -25 °C to +70 °C 49.8 years; MIL-HDBK 217F: Gb 25 °C
Dimensions (W x H x D) Weight Protection class	38 mm x 134 mm x 77 mm 170 g IP 20	38 mm x 134 mm x 118 mm 180 g IP 20
Mechanical stability IEC 60068-2-6 vibration	1 mm, 2 Hz - 13,2 Hz, 90 min.; 0,7g, 13,2 Hz - 100 Hz, 90 min.; 3,5 mm, 3 Hz - 9 Hz, 10 Zyklen, 1 Oktave/min.; 1g, 9 Hz - 150 Hz, 10 Zyklen, 1 Oktave/min.	1 mm, 2 Hz - 13.2 Hz, 90 min.; 0.7g, 13.2 Hz - 100 Hz, 90 min.; 3.5 mm, 3 Hz - 9 Hz, 10 cycles, 1 octave/min.; 1g, 9 Hz - 150 Hz, 10 cycles, 1 octave/min.
EMC interference immunity EN 61000-4-3 electromagnetic field EN 61000-4-5 surge voltage	10 V/m (80 - 1000 MHz) power line: 2 kV (line/earth), 1 kV (line/line), 1 kV data line	10 V/m (80 - 1000 MHz) Power line: 2 kV (line/earth), 1 kV (line/line), 1kV data line
Approvals Hazardous locations	cUL 1604 Class 1 Div 2 (E203960)	cUL 1604 Class 1 Div 2 (E203960)
Scope of delivery and accessories Scope of delivery Accessories to order separately	Module, operating manual ML-MS2/MM labels	module, operating manual ML-MS2/MM labels

Туре	MM3-2FXS2/2TX1	MM3-2FXS2/2TX1-EEC
Order No.	943 762-101	943 762-151
	Media module for MICE Switches (MS), 100BASE-TX and 100BASE-FX single mode F/O	Media module for MICE Switches (MS), 100BASE-TX and 100BASE-FX single mode F/O
Product description		
Port type and quantity	2 x 100BASE-FX, SM cables, SC sockets 2 x 10/100BASE-TX, TP cables, RJ45 sockets, auto-crossing, auto-negotiation, auto-polarity	2 x 100BASE-FX, SM cables, SC sockets 2 x 10/100BASE-TX, TP cables, RJ45 sockets, auto-crossing, auto-negotiation, auto-polarity
Network size - length of cable		
Twisted pair (TP)	0 -100 m	0 -100 m
Single mode fiber (SM) 9/125 μm	0 -32.5 km 16 dB link budget at 1300 nm	0 -32.5 km 16 dB link budget at 1300 nm
	A = 0.4 dB/km, 3 dB reserve, D = 3.5 ps/(nm x	A = 0.4 dB/km, 3 dB reserve, D = 3.5 ps/(nm x
	km)	km)
Power requirements Power consumption	3,4 W	3,4 W
Service	5,111	5,1.11
Diagnostics	LEDs (power, link status, data, 100 Mbit/s, autonegotiation, full duplex, ring port, LED test)	LEDs (power, link status, data, 100 Mbit/s, autonegotiation, full duplex, ring port, LED test)
Ambient conditions Operating temperature	0 °C to +60 °C standard (optional -40°C to +70°C)	-40 °C to +70 °C
Storage/transport temperature	-40 °C to +70 °C	-40 °C to +70 °C
Protective paint on PCB	optional	optional
MTBF	64.9 years; MIL-HDBK 217F: Gb 25 °C	64.9 years; MIL-HDBK 217F: Gb 25 °C
Mechanical construction		
Dimensions (W x H x D) Weight	38 mm x 134 mm x 118 mm 180 g	38 mm x 134 mm x 118 mm
Protection class	IP 20	180 g IP 20
Mechanical stability	11 20	11 20
IEC 60068-2-6 vibration	1 mm, 2 Hz - 13.2 Hz, 90 min.; 0.7g, 13.2 Hz -	1 mm, 2 Hz - 13.2 Hz, 90 min.; 0.7g, 13.2 Hz -
	100 Hz, 90 min.; 3.5 mm, 3 Hz - 9 Hz,	100 Hz, 90 min.; 3.5 mm, 3 Hz - 9 Hz,
	10 cycles, 1 octave/min.; 1g, 9 Hz - 150 Hz, 10 cycles, 1 octave/min.	10 cycles, 1 octave/min.; 1g, 9 Hz - 150 Hz, 10 cycles, 1 octave/min.
EMC interference immunity	cyclos, i octave/iiii.	oyolog, i ootavo/iiiii.
EN 61000-4-3 electromagnetic field	10 V/m (80 - 1000 MHz)	10 V/m (80 - 1000 MHz)
EN 61000-4-5 surge voltage	Power line: 2 kV (line/earth), 1 kV (line/line), 1kV data line	Power line: 2 kV (line/earth), 1 kV (line/line), 1kV data line
Approvals		
Hazardous locations	cUL 1604 Class 1 Div 2 (E203960)	cUL 1604 Class 1 Div 2 (E203960)
Scope of delivery and accessories		
Scope of delivery Accessories to order separately	module, operating manual ML-MS2/MM labels	module, operating manual ML-MS2/MM labels
Accessories to order separately	IVIL-IVIOZ/IVIIVI IADEIS	IVIL-IVIOZ/IVIIVI IADEIS

Type	MM3-1FXL2/3TX1	MM3-4FXM2
Order No.	943 763-101	943 764-101
	Media module for MICE Switches (MS), 100BASE-TX and 100BASE-FX single mode F/O	Media module for MICE Switches (MS), 100Base-FX multi-mode F/O
Product description Port type and quantity	1 x 100BASE-FX, SM cables, 1550 nm, SC sokkets 3 x 10/100BASE-TX, TP cables, RJ45 sockets, auto-crossing, auto-negotiation, auto-polarity	4 x 100Base-FX, MM cable, SC sockets
Network size - length of cable	auto orocomig, auto riogonation, auto polarity	
Twisted pair (TP) Multimode fiber (MM) 50/125 µm  Multimode fiber (MM) 62.5/125 µm	0 -100 m	0 - 5000 m 8 dB link budget at 1300 nm A = 1 dB/km, 3 dB reserve, B = 800 MHz x km 0 - 4000 m 11 dB link budget at 1300 nm A = 1 dB/km, 3 dB reserve, B = 500 MHz x km
Single mode fiber (LH) 9/125 μm (long haul transceiver)	24 -86.6 km 7 - 29 dB link budget at 1550 nm A = 0.3 dB/km, 3 dB reserve, D = 19 ps/(nm x km)	
Power requirements Power consumption	3.4 W	7 W
Service Diagnostics	LEDs (power, link status, data, 100 Mbit/s, autonegotiation, full duplex, ring port, LED test)	LEDs (power, link status, data, 100 Mbit/s, full duplex, ring port, LED test)
Ambient conditions Operating temperature Storage/transport temperature Protective paint on PCB MTBF	0 °C to +60 °C standard (optional -40°C to +70°C) -40 °C to +70 °C optional 76.6 years; MIL-HDBK 217F: Gb 25 °C	0 °C to +60 °C standard (optional -40°C to +70°C) -40 °C to +70 °C optional 59.5 years; MIL-HDBK 217F: Gb 25 °C
Mechanical construction Dimensions (W x H x D) Weight Protection class	38 mm x 134 mm x 118 mm 180 g IP 20	38 mm x 134 mm x 118 mm 180 g IP 20
Mechanical stability IEC 60068-2-6 vibration	1 mm, 2 Hz - 13.2 Hz, 90 min.; 0.7g, 13.2 Hz - 100 Hz, 90 min.; 3.5 mm, 3 Hz - 9 Hz, 10 cycles, 1 octave/min.; 1g, 9 Hz - 150 Hz, 10 cycles, 1 octave/min.	1 mm, 2 Hz - 13.2 Hz, 90 min.; 0.7g, 13.2 Hz - 100 Hz, 90 min.; 3.5 mm, 3 Hz - 9 Hz, 10 cycles, 1 octave/min.; 1g, 9 Hz - 150 Hz, 10 cycles, 1 octave/min.
EMC interference immunity EN 61000-4-3 electromagnetic field EN 61000-4-5 surge voltage	10 V/m Power line: 2 kV (line/earth), 1 kV (line/line), 1kV data line	10 V/m (80 - 1000 MHz) power line: 2 kV (line/earth), 1 kV (line/line), 1kV data line
Approvals Hazardous locations	cUL 1604 Class 1 Div 2 (E203960)	cUL 1604 Class 1 Div 2 (E203960)
Scope of delivery and accessories Scope of delivery Accessories to order separately	module, operating manual ML-MS2/MM labels	module, operating manual ML-MS2/MM labels

Туре	MM3-1FXM2/3TX1	MM3-1FXS2/3TX1
Order No.	943 839-101	943 838-101
	Media module for MICE Switches (MS), 100BASE-TX and 100BASE-FX multi-mode F/O	Media module for MICE Switches (MS), 100BASE-TX and 100BASE-FX single mode F/O
Product description Port type and quantity	1 x 100BASE-FX, MM cables, SC sockets 3 x 10/100BASE-TX, TP cables, RJ45 sockets,	1 x 100BASE-FX, SM cables, SC sockets 3 x 10/100BASE-TX, TP cables, RJ45 sockets,
	auto-crossing, auto-negotiation, auto-polarity	auto-crossing, auto-negotiation, auto-polarity
<b>Network size - length of cable</b> Twisted pair (TP) Multimode fiber (MM) 50/125 μm	0 -100 m 0 - 5000 m 8 dB link budget at 1300 nm A = 1 dB/km, 3 dB reserve, B = 800 MHz x km	0 -100 m
Multimode fiber (MM) 62.5/125 μm	0 - 4000 m 11 dB link budget at 1300 nm A = 1 dB/km, 3 dB reserve, B = 500 MHz x km	
Single mode fiber (SM) 9/125 μm		0 -32.5 km 16 dB link budget at 1300 nm A = 0.4 dB/km, 3 dB reserve, D = 3.5 ps/(nm x km)
Power requirements Power consumption	3,4 W	3,4 W
Service Diagnostics	LEDs (power, link status, data, 100 Mbit/s, autonegotiation, full duplex, ring port, LED test)	LEDs (power, link status, data, 100 Mbit/s, aut negotiation, full duplex, ring port, LED test)
Ambient conditions  Operating temperature	0 °C to +60 °C standard (optional -40°C to +70°C)	0 °C to +60 °C standard (optional -40°C to +70°C)
Storage/transport temperature Protective paint on PCB MTBF	-40 °C to +70 °C optional	-40 °C to +70 °C optional
Mechanical construction	88.2 years; MIL-HDBK 217F: Gb 25 °C	74.9 years; MIL-HDBK 217F: Gb 25 °C
Dimensions (W x H x D) Weight Protection class	38 mm x 134 mm x 118 mm 180 g IP 20	38 mm x 134 mm x 118 mm 180 g IP 20
Mechanical stability		
IEC 60068-2-6 vibration	1 mm, 2 Hz - 13.2 Hz, 90 min.; 0.7g, 13.2 Hz - 100 Hz, 90 min.; 3.5 mm, 3 Hz - 9 Hz, 10 cycles, 1 octave/min.; 1g, 9 Hz - 150 Hz, 10 cycles, 1 octave/min.	1 mm, 2 Hz - 13.2 Hz, 90 min.; 0.7g, 13.2 Hz 100 Hz, 90 min.; 3.5 mm, 3 Hz - 9 Hz, 10 cycles, 1 octave/min.; 1g, 9 Hz - 150 Hz, 1 cycles, 1 octave/min.
EMC interference immunity EN 61000-4-3 electromagnetic field EN 61000-4-5 surge voltage	10 V/m (80 - 1000 MHz) power line: 2 kV (line/earth), 1 kV (line/line), 1kV data line	10 V/m (80 - 1000 MHz) Power line: 2 kV (line/earth), 1 kV (line/line), 1k data line
Approvals Hazardous locations	cUL 1604 Class 1 Div 2 (E203960)	cUL 1604 Class 1 Div 2 (E203960)
Scope of delivery and accessories Scope of delivery Accessories to order separately	module, operating manual ML-MS2/MM labels	module, operating manual ML-MS2/MM labels

Туре	MM3-1FXS2/1FXM2/2TX1	MM3-1FXS2/3TX1-EEC
Order No.	943 929-101	943 838-151
	Media module for MICE Switches (MS), 100BASE-TX and 100BASE-FX multi- single mode F/O	Media module for MICE Switches (MS), 100BASE-TX and 100BASE-FX single mode F/O
Product description		
Port type and quantity	1 x 100BASE-FX, MM, 1 x 100BASE-FX, SM, SC sockets 2 x 10/100BASE-TX, TP cables, RJ45 sockets, auto-crossing, auto-negotiation, auto-polarity	1 x 100BASE-FX, SM cables, SC sockets 3 x 10/100BASE-TX, TP cables, RJ45 sockets, auto-crossing, auto-negotiation, auto-polarity
Network size - length of cable Twisted pair (TP) Multimode fiber (MM) 50/125 μm	0 -100 m 0 - 5000 m 8 dB link budget at 1300 nm	0 -100 m
Multimode fiber (MM) 62.5/125 μm	A = 1 dB/km, 3 dB reserve, B = 800 MHz x km 0 - 4000 m 11 dB link budget at 1300 nm A = 1 dB/km, 3 dB reserve, B = 500 MHz x km	
Single mode fiber (SM) 9/125 μm	0 -32.5 km 16 dB link budget at 1300 nm A = 0.4 dB/km, 3 dB reserve, D = 3.5 ps/(nm x km)	0 -32.5 km 16 dB link budget at 1300 nm A = 0.4 dB/km, 3 dB reserve, D = 3.5 ps/(nm x km)
Power requirements Power consumption	3,4 W	3,4 W
Service Diagnostics	LEDs (power, link status, data, 100 Mbit/s, autonegotiation, full duplex, ring port, LED test)	LEDs (power, link status, data, 100 Mbit/s, autonegotiation, full duplex, ring port, LED test)
Ambient conditions Operating temperature	0 °C to +60 °C standard (optional -40°C to +70°C)	-40 °C to +70 °C
Storage/transport temperature Protective paint on PCB MTBF	-40 °C to +70 °C optional 88.2 years; MIL-HDBK 217F: Gb 25 °C	-40 °C to +70 °C optional 74.9 years; MIL-HDBK 217F: Gb 25 °C
Mechanical construction Dimensions (W x H x D) Weight Protection class	38 mm x 134 mm x 118 mm 180 g IP 20	38 mm x 134 mm x 118 mm 180 g IP 20
Mechanical stability IEC 60068-2-6 vibration	1 mm, 2 Hz - 13.2 Hz, 90 min.; 0.7g, 13.2 Hz - 100 Hz, 90 min.; 3.5 mm, 3 Hz - 9 Hz, 10 cycles, 1 octave/min.; 1g, 9 Hz - 150 Hz, 10 cycles, 1 octave/min.	1 mm, 2 Hz - 13.2 Hz, 90 min.; 0.7g, 13.2 Hz - 100 Hz, 90 min.; 3.5 mm, 3 Hz - 9 Hz, 10 cycles, 1 octave/min.; 1g, 9 Hz - 150 Hz, 10 cycles, 1 octave/min.
EMC interference immunity EN 61000-4-3 electromagnetic field EN 61000-4-5 surge voltage	10 V/m (80 - 1000 MHz) power line: 2 kV (line/earth), 1 kV (line/line), 1kV data line	10 V/m (80 - 1000 MHz) Power line: 2 kV (line/earth), 1 kV (line/line), 1kV data line
Approvals Hazardous locations	cUL 1604 Class 1 Div 2 (E203960)	cUL 1604 Class 1 Div 2 (E203960)
Scope of delivery and accessories Scope of delivery Accessories to order separately	module, operating manual ML-MS2/MM labels	module, operating manual ML-MS2/MM labels

Туре	MM3-4FXS2	MM3-2FXM4/2TX1
Order No.	943 836-101	943 837-101
	Media module for MICE Switches (MS), 100BASE-FX single mode F/O	Media module for MICE Switches (MS), 100BASE-TX and 100BASE-FX multi-mode F/O
Product description Port type and quantity	4 x 100BASE-FX, SM cables, SC sockets	2 x 100BASE-FX, MM cables, ST sockets 2 x 10/100BASE-TX, TP cables, RJ45 sockets, auto-crossing, auto-negotiation, auto-polarity
Network size - length of cable		
Twisted pair (TP) Multimode fiber (MM) 50/125 $\mu m$ Multimode fiber (MM) 62.5/125 $\mu m$		0 -100 m 0 - 5000 m 8 dB link budget at 1300 nm A = 1 dB/km, 3 dB reserve, B = 800 MHz x km 0 - 4000 m
Single mode fiber (SM) 9/125 μm	0 -32.5 km 16 dB link budget at 1300 nm A = 0.4 dB/km, 3 dB reserve, D = 3.5 ps/(nm x km)	11 dB link budget at 1300 nm A = 1 dB/km, 3 dB reserve, B = 500 MHz x km
Power requirements Power consumption	7 W	3,4 W
Service Diagnostics	LEDs (power, link status, data, 100 Mbit/s, auto-	LEDs (power, link status, data, 100 Mbit/s, auto-
Diagnoonoo	negotiation, full duplex, ring port, LED test)	negotiation, full duplex, ring port, LED test)
Ambient conditions	0 °C to 1 CO °C standard (antional 40°C to	0.00 to
Operating temperature	0 °C to +60 °C standard ( optional -40°C to +70°C)	0 °C to +60 °C standard (optional -40°C to +70°C)
Storage/transport temperature	-40 °C to +70 °C	-40 °C to +70 °C
Protective paint on PCB MTBF	optional 59.5 years; MIL-HDBK 217F: Gb 25 °C	optional 80.5 years; MIL-HDBK 217F: Gb 25 °C
Mechanical construction	38 mm x 134 mm x 118 mm	20 mm v 124 mm v 110
Dimensions (W x H x D) Weight	180 g	38 mm x 134 mm x 118 mm 180 g
Protection class	IP 20	IP20
Mechanical stability IEC 60068-2-6 vibration	1 mm, 2 Hz - 13.2 Hz, 90 min.; 0.7g, 13.2 Hz -	1 mm, 2 Hz - 13.2 Hz, 90 min.; 0.7g, 13.2 Hz -
ILO 00000-2-0 VIDIALIOTI	100 Hz, 90 min.; 3.5 mm, 3 Hz - 9 Hz, 10 cycles, 1 octave/min.; 1g, 9 Hz - 150 Hz, 10 cycles, 1 octave/min.	1 mm, 2 Hz - 13.2 Hz, 90 min.; 0.7g, 13.2 Hz - 100 Hz, 90 min.; 3.5 mm, 3 Hz - 9 Hz, 10 cycles, 1 octave/min.; 1g, 9 Hz - 150 Hz, 10 cycles, 1 octave/min.
EMC interference immunity	40 V/ (00 4000 M**)	10.1// (00 1000.1//)
EN 61000-4-3 electromagnetic field EN 61000-4-5 surge voltage	10 V/m (80 - 1000 MHz) Power line: 2 kV (line/earth), 1 kV (line/line), 1kV data line	10 V/m (80 - 1000 MHz) power line: 2 kV (line/earth), 1 kV (line/line), 1kV data line
Approvals Hazardous locations	cUL 1604 Class 1 Div 2 (E203960)	cUL 1604 Class 1 Div 2 (E203960)
Scope of delivery and accessories Scope of delivery	module, operating manual	module, operating manual
Accessories to order separately	ML-MS2/MM labels	ML-MS2/MM labels

Туре	MM3-2FXM2/2TX1-EEC	MM3-4FXM4
Order No.	943 761-151	943 835-101
	Media module for MICE Switches (MS), 100BASE-TX and 100BASE-FX multi-mode F/O	Media module for MICE Switches (MS), 100BASE-FX multi-mode F/O
Product description		
Port type and quantity	2 x 100BASE-FX, MM cables, SC sockets 2 x 10/100BASE-TX, TP cables, RJ45 sockets, auto-crossing, auto-negotiation, auto-polarity	4 x 100BASE-FX, MM cables, ST sockets
Network size - length of cable	0.400	
Twisted pair (TP) Multimode fiber (MM) 50/125 µm	0 -100 m 0 - 5000 m	0 - 5000 m
Waltimode liber (WW) 30/123 μm	8 dB link budget at 1300 nm	8 dB link budget at 1300 nm
	A = 1 dB/km, 3 dB reserve, B = 800 MHz x km	A = 1 dB/km, 3 dB reserve, B = 800 MHz x km
Multimode fiber (MM) 62.5/125 µm	0 - 4000 m	0 - 4000 m
	11 dB link budget at 1300 nm A = 1 dB/km, 3 dB reserve, B = 500 MHz x km	11 dB link budget at 1300 nm A = 1 dB/km, 3 dB reserve, B = 500 MHz x km
Power requirements		
Power consumption	3,4 W	7 W
Service Diagnostics	LEDs (power, link status, data, 100 Mbit/s, autonegotiation, full duplex, ring port, LED test)	LEDs (power, link status, data, 100 Mbit/s, full duplex, ring port, LED test)
Ambient conditions	40.00	
Operating temperature	-40 °C to +70 °C	0 °C to +60 °C standard (optional -40°C to +70°C)
Storage/transport temperature	-40 °C to +70 °C	-40 °C to +70 °C
Protective paint on PCB	optional	optional
MTBF	79.9 years; MIL-HDBK 217F: Gb 25 °C	40 years; MIL-HDBK 217F: Gb 25 °C
Mechanical construction Dimensions (W x H x D)	38 mm x 134 mm x 118 mm	38 mm x 134 mm x 118 mm
Weight	180 g	180 g
Protection class	IP20	IP20
Mechanical stability	4 011 40011 00 1 07 107 11	4 011 40011 00 1 07 10011
IEC 60068-2-6 vibration	1 mm, 2 Hz - 13.2 Hz, 90 min.; 0.7g, 13.2 Hz - 100 Hz, 90 min.; 3.5 mm, 3 Hz - 9 Hz,	1 mm, 2 Hz - 13.2 Hz, 90 min.; 0.7g, 13.2 Hz - 100 Hz, 90 min.; 3.5 mm, 3 Hz - 9 Hz,
	100 Hz, 90 min.; 3.5 mm, 3 Hz - 9 Hz, 10 cycles, 1 octave/min.; 1g, 9 Hz - 150 Hz, 10	100 Hz, 90 min.; 3.5 mm, 3 Hz - 9 Hz, 10 cycles, 1 octave/min.; 1g, 9 Hz - 150 Hz, 10
	cycles, 1 octave/min.	cycles, 1 octave/min.
EMC interference immunity		
EN 61000-4-3 electromagnetic field	10 V/m (80 - 1000 MHz)	10 V/m (80 - 1000 MHz) power line: 2 kV (line/earth), 1 kV (line/line), 1kV
EN 61000-4-5 surge voltage	power line: 2 kV (line/earth), 1 kV (line/line), 1kV data line	data line
Approvals		
Hazardous locations	cUL 1604 Class 1 Div 2 (E203960)	cUL 1604 Class 1 Div 2 (E203960)
Scope of delivery and accessories Scope of delivery	module, operating manual	module, operating manual
Accessories to order separately	ML-MS2/MM labels	ML-MS2/MM labels

Туре	MM3-2AUI	MM3-4TX5
Order No.	943 840-101	943 841-101
	Media module for MICE Switches (MS), 10 Mbit/s HDX in accordance AUI	Media module for MICE Switches (MS), OCTOPUS-Switches 10/100BASE-TX
Product description Port type and quantity	2 x AUI SUB-D 15 poles, male	4 x 10/100BASE-TX, TP cables, M12 sockets (D code), auto-crossing, auto-negotiation, auto-polarity
Network size - length of cable Twisted pair (TP)	50 m	0 -100 m
Power requirements Power consumption	3,5 W	0,8 W
Service Diagnostics	SQE and DTE Power via Management LEDs (power, data, LED test)	LEDs (power, link status, data, 100 Mbit/s, autonegotiation, full duplex, ring port, LED test)
Ambient conditions Operating temperature Storage/transport temperature Protective paint on PCB MTBF	0 °C to +60 °C  -25 °C to +70 °C  70.7 years; MIL-HDBK 217F: Gb 25 °C	0 °C to +60 °C standart (optional -40°C to +70°C) -40 °C to +70 °C optional 432.9 years; MIL-HDBK 217F: Gb 25 °C
Mechanical construction Dimensions (W x H x D) Weight Protection class	38 mm x 134 mm x 118 mm 180 g IP20	38 mm x 134 mm x 118 mm 180 g IP20
Mechanical stability IEC 60068-2-6 vibration	1 mm, 2 Hz - 13.2 Hz, 90 min.; 0.7g, 13.2 Hz - 100 Hz, 90 min.; 3.5 mm, 3 Hz - 9 Hz, 10 cycles, 1 octave/min.; 1g, 9 Hz - 150 Hz, 10 cycles, 1 octave/min.	1 mm, 2 Hz - 13.2 Hz, 90 min.; 0.7g, 13.2 Hz - 100 Hz, 90 min.; 3.5 mm, 3 Hz - 9 Hz, 10 cycles, 1 octave/min.; 1g, 9 Hz - 150 Hz, 10 cycles, 1 octave/min.
EMC interference immunity EN 61000-4-3 electromagnetic field EN 61000-4-5 surge voltage	10 V/m (80 - 1000 MHz) power line: 2 kV (line/earth), 1 kV (line/line), 1kV data line	10 V/m (80 - 1000 MHz) power line: 2 kV (line/earth), 1 kV (line/line), 1kV data line
Approvals Hazardous locations	optional	cUL 1604 Class 1 Div 2 (E203960)
Scope of delivery and accessories Scope of delivery Accessories to order separately	module, operating manual ML-MS2/MM labels	module, operating manual ML-MS2/MM labels, order no.: 943 767-101

### MICE > Realtime Modules

Туре	MM3-2FLM4/2TX1-RT
Order No.  Product description	943 117-004  Media module for MICE Switches (MS), 100BASE-TX und 10BASE-FL multi-mode F/O, support of PTP (IEEE1588)
Port type and quantity	2 x 10BASE-FL, MM cables, ST (BFOC/) sockets 2 x 10/100BASE-TX, TP cables, RJ45-Buchsen, auto-crossing, auto-negotiation, auto-polarity
Network size - length of cable Twisted pair (TP) Multimode fiber HCS (MM) 200/230 μm Multimode fiber POF (MM) 980/1000 μm Multimode fiber (MM) 50/125 μm  Multimode fiber (MM) 62.5/125 μm  Single mode fiber (SM) 9/125 μm Single mode fiber (LH) 9/125 μm (long haul transceiver)	0 - 2300 m 10 dB link budget at 850 nm A = 3 dB/km, 3 dB reserve, B = 400 MHz x km 0 - 3100 m 13 dB link budget at 850 nm A = 3.2 dB/km, 3 dB reserve, B = 200 MHz x km
Power requirements Operating voltage Power consumption PoE voltage	power supply via the backplane of the MICE switch 5 W
Service Diagnostics Other services	LEDs (power, link status, data, 100 Mbit/s, auto-negotiation, full duplex, ring port, LED test) support of PTP (IEEE1588) precision between 2 modules <80ns
Ambient conditions Operating temperature Storage/transport temperature Protective paint on PCB Relative humidity (non-condensing) MTBF	0 °C bis +60 °C standart -25 °C to +70 °C optional 10% to 95% 30,5 Jahre; MIL-HDBK 217F: Gb 25 °C
Mechanical construction Dimensions (W x H x D) Mounting Weight Protection class	38 mm x 134 mm x 118 mm Backplane 180 g IP 20
Mechanical stability IEC 60068-2-27 shock IEC 60068-2-6 vibration	15 g, 11 ms duration, 18 shocks 1 mm, 2 Hz - 13.2 Hz, 90 min.; 0.7g, 13.2 Hz - 100 Hz, 90 min.; 3.5 mm, 3 Hz - 9 Hz, 10 cycles, 1 octave/min.; 1g, 9 Hz - 150 Hz, 10 cycles, 1 octave/min.
EMC interference immunity EN 61000-4-2 electrostatic discharge (ESD) EN 61000-4-3 electromagnetic field EN 61000-4-4 fast transients (burst) EN 61000-4-5 surge voltage EN 61000-4-6 conducted immunity	6 kV contact discharge, 8 kV air discharge 10 V/m (80 - 1000 MHz) 2 kV power line, 1 kV data line Power line: 2 kV (line/earth), 1 kV (line/line), 1kV data line 3 V (10 kHz - 150 kHz), 10 V (150 kHz - 80 MHz)
EMC emitted immunity FCC CFR47 Part 15 EN 55022	FCC CFR47 Part 15 Class A EN 55022 Class A
Approvals Safety of industrial control equipment Hazardous locations Germanischer Lloyd Railway norm Substation	cUL 508 (E175531) cUL 1604 Class 1 Div 2 (E203960) optional optional optional
Scope of delivery and accessories Scope of delivery Accessories to order separately	module, operating manual ML-MS2/MM labels

### Realtime Modules > Versions

Туре	MM3-2FXM2/2TX1-RT	MM3-2FXS2/2TX1-RT
Order No.	943 117-002	943 117-003
	Media module for MICE Switches (MS), 100BASE-TX and 100BASE-FX multi-mode F/O, support of PTP (IEEE1588)	Media module for MICE Switches (MS), 100BASE-TX and 100BASE-FX single mode F/O, support of PTP (IEEE1588)
Product description Port type and quantity	2 x 100BASE-FX, MM cables, SC sockets 2 x 10/100BASE-TX, TP cables, RJ45 sockets, auto-crossing, auto-negotiation, auto-polarity	2 x 100BASE-FX, SM cables, SC sockets 2 x 10/100BASE-TX, TP cables, RJ45 sockets, auto-crossing, auto-negotiation, auto-polarity
Network size - length of cable		beauty
Twisted pair (TP) Multimode fiber (MM) 50/125 µm	0 -100 m 0 - 5000 m 8 dB link budget at 1300 nm A = 1 dB/km, 3 dB reserve, B = 800 MHz x km	0 -100 m
Multimode fiber (MM) 62.5/125 μm  Single mode fiber (SM) 9/125 μm	0 - 4000 m 11 dB link budget at 1300 nm A = 1 dB/km, 3 dB reserve, B = 500 MHz x km	0 -32.5 km 16 dB link budget at 1300 nm A = 0.4 dB/km, 3 dB reserve, D = 3.5 ps/(nm x km)
Power requirements Power consumption	3.4 W	3.4 W
Ambient conditions Operating temperature	0 °C bis +60 °C standart (optional -40°C to +70°C)	0 °C bis +60 °C standart ( optional -40°C to +70°C)
Storage/transport temperature MTBF	-40 °C to +70 °C 39,3 Jahre; MIL-HDBK 217F: Gb 25 °C	-40 °C to +70 °C 33,9 Jahre; MIL-HDBK 217F: Gb 25 °C
Mechanical construction Protection class	IP20	IP 20
EMC interference immunity EN 61000-4-5 surge voltage	power line: 2 kV (line/earth), 1 kV (line/line), 1kV data line	Power line: 2 kV (line/earth), 1 kV (line/line), 1kV data line
Approvals Hazardous locations Railway norm	cUL1604 Class 1 Div 2 (E203960) optional	cUL1604 Class 1 Div 2 (E203960) optional

## Realtime Modules > Versions

Туре	MM3-4TX1-RT	MM3-4TX1-RT-EEC
Order No.	943 117-001	943 955-001
	Media module for MICE Switches (MS), 100BASE-TX, support of PTP (IEEE1588)	Media module for MICE Switches (MS), 100BASE-TX, support of PTP (IEEE1588)
Product description		
Port type and quantity	4 x 10/100BASE-TX, TP cables, auto-crossing, auto-negotiation, auto-polarity	4 x 10/100BASE-TX, TP cables, auto-crossing, auto-negotiation, auto-polarity
Network size - length of cable		
Twisted pair (TP)	0 -100 m	0 -100 m
Power requirements Power consumption	1 W	1 W
Ambient conditions		
Operating temperature	0 °C bis +60 °C standart (optional -40°C to +70°C)	-40 °C to +70 °C
Storage/transport temperature	-40 °C to +70 °C	-40 °C to +70 °C
MTBF	43,2 Jahre; MIL-HDBK 217F: Gb 25 °C	43,2 Jahre; MIL-HDBK 217F: Gb 25 °C
Mechanical construction Protection class	IP20	IP20
EMC interference immunity		-
EN 61000-4-5 surge voltage	power line: 2 kV (line/earth), 1 kV (line/line), 1kV data line	power line: 2 kV (line/earth), 1 kV (line/line), 1kV data line
Approvals		
Hazardous locations Railway norm	cUL1604 Class 1 Div 2 (E203960) optional	cUL 1604 Class 1 Div 2 (E203960) EN50155, EN50121-4

Туре	MM3-2FXM2/2TX1-RT-EEC	MM3-2FXS2/2TX1-RT-EEC
Order No.	943 955-002	943 955-003
	Media module for MICE Switches (MS), 100BASE-TX and 100BASE-FX multi-mode F/O, support of PTP (IEEE1588)	Media module for MICE Switches (MS), 100BASE-TX and 100BASE-FX single mode F/O, support of PTP (IEEE1588)
Product description Port type and quantity	2 x 100BASE-FX, MM cables, SC sockets 2 x 10/100BASE-TX, TP cables, RJ45 sockets, auto-crossing, auto-negotiation, auto-polarity	2 x 100BASE-FX, SM cables, SC sockets 2 x 10/100BASE-TX, TP cables, RJ45 sockets, auto-crossing, auto-negotiation, auto-polarity
Network size - length of cable Twisted pair (TP) Multimode fiber (MM) 50/125 μm  Multimode fiber (MM) 62.5/125 μm	0 -100 m 0 - 5000 m 8 dB link budget at 1300 nm A = 1 dB/km, 3 dB reserve, B = 800 MHz x km 0 - 4000 m 11 dB link budget at 1300 nm A = 1 dB/km, 3 dB reserve, B = 500 MHz x km	0 -100 m
Single mode fiber (SM) 9/125 $\mu m$	A = 1 db/kiii, 3 db leseive, b = 300 lvii iz X kiii	0 -32.5 km 16 dB link budget at 1300 nm A = 0.4 dB/km, 3 dB reserve, D = 3.5 ps/(nm x km)
Power requirements Power consumption	3.4 W	3.4 W
Ambient conditions Operating temperature Storage/transport temperature MTBF	-40°C to +70°C -40°C to +70°C 39,3 Jahre; MIL-HDBK 217F: Gb 25°C	-40 °C to +70 °C -40 °C to +70 °C 33,9 Jahre; MIL-HDBK 217F: Gb 25 °C
Mechanical construction Protection class	IP20	IP 20
EMC interference immunity EN 61000-4-5 surge voltage	power line: 2 kV (line/earth), 1 kV (line/line), 1kV data line	Power line: 2 kV (line/earth), 1 kV (line/line), 1kV data line
Approvals Hazardous locations Railway norm	cUL 1604 Class 1 Div 2 (E203960) EN50155, EN50121-4	cUL 1604 Class 1 Div 2 (E203960) EN50155, EN50121-4



#### MICE > Ethernet / Fast-Ethernet POF media modules

Туре	MM2-2FXP4
Order No.	943 842-101  Media module for MICE Switches (MS), 100BASE-FX multi-mode F/O, POF and HCS
Product description Port type and quantity	2 x 100BASE-FX, MM cables, ST sockets
Network size - length of cable Twisted pair (TP) Multimode fiber HCS (MM) 200/230 μm  Multimode fiber POF (MM) 980/1000 μm	0 - 140 m 9 dB link budget at 650 nm A = 10 dB/km, 3 dB reserve, B = 17 MHz x km 0 - 65 m 14 dB link budget at 650 nm
Multimode fiber (MM) 50/125 μm Multimode fiber (MM) 62.5/125 μm Single mode fiber (SM) 9/125 μm Single mode fiber (LH) 9/125 μm (long haul transceiver)	A = 160 dB/km, 3 dB reserve, B = >10 MHz x km, low-NA-POF
Power requirements Operating voltage Power consumption PoE voltage	power supply via the backplane of the MICE switch 3,4 W
Service Diagnostics Other services	LEDs (power, link status, data, 100 Mbit/s, full duplex, ring port, LED test)
Ambient conditions Operating temperature Storage/transport temperature Relative humidity (non-condensing) MTBF	0 °C bis +60 °C standart (optional -40°C to +70°C) -40 °C to +70 °C 10% to 95% 15,5 Jahre; MIL-HDBK 217F: Gb 25 °C
Mechanical construction Dimensions (W x H x D) Mounting Weight Protection class	38 mm x 134 mm x 77 mm  Backplane 193 g IP 20
Mechanical stability IEC 60068-2-27 shock IEC 60068-2-6 vibration	15 g, 11 ms duration, 18 shocks 1 mm, 2 Hz - 13.2 Hz, 90 min.; 0.7g, 13.2 Hz - 100 Hz, 90 min.; 3.5 mm, 3 Hz - 9 Hz, 10 cycles, 1 octave/min.; 1g, 9 Hz - 150 Hz, 10 cycles, 1 octave/min.
EMC interference immunity EN 61000-4-2 electrostatic discharge (ESD) EN 61000-4-3 electromagnetic field EN 61000-4-4 fast transients (burst) EN 61000-4-5 surge voltage EN 61000-4-6 conducted immunity	4 kV contact discharge, 8 kV air discharge 10 V/m (80 - 1000 MHz) 2 kV power line, power line: 2 kV (line/earth), 1 kV (line/line), 3 V (10 kHz - 150 kHz), 10 V (150 kHz - 80 MHz)
EMC emitted immunity FCC CFR47 Part 15 EN 55022	FCC CFR47 Part 15 Class A EN 55022 Class A
Approvals Safety of industrial control equipment Hazardous locations Germanischer Lloyd Substation Railway norm	cUL 508 (E175531) cUL 1604 Class 1 Div 2 (E203960) optional optional optional
Scope of delivery and accessories Scope of delivery Accessories to order separately	module, operating manual ML-MS2/MM labels

Туре	MM3-4FXP4
Order No.	943 843-101
	Media module for MICE Switches (MS), 100BASE-FX multi-mode F/O, POF and HCS
Product description	
Port type and quantity	4 x 100BASE-FX, MM cables, ST sockets
Ambient conditions MTBF	48,8 Jahre; MIL-HDBK 217F: Gb 25 °C
Mechanical construction	
Weight	324 g
Approvals	
Hazardous locations	cUL1604 Class 1 Div 2 (E203960)

#### MICE > Labelling sheet


Туре	ML-MS2/MM	ML-MS3
Order No.	943 767-001	943 768-001
	Labels for MICE switches (MS2) and MICE media modules (MM)	Labels for MICE switches (MS3)
Number of labels Labels per DIN A 4 sheet	per DIN A 4 sheet: 4 labels for 2000-series switches, 12 labels for 2000/3000-series media modules	per DIN A 4 sheet: 4 labels for 3000-series switches
Scope of delivery and accessories Scope of delivery	10 DIN A4 sheets with labels	10 DIN A4 sheets with labels



#### A closed society.

The industrial Firewall and VPN system EAGLE.





- High-performance industrial security router
- Simple integration into existing networks without interrupting production
- NAT (Network Address Translation), port forwarding and full 1:1 NAT functionality
- Simple commissioning:
   HiDiscovery support and support for the USB autoconfiguration adapter.
- Extensive diagnostic facilities: web-based management, status LEDs, signal contact, logging on SysLog server, integration in HiVision
- Support of redundancy scenarios: Firewall redundancy, redundant Ring Coupling and Dual Homing.
- Separation of subnets (router mode).

Security is crucial to a company's future today. Because there is a risk wherever process and production data flow into interdepartmental data acquisition systems or systems adjust each other in the automation network. Not only from hackers or willful intent but also accidentally. Even accidental actions such as programming errors can paralyze whole machines and production cells – with one mouse click.

Good to know that a no-compromise state-ofthe-art security system guarantees the confidentiality of your data and the availability of communication in your production network: with a distributed and scalable security architecture, the EAGLE system, now in its third generation, guarantees maximum protection of industrial cells and rules out accidental and unauthorized data manipulations.

As co-founder and member of United NetworX, a union of the leading manufacturers of hardware and software components for industrial applications, Hirschmann™ makes a major contribution with its products and services to increasing the security and reliability of data transmission worldwide.






for this family you can find on the following pages:

EAGLE mGuard EAGLE 20 System Accessories Page 220

Accessories







#### Hirschmann™ Competence Center

When it's a question of security in the industrial network reliable products are no longer enough. Therefore the Hirschmann™ Competence Center also offers extensive services all to do with network security. In the area of consulting with an industrial network security audit, security consulting, risk reduction consulting, external penetration test, internal security evaluation and, of course, network planning. In the area of training we offer the following programs: PSd Security with EAGLE, NESd Network Security, FIVd Firewall and VPN technology, HS1d hacker capabilities for system administrators, WSSd practical knowledge Network Security and WITF IT Forensics Workshop. In addition: EAGLE AntiVirus licenses, service contract for EAGLE VPN and support with the installation and configuration, via service hotline and then later Advance Hardware Replacement and warranty extensions.

www.hicomcenter.com

### **EAGLE System > EAGLE 20**

Туре	EAGLE 20 TX/TX
Order No.	Industrial Firewall/VPN-Router (available from Jan. 2009)
Product description	
Modi Port type and quantity	Router, Multi Client Transparent (MCT), PPPoE Trusted Port: 1 x 10/100BASE-TX, TP-cable, RJ45-socket, autocrossing, autonegotiation, autopolarity Untrusted Port: 1 x 10/100BASE-TX, TP-cable, RJ45-socket, autocrossing, autonegotiation, autopolarity
More Interfaces Power supply/signaling contact V.24 interface USB interface	1 x plug-in terminal block, 6-pin 1 x RJ11 socket (serial interface for device configuration) 1 x USB socket (to connect auto-configuration adapter ACA21-USB)
Network size - length of cable Twisted pair (TP) Multimode fiber (MM) 50/125 μm Multimode fiber (MM) 62.5/125 μm Single mode fiber (SM) 9/125 μm	0 - 100 m n/a n/a n/a
Security Stateful inspection firewall Multipoint VPN	firewall rules (incoming/outgoing, modem access, management), IP masquerading, 1-to-1 NAT, DoS limiter, MAC filter, user firewall for external activation of FW rules IPSec, IKEv2, DES, 3DES, AES (-128, -192, -256), Pre-Shared Key, X.509v3 certificates, MD5, SHA-1, NAT-T, Frewall rules for every VPN connection, configuration assistent in the Web-interface, remote enable/disable of connections.
Power requirements Operating voltage Current consumption at 24 V DC	DC 9.6 to 60 V, AC 18 to 30 V max. 6.9 W
Service Management  Diagnostics  Protocols Other services	Command Line Interface (CLI), Web-Interface, Auto-configuration adapter (ACA21-USB), DHCP, HiDiscovery, Industrial HiVision LEDs (power, link status, data, error, ACA, V.24), signal contact (DC 24 V / 1 A), logfile, syslog, configuration check serial, HTTPS, SSH, SNMP V1/V2/V3, LLDP DHCP server/client, DHCP Relay/Option 82, DynDNS, firewall access via V.24 (PPP), SNTP, VLAN support (IEEE 802.3pQ), port forwarding
Redundancy Redundancy functions	use in redundant net-/ring coupling, firewall redundancy (Layer 4), redundant 24 V power inputs
Ambient conditions Operating temperature Storage/transport temperature Relative humidity (non-condensing) MTBF	-40 °C to +60 °C -40 °C to +70 °C 10% to 95% 27.4 years; MIL-HDBK 217F: Gb 25 °C
Mechanical construction Dimensions (W x H x D) Mounting Weight Protection class	60 mm x 145 mm x 125 mm DIN Rail 35 mm 600 g IP 20
Mechanical stability IEC 60068-2-27 shock IEC 60068-2-6 vibration	15 g, 11 ms duration, 18 shocks 1 mm, 2 Hz - 13.2 Hz, 90 min.; 0.7g, 13.2 Hz - 100 Hz, 90 min.; 3.5 mm, 3 Hz - 9 Hz, 10 cycles, 1 octave/min.; 1g, 9 Hz - 150 Hz, 10 cycles, 1 octave/min
EMC interference immunity EN 61000-4-2 electrostatic discharge (ESD) EN 61000-4-3 electromagnetic field EN 61000-4-4 fast transients (burst) EN 61000-4-5 surge voltage EN 61000-4-6 conducted immunity	6 kV contact discharge, 8 kV air discharche 10 V/m (80 - 2000 MHz) 2 kV power line, 1 kV data line power line: 2 kV (linie/earth), 1 kV (linie/line) 3 V (10 kHz - 150 kHz), 10 V (150 kHz - 80 MHz)
EMC emitted immunity FCC CFR47 Part 15 EN 55022	FCC CFR47 Part 15 Class A EN 55022 Class A
Approvals Safety of industrial control equipment Germanischer Lloyd	cUL 508 (pending) Germanischer Lloyd (pending)
Scope of delivery and accessories Scope of delivery Accessories to order separately	device, terminal block, operating instructions, CD-manual rail power supply RPS 30, RPS 80 EEC, RPS 120 EEC, terminal cable, network management Industrial HiVision, modem cable, auto-configuration adpater ACA21-USB, 19" installation frame

## **EAGLE 20** > Versions

Туре	EAGLE 20 TX/SM	EAGLE 20 TX/MM
Order No.	943 987-003	943 987-002
	Industrial Firewall/VPN-Router (available from Jan. 2009)	Industrial Firewall/VPN-Router (available from Jan. 2009)
Product description Port type and quantity	Trusted port: 1 x 10/100BASE-TX, TP-cable, RJ45-socket, autocrossing, autonegotiation, autopolarity Untrusted port: 1 x 100BASE-FX, SM-cable, SC-socket	Trusted port: 1 x 10/100BASE-TX, TP-cable, RJ45-socket, autocrossing, autonegotiation, autopolarity Untrusted port: 1 x 100BASE-FX, MM-cable, SC-socket
Network size - length of cable Twisted pair (TP) Multimode fiber (MM) 50/125 μm  Multimode fiber (MM) 62.5/125 μm  Single mode fiber (SM) 9/125 μm	0 - 100 m n/a n/a 0 - 32.5 km, 16 dB link budget at 1300 nm, A = 0.4 dB/km, 3 dB Reserve, D = 3.5 ps/( nm x km)	0 - 100 m 0 - 5000 m, 8 dB link budget at 1300 nm, A = 1 dB/km, 3 dB Reserve, B = 800 MHz x km 0 - 4000 m, 11 dB link budget at 1300 nm, A = 1 dB/km, 3 dB Reserve, B = 500 MHz x km n/a
Power requirements Current consumption at 24 V DC	max. 8.1 W	max. 8.1 W
Ambient conditions MTBF	25.2 years; MIL-HDBK 217F: Gb 25 °C	26.5 years; MIL-HDBK 217F: Gb 25 °C
Mechanical construction Weight	615 g	615 g

Туре	EAGLE 20 MM/TX	EAGLE 20 MM/MM
Order No.	943 987-004	943 987-005
	Industrial Firewall/VPN-Router (available from	Industrial Firewall/VPN-Router (available from
	Jan. 2009)	Jan. 2009)
Product description Port type and quantity	Trusted port:	Trusted port:
Tot type and quantly	1 x 100BASE-FX, MM-cable, SC-socket Untrusted port: 1 x 10/100BASE-TX, TP-cable, RJ45-socket, autocrossing, autonegotiation, autopolarity	1 x 100BASE-FX, MM-cable, SC-socket Untrusted port: 1 x 100BASE-FX, MM-cable, SC-socket
Network size - length of cable Twisted pair (TP) Multimode fiber (MM) 50/125 μm	0 - 100 m 0 - 5000 m, 8 dB link budget at 1300 nm, A = 1 dB/km, 3 dB Reserve, B = 800 MHz x km	n/a 0 - 5000 m, 8 dB link budget at 1300 nm, A = 1 dB/km, 3 dB Reserve, B = 800 MHz x km
Multimode fiber (MM) 62.5/125 μm	0 - 4000 m, 11 dB link budget at 1300 nm, A = 1 dB/km, 3 dB Reserve, B = 500 MHz x km	0 - 4000 m, 11 dB link budget at 1300 nm, A = 1 dB/km, 3 dB Reserve, B = 500 MHz x km
Single mode fiber (SM) 9/125 μm  Power requirements	n/a	n/a
Current consumption at 24 V DC	max. 8.1 W	max. 9.5 W
Ambient conditions MTBF	26.5 years; MIL-HDBK 217F: Gb 25 °C	25.7 years; MIL-HDBK 217F: Gb 25 °C
Mechanical construction Weight	615 g	630 g

### **EAGLE System > EAGLE mGuard Firewall**

Туре	EAGLE mGuard TX/TX
Order No.	943 011-311
	Industrial Firewall
Product description	D. J. C. J. C. J. T. J. (OOT) J. I.M. II. C. J.
Modi Port type and quantity	Router, Single Client Transparent (SCT) and Multi Client Transparent (MCT), PPPoE, PPTP Trusted Port:  1 x 10/100BASE-TX, TP-cable, RJ45-socket, autocrossing, autonegotiation, autopolarity Untrusted Port:  1 x 10/100BASE-TX, TP-cable, RJ45-socket, autocrossing, autonegotiation, autopolarity
More Interfaces Power supply/signaling contact V.24 interface	1 plug-in terminal block, 6-pin 1 x RJ11 socket
USB interface	1x USB socket
Network size - length of cable Twisted pair (TP) Multimode fiber (MM) 50/125 μm Multimode fiber (MM) 62.5/125 μm Single mode fiber (SM) 9/125 μm Single mode fiber (LH) 9/125 μm (long haul transceiver)	0 - 100 m - - -
Security Stateful inspection firewall	firewall rules (incoming/outgoing, modem access, management), IP masquerading, 1-to-1 NAT, ARP limiter, MAC filter
Multipoint VPN Antivirus protection	- optional: ClamAV-Anti-Virus-Engine (HTTP, FTP, POP3, SMTP)
Power requirements Operating voltage Current consumption at 24 V DC	9.6 to 60V DC, 18V to 32V AC max. 300 mA
Service Diagnostics  Management  Protocols Other services	LEDs (power, link status, data, error, ACA) signaling contact (24 V DC / 1 A), logfile Command Line Interface (CLI), Web-Interface, auto-configuration adapter (ACA21-USB), DHCP, HiDiscovery, Industrial HiVision serial, HTTPS, SSH, SNMP V1/V2/V3, LLDP DHCP server/Client, DHCP Relay/Option 82, DynDNS, firewall access via V.24 (PPP), NTP, VLAN support (IEEE 802.3pQ), port forwarding
Redundancy Redundancy functions	use in redundant net-/ringcoupling, dual homing, firewall redundancy (layer 4), redundant 24 V power
Ambient conditions Operating temperature Storage/transport temperature Relative humidity (non-condensing) MTBF	supply  0 °C to +60 °C  -40 °C to +80 °C  10% to 95%  27.37 years (MIL-HDBK-217F)
Mechanical construction Dimensions (W x H x D) Mounting Weight Protection class	47 mm x 131 mm x 111 mm DIN Rail 35 mm 340 g IP 20
Mechanical stability IEC 60068-2-27 shock IEC 60068-2-6 vibration	15 g, 11 ms duration, 18 shocks 1 mm, 2 Hz - 13,2 Hz, 90 min.; 0,7g, 13,2 Hz - 100 Hz, 90 min.; 3,5 mm, 3 Hz - 9 Hz, 10 cycles, 1 octave/min.; 1g, 9 Hz - 150 Hz, 10 cycles, 1 octave/min
EMC interference immunity EN 61000-4-2 electrostatic discharge (ESD) EN 61000-4-3 electromagnetic field EN 61000-4-4 fast transients (burst) EN 61000-4-5 surge voltage EN 61000-4-6 conducted immunity	6 kV contact discharge, 8 kV air discharche 10 V/m (80 - 2000 MHz) 2 kV power line, 1 kV data line power line: 2 kV (linie/earth), 1 kV (linie/line), 1 kV data line 3 V (10 kHz - 150 kHz), 10 V (150 kHz - 80 MHz)
EMC emitted immunity FCC CFR47 Part 15 EN 55022	FCC CFR47 Part 15 Class A EN 55022 Class A
Approvals Safety of industrial control equipment Germanischer Lloyd	cUL 508 Germanischer Lloyd
Scope of delivery and accessories Scope of delivery Accessories to order separately	device, terminal block, operating instructions, CD-manual rail power supply RPS 30, RPS 80 EEC or RPS 120 EEC, terminal cable, modem cable, HiVision network management, auto-configuration adapter (ACA 21-USB), 19" installation frame

## **EAGLE** mGuard Firewall > Versions

Туре	EAGLE mGuard TX/MM SC	EAGLE mGuard TX/SM SC
Order No.	943 011-312	943 011-313
	Industrial Firewall	Industrial Firewall
Product description Port type and quantity	Trusted Port: 1 x 10/100BASE-TX, TP-cable, RJ45-socket, autocrossing, autonegotiation, autopolarity Untrusted Port: 1 x 100BASE-FX, MM-cable, SC-socket	Trusted Port: 1 x 10/100BASE-TX, TP-cable, RJ45-socket, autocrossing, autonegotiation, autopolarity Untrusted Port: 1 x 100BASE-FX, SM-cable, SC-socket
Network size - length of cable Twisted pair (TP) Multimode fiber (MM) 50/125 μm  Multimode fiber (MM) 62.5/125 μm  Single mode fiber (SM) 9/125 μm	0 - 100 m 0 - 5000 m, 8 dB link budget at 1300 nm, A = 1 dB/km, 3 dB reserve, B = 800 MHz x km 0 - 4000 m, 11 dB link budget at 1300 nm, A = 1 dB/km, 3 dB reserve, B = 500 MHz x km	0 - 100 m - 0 - 32.5 km, 16 dB link budget at 1300 nm, A = 0.4 dB/km, 3 dB reserve, D = 3.5 ps/(nm x km)
transceiver)		
Power requirements Current consumption at 24 V DC	max. 335 mA	max. 350 mA
Ambient conditions MTBF	26.54 years (MIL-HDBK-217F)	25.18 years (MIL-HDBK-217F)

Туре	EAGLE mGuard TX/LH SC	EAGLE mGuard MM SC/TX
Order No.	943 011-314	943 011-315
	Industrial Firewall	Industrial Firewall
Product description		
Port type and quantity	Trusted Port: 1 x 10/100BASE-TX, TP-cable, RJ45-socket, autocrossing, autonegotiation, autopolarity Untrusted Port: 1 x 100BASE-FX, SM-cable, 1550 nm, SC-sokket	Trusted Port:  1 x 100BASE-FX, MM-cable, SC-socket Untrusted Port:  1 x 10/100BASE-TX, TP-cable, RJ45-socket, autocrossing, autonegotiation, autopolarity
Network size - length of cable	0 100	0 100
Twisted pair (TP) Multimode fiber (MM) 50/125 µm	0 - 100 m -	0 - 100 m 0 - 5000 m, 8 dB link budget at 1300 nm, A = 1 dB/km, 3 dB reserve, B = 800 MHz x km
Multimode fiber (MM) 62.5/125 μm	-	0 - 4000 m, 11 dB link budget at 1300 nm, A = 1 dB/km, 3 dB reserve, B = 500 MHz x km
Single mode fiber (SM) 9/125 µm	-	-
Single mode fiber (LH) 9/125 µm (long haul transceiver)	24 - 86.6 km, 7 - 29 dB link budget at 1550 nm A = 0.3 dB/km, 3 dB reserve, D = 19 ps/(nm x km)	-
Power requirements		
Current consumption at 24 V DC	max. 350 mA	max. 350 mA
Ambient conditions MTBF	25.37 years	26.54 years (MIL-HDBK-217F)

## **EAGLE mGuard Firewall > Versions**

Туре	EAGLE mGuard MM SC/MM SC	EAGLE mGuard MM SC/SM SC
Order No.	943 011-316	943 011-317
	Industrial Firewall	Industrial Firewall
Product description Port type and quantity	Trusted Port: 1 x 100BASE-FX, MM-cable, SC-socket Untrusted Port: 1 x 100BASE-FX, MM-cable, SC-socket	Trusted Port: 1 x 100BASE-FX, MM-cable, SC-socket Untrusted Port: 1 x 100BASE-FX, SM-cable, SC-socket
Network size - length of cable Twisted pair (TP) Multimode fiber (MM) 50/125 μm  Multimode fiber (MM) 62.5/125 μm  Single mode fiber (SM) 9/125 μm	- 0 - 5000 m, 8 dB link budget at 1300 nm, A = 1 dB/km, 3 dB reserve, B = 800 MHz x km 0 - 4000 m, 11 dB link budget at 1300 nm, A = 1 dB/km, 3 dB reserve, B = 500 MHz x km -	- 0 - 5000 m, 8 dB link budget at 1300 nm, A = 1 dB/km, 3 dB reserve, B = 800 MHz x km 0 - 4000 m, 11 dB link budget at 1300 nm, A = 1 dB/km, 3 dB reserve, B = 500 MHz x km 0 - 32.5 km, 16 dB link budget at 1300 nm, A = 0,4 dB/km, 3 dB reserve, D = 3.5 ps/(nm x km)
Single mode fiber (LH) 9/125 μm (long haul transceiver)	-	-
Power requirements Current consumption at 24 V DC	max. 400 mA	max. 400 mA
Ambient conditions MTBF	25.76 years (MIL-HDBK-217F)	24.47 years

_	
Туре	EAGLE mGuard MM SC/LH SC
Order No.	943 011-318
	Industrial Firewall
Product description	
Port type and quantity	Trusted Port: 1 x 100BASE-FX, MM-cable, SC-socket
	Untrusted Port:
	1 x 100BASE-FX, SM-cable, 1550 nm, SC-sok-
	ket
Network size - length of cable Twisted pair (TP)	
Multimode fiber (MM) 50/125 µm	0 - 5000 m, 8 dB link budget at 1300 nm,
, , , , , , , , , , , , , , , , , , , ,	A = 1 dB/km, 3 dB reserve, B = 800 MHz x km
Multimode fiber (MM) 62.5/125 μm	0 - 4000 m, 11 dB link budget at 1300 nm,
Single mode fiber (SM) 9/125 µm	A = 1 dB/km, 3 dB reserve, B = 500 MHz x km
Single mode fiber (LH) 9/125 µm (long haul	- 24 - 86,6 km, 7 - 29 dB link budget at 1550 nm
transceiver)	A = 0,3 dB/km, 3 dB reserve, D = 19 ps/(nm x
	km)
Power requirements	
Current consumption at 24 V DC	max. 400 mA
Ambient conditions	
MTBF	24.65 years

#### **EAGLE System > EAGLE mGuard Firewall with VPN**

Туре	EAGLE mGuard VPN TX/TX
Order No.	943 011-301
	Industrial Firewall/VPN-Bundle
Product description Modi Port type and quantity	Router, Single Client Transparent (SCT) and Multi Client Transparent (MCT), PPPoE, PPTP Trusted Port: 1 x 10/100BASE-TX, TP-cable, RJ45-socket, autocrossing, autonegotiation, autopolarity Untrusted Port: 1 x 10/100BASE-TX, TP-cable, RJ45-socket, autocrossing, autonegotiation, autopolarity
More Interfaces Power supply/signaling contact V.24 interface USB interface	1 plug-in terminal block, 6-pin 1 x RJ11 socket 1x USB socket
Network size - length of cable Twisted pair (TP) Multimode fiber (MM) 50/125 μm Multimode fiber (MM) 62.5/125 μm Single mode fiber (SM) 9/125 μm Single mode fiber (LH) 9/125 μm (long haul transceiver)	0 - 100 m - - - -
Security Stateful inspection firewall Multipoint VPN	firewallrules (incoming/outgoing, modem access, management), IP masquerading, 1-to-1 NAT, ARP limiter, MAC filter IPSec, L2TP, DES, 3DES, AES (-128, -192, -256), Pre-Shared Key, X.509v3 certificates, MD5, SHA-1, NAT-T, Firewall rules for every VPN connection
Antivirus protection  Power requirements  Operating voltage  Current consumption at 24 V DC	optional: ClamAV-Anti-Virus-Engine (HTTP, FTP, POP3, SMTP)  DC 9.6 to 60 V, AC 18 to 32 V max. 335 mA
Service Diagnostics  Management  Protocols Other services	LEDs (power, link status, data, error, ACA) signaling contact (24 V DC / 1 A), logfile Command Line Interface (CLI), Web-Interface, auto-configuration adapter (ACA21-USB), DHCP, HiDiscovery, Industrial HiVision serial, HTTPS, SSH, SNMP V1/V2/V3, LLDP DHCP server/client, DHCP Relay/Option 82, DynDNS, firewall access via V.24 (PPP), NTP, VLAN support (IEEE 802.3pQ), port forwarding
<b>Redundancy</b> Redundancy functions	use in redundant net-/ringcoupling, dual homing, firewall redundancy (layer 4), redundant 24 V powersupply
Ambient conditions Operating temperature Storage/transport temperature Relative humidity (non-condensing) MTBF	0 °C to +60°C -40 °C to +80 °C 10% to 95% 27.4 years; MIL-HDBK 217F: Gb 25 °C
Mechanical construction Dimensions (W x H x D) Mounting Weight Protection class	47 mm x 131 mm x 111 mm DIN Rail 35 mm 340 g IP 20
Mechanical stability IEC 60068-2-27 shock IEC 60068-2-6 vibration	15 g, 11 ms duration, 18 shocks 1 mm, 2 Hz - 13,2 Hz, 90 min.; 0,7g, 13,2 Hz - 100 Hz, 90 min.; 3,5 mm, 3 Hz - 9 Hz, 10 cycles, 1 octave/min.; 1g, 9 Hz - 150 Hz, 10 cycles, 1 octave/min
EMC interference immunity EN 61000-4-2 electrostatic discharge (ESD) EN 61000-4-3 electromagnetic field EN 61000-4-4 fast transients (burst) EN 61000-4-5 surge voltage EN 61000-4-6 conducted immunity	6 kV contact discharge, 8 kV air discharche 10 V/m (80 - 2000 MHz) 2 kV power line, 1 kV data line power line: 2 kV (linie/earth), 1 kV (linie/line), 1 kV data line 3 V (10 kHz - 150 kHz), 10 V (150 kHz - 80 MHz)
EMC emitted immunity FCC CFR47 Part 15 EN 55022	FCC CFR47 part 15 class A EN 55022 class A
Approvals Safety of industrial control equipment Germanischer Lloyd	cUL 508 Germanischer Lloyd
Scope of delivery and accessories Scope of delivery Accessories to order separately	device, terminal block, operating instructions, CD-manual rail power supply RPS 30, RPS 80 EEC or RPS 120 EEC, terminal cable, modem cable, HiVision net work management, auto-configuration adapter (ACA 21-USB), 19" installation frame

## **EAGLE mGuard Firewall with VPN > Versions**

Туре	EAGLE mGuard VPN TX/MM SC	EAGLE mGuard VPN TX/SM SC
Order No.	943 011-302	943 011-303
	Industrial Firewall/VPN-Bundle	Industrial Firewall/VPN-Bundle
Product description		
Port type and quantity	Trusted Port: 1 x 10/100BASE-TX, TP-cable, RJ45-socket, autocrossing, autonegotiation, autopolarity Untrusted Port: 1 x 100BASE-FX, MM-cable, SC-socket	Trusted Port:  1 x 10/100BASE-TX, TP-cable, RJ45-socket, autocrossing, autonegotiation, autopolarity Untrusted Port:  1 x 100BASE-FX, SM-cable, SC-socket
Network size - length of cable	0. 400	0 100
Twisted pair (TP) Multimode fiber (MM) 50/125 µm	0 - 100 m 0 - 5000 m, 8 dB link budget at 1300 nm,	0 - 100 m
Multimode liber (MIM) 30/123 pm	A = 1 dB/km, 3 dB reserve, B = 800 MHz x km	
Multimode fiber (MM) 62.5/125 μm	0 - 4000 m, 11 dB link budget at 1300 nm, A = 1 dB/km, 3 dB reserve, B = 500 MHz x km	-
Single mode fiber (SM) 9/125 μm	-	0 - 32.5 km, 16 dB link budget at 1300 nm, A = 0,4 dB/km, 3 dB reserve, D = 3.5 ps/(nm x km)
Single mode fiber (LH) 9/125 µm (long haul transceiver)	-	- '
Power requirements		
Operating voltage	DC 9.6 to 60 V, AC 18 to 32 V	DC 9.6 to 60 V, AC 18 to 32 V
Ambient conditions MTBF	26.5 years; MIL-HDBK 217F: Gb 25 °C	25.2 years; MIL-HDBK 217F: Gb 25 °C

Туре	EAGLE mGuard VPN TX/LH SC	EAGLE mGuard VPN MM SC/TX
Order No.	943 011-304	943 011-305
	Industrial Firewall/VPN-Bundle	Industrial Firewall/VPN-Bundle
Product description		
Port type and quantity	Trusted Port: 1 x 10/100BASE-TX, TP-cable, RJ45-socket, autocrossing, autonegotiation, autopolarity Untrusted Port: 1 x 100BASE-FX, SM-cable, 1550 nm, SC-sokket	Trusted Port:  1 x 100BASE-FX, MM-cable, SC-socket Untrusted Port:  1 x 10/100BASE-TX, TP-cable, RJ45-socket, autocrossing, autonegotiation, autopolarity
Network size - length of cable	0. 100	0 100
Twisted pair (TP) Multimode fiber (MM) 50/125 µm	0 - 100 m -	0 - 100 m 0 - 5000 m, 8 dB link budget at 1300 nm, A = 1 dB/km, 3 dB reserve, B = 800 MHz x km
Multimode fiber (MM) 62.5/125 μm	-	0 - 4000 m, 11 dB link budget at 1300 nm, A = 1 dB/km, 3 dB reserve, B = 500 MHz x km
Single mode fiber (SM) 9/125 µm	-	-
Single mode fiber (LH) 9/125 μm (long haul transceiver)	24 - 86.6 km, 7 - 29 dB link budget at 1550 nm A = 0.3 dB/km, 3 dB reserve, D = 19 ps/(nm x km)	-
Power requirements		
Operating voltage	DC 9.6 to 60 V, AC 18 to 32 V	9.6 to 60V DC, 18V to 32V AC
Ambient conditions MTBF	25.4 years; MIL-HDBK 217F: Gb 25 °C	26.5 years; MIL-HDBK 217F: Gb 25 °C

## **EAGLE mGuard Firewall with VPN > Versions**

Туре	EAGLE mGuard VPN MM SC/MM SC	EAGLE mGuard VPN MM SC/SM SC
Order No.	943 011-306	943 011-307
	Industrial Firewall/VPN-Bundle	Industrial Firewall/VPN-Bundle
Product description		
Port type and quantity	Trusted Port: 1 x 100BASE-FX, MM-cable, SC-socket Untrusted Port: 1 x 100BASE-FX, MM-cable, SC-socket	Trusted Port: 1 x 100BASE-FX, MM-cable, SC-socket Untrusted Port: 1 x 100BASE-FX, SM-cable, SC-socket
Network size - length of cable	, ,	
Twisted pair (TP)	-	-
Multimode fiber (MM) 50/125 μm	0 - 5000 m, 8 dB link budget at 1300 nm,	0 - 5000 m, 8 dB link budget at 1300 nm,
NA III	A = 1 dB/km, 3 dB reserve, B = 800 MHz x km	A = 1 dB/km, 3 dB reserve, B = 800 MHz x km
Multimode fiber (MM) 62.5/125 μm	0 - 4000 m, 11 dB link budget at 1300 nm, A = 1 dB/km, 3 dB reserve, B = 500 MHz x km	0 - 4000 m, 11 dB link budget at 1300 nm, A = 1 dB/km, 3 dB reserve, B = 500 MHz x km
Single mode fiber (SM) 9/125 µm		0 - 32.5 km, 16 dB link budget at 1300 nm, A = 0.4 dB/km, 3 dB reserve, D = 3.5 ps/(nm x km)
Single mode fiber (LH) 9/125 µm (long haul transceiver)	-	-
Power requirements		
Operating voltage	DC 9.6 to 60 V, AC 18 to 32 V	DC 9.6 to 60 V, AC 18 to 32 V
Ambient conditions MTBF	25,8 years; MIL-HDBK 217F: Gb 25 °C	24.5 years; MIL-HDBK 217F: Gb 25 °C

Type	EAGLE mGuard VPN MM SC/LH SC
Order No.	943 011-308
	Industrial Firewall/VPN-Bundle
Product description Port type and quantity	Trusted Port: 1 x 100BASE-FX, MM-cable, SC-socket Untrusted Port: 1 x 100BASE-FX, SM-cable, 1550 nm, SC-sok- ket
Network size - length of cable Twisted pair (TP) Multimode fiber (MM) 50/125 μm  Multimode fiber (MM) 62.5/125 μm  Single mode fiber (SM) 9/125 μm  Single mode fiber (LH) 9/125 μm (long haul transceiver)	- 0 - 5000 m, 8 dB link budget at 1300 nm, A = 1 dB/km, 3 dB reserve, B = 800 MHz x km 0 - 4000 m, 11 dB Link Budget bei 1300 nm, A = 1 dB/km, 3 dB Reserve, B = 500 MHz x km - 24 - 86.6 km, 7 - 29 dB link budget at 1550 nm A = 0.3 dB/km, 3 dB reserve, D = 19 ps/(nm x km)
Power requirements	DO 0 C t- CO V AO 10 V t- 00 V
Operating voltage	DC 9.6 to 60 V, AC 18 V to 32 V
Ambient conditions MTBF	27.4 years; MIL-HDBK 217F: Gb 25 °C



#### Cables are out of a job.

We are against slow connections in industry: BAT 54/54M and BAT 54 Rail Wireless Ethernet AP/AC's.





Future-safe radio technology:

- Industrial Wireless LAN Access
   Points and Clients as well as industrial dualband ruggedized switches WLAN access points and clients with 2 independant WLAN modules for harsh environmental conditions.
- Simple system integration of proven standards IEE 802.11
   a, b, g, h, i.
- Data rate up to max. 108Mbit/s.
- Secure encryption:
   IEEE 802.11i/WPA2 with
   passphrase or 802.1x and
   hardwareaccelerated AES,
   LEPS, Closed Network,
   WEP64, WEP128, WEP152.
- Industrially compatible versions for indoor and outdoor applications up to IP65.
- Power-over Ethernet power supply.

Good advice was expensive till now, when in vehicle testing, mobile service applications or in logistics, workplaces were located outside cablebound networks. Breakages in connections, variations in transmission quality and the absence of standards were good arguments against the use of Wireless LAN in industry. Wireless technology was not even considered in remote monitoring of tanks and pump stations, as a "flexible control room" on site, or in semiconductor production, where even a little freedom of movement would be welcome as a supplement to the existing LAN systems. With its competence in the

field of networks and antennas, Hirschmann™ offers you a secure as well as systematic solution: BAT Wireless Ethernet AP/AC is a reliable comprehensive package with proven technology, tested by us and installed for our customers at site. While we cannot be completely free of cables, we do offer you unprecedented mobility. Because Wireless LAN AP/AC technology will take your employees way beyond the point where cables have long bitten the dust.

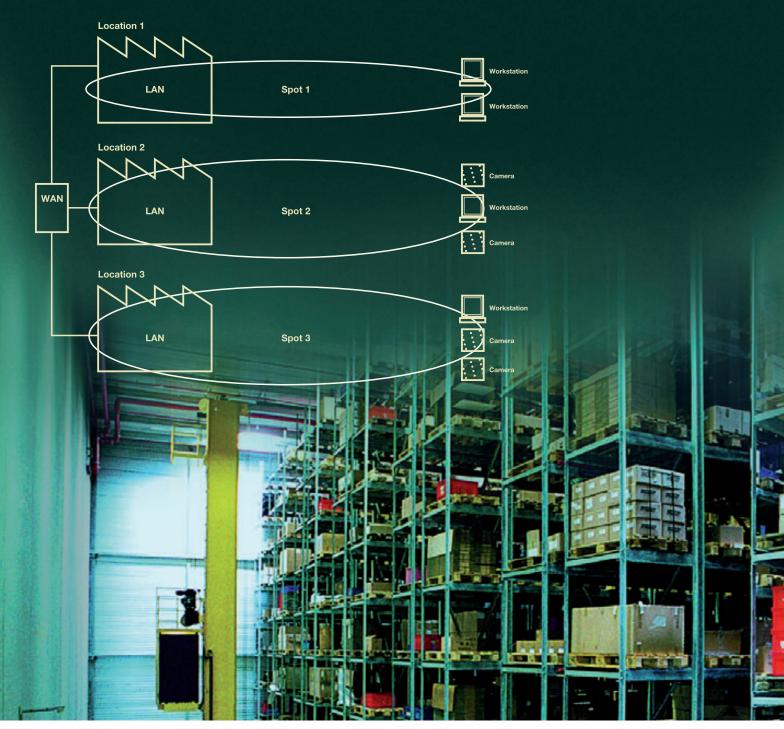


BAT54-Rail BAT54-F

#### Accessories

for this family you can find on the following pages: System Accessories Page 220





#### Hirschmann™ Competence Center

When it's a question of the installation, the operation and support of industrial WLAN networks you are well looked after by the Hirschmann™ Competence Center. Our consulting services range from Wireless Site Survey through Wireless and Mobile Computing Consulting to Network Design. We offer the following trainings for this: Wireless LAN with BAT, WLAd Wireless LAN application principles, WLSd Wireless LAN security concepts and WLHd WLAN hacking. In addition, we support you with the installation and configuration via our service hotline and later with Advance Hardware Replacement and warranty extensions.

www.hicomcenter.com

## Wireless LAN > Chassis

Туре	BAT54-Rail
Order No.	943 926-001
Durdout description	Dualband Industrial Wireless LAN Access Point/Client with two independent radio modules with IEEE 802.11a/b/g/h/i
Product description Port type and quantity	2 x WLAN interfaces, up to 8 SSIDs per WLAN interface, two LAN ports 10/100BASE-TX, autosensing, Power over Ethernet according to IEEE 802.3af
Radio technology Antenna connector Range Transmission rate  Encryption	4 x RP-SMA jack antenna connectors Up to 20 km with external antenna (depending on type of antenna, frequency range and data rate) 54 Mbps according to IEEE 802.11g (fallback to 48, 36, 24, 18, 12, 9, 6 Mbps, Automatic Rate Selection), compatible to IEEE 802.11b (11, 5,5, 2, 1 Mbps, Automatic Rate Selection), 802.11 b/g compatability mode or pure g or pure b selectable. 54 Mbps according to IEEE 802.11a/h (fallback to 48, 36, 24, 18, 12, 9, 6 Mbpss, Automatic Rate Selection), Super A/G with Turbo Mode (108 MBps), Bursting, Compression, fully compliant to ETSI requirements with TPC and DFS IEEE 802.11i/ WPA2 with passphrase or 802.1x and hardware-accelerated AES, user authentication
Frequency band Modulation	by 802.1x /EAP or LEPS, IEEE 802.1x supplicant in client mode, WPA/TKIP, WEP, access-control lists, WLAN port and protocol filter, RADIUS client and server, built-in firewall with QoS, port filter, protocol filter, IDS and DoS protection, PMK caching and preauthentication for fast roaming with IEEE 802.1x  2 x independent radio modules, each 2.4 GHz and 5 GHz: 2400-2483,5 MHz (ISM) and 5150-5850 MHz 22M0F7D(DSSS/OFDM) @ 2.4 GHz 20M0G7D (OFDM) @ 5 GHz
Receiver sensitivity  Radio topology Roaming	2.4 GHz 802.11b: -87 dBm @ 11 Mbps, -94 dBm @ 1 Mbps; 2.4 GHz 802.11g: -87 dBm @ 6 Mbps, -70 dBm @ 54 Mbps; 5 GHz 802.11a/h: -87 dBm @ 6 Mbps, -67 dBm @ 54 Mbps WLAN access point, bridge, router, point-to-point, client, client-bridge mode, fixed mesh with RSTP seamless handover between radio cells, IAPP support, IEEE 802.11d support, background scanning for rogue AP detection and fast roaming, support of IEEE 802.11e (WME), preauthentication and
Radio Power	PMK caching with IEEE 802.1x 2.4 GHz 802.11b: +19 dBm @1 and 2 Mbps, +19 dBm @ 5.5 and 11 Mbps, 2,4 GHz 802.11g: +19 dBm @ 6 Mbps, +14 dBm @ 54 Mbps, 5 GHz 802.11a/h: +18 dBm @ 6 Mbps, +12 dBm @ 54 Mbps with TPC and DFS, Power Reduction in 1dB steps down to 0.5 dBm minimum
Power requirements Operating voltage  Current consumption at 24 V DC Current consumption	2 x DC 24 V; DC 12 V external power supply (230 V) 2 x Power over Ethernet according to IEEE802.3af; all power supllies redundant to each other 417 mA DC 12 V: 625 mA; DC 24 V: 417 mA; PoE (48 V DC): 167 mA
Service Diagnostics  Management	Extensive LOG and TRACE options, PING and TRACEROUTE for checking connections, LANmonitor status display, internal logging buffer for SYSLOG and firewall events, monitor mode for Ethernet ports, WLANmonitor for WLAN network overview and Rogue AP detection SNMP management via SNMP V2, private MIB exportable by WEBconfig, MIB II; Remote configuration with Telnet/SSL, SSH, browser (HTTP/HTTPS), TFTP or SNMP, firmware upload via HTTP/HTTPS or TFTP; Support of up to 4094 VLAN IDs for WLAN connections, 256 simultaneously usable VLAN tags for 802.11 clients
Other services	Warning via e-mail, SNMP-Traps and SYSLOG; Remote management and configuration by modem support via LAN (DSL) or serial port
Ambient conditions Operation temperature Storage/transport temperature Relative humidity (non-condensing) MTBF	-20 °C to +50 °C -40 °C to +70 °C max. 95% 43.3 years
Mechanical construction Dimensions (W x H x D) Mounting	80 mm x 100 mm x 135 mm for wall and Din Rail mounting
Approvals Safety of information technology equipment Radio Environmental	EN 60950 EN 300328, EN 301893, notified in all countries of EU. For other notifications or certifications please refer to INET-Sales@hirschmann.de EN 61131 for operation in automation environment EMC approval for E1 certification (cars and vehicles) available
Scope of delivery and accessories Scope of delivery	device, CD, serial cable, Ethernet cable (3 m), 2 x 3-dBi-dipol - dualband antennas, 2 x 50 Ohm terminators, rail mount material

## Chassis > Versions

Туре	BAT54-Rail - FCC	BAT54-Rail Client
Order No.	943 926-002	943 926-501
	Dualband Industrial Wireless LAN Access Point/Client with two independent radio modules with IEEE 802.11a/b/g/h/i. With FCC-approval for USA and Canada.	Dualband industrial Wireless LAN access point/client with one radio module with IEEE 802.11a/b/g/h/i
Product description Port type and quantity	2 x WLAN interfaces, up to 8 SSIDs per WLAN interface, two LAN ports 10/100BASE-TX, autosensing, Power over Ethernet according to IEEE 802.3af	1 x WLAN interface, one LAN port 10/100 BASE-TX, autosensing, Power over Ethernet according to IEEE 802.3af
Radio technology Antenna connector Transmission rate	4 x RP-SMA jack antenna connectors 54 Mbps according to IEEE 802.11g (Fallback to 48, 36, 24, 18, 12, 9, 6 Mbps, Automatic Rate Selection), compatible to IEEE 802.11b (11, 5,5, 2, 1 Mbps, Automatic Rate Selection), 802.11 b/g compatability mode or pure g or pure b selectable. 54 Mbps according to IEEE 802.11a/h (fallback to 48, 36, 24, 18, 12, 9, 6 Mbpss, Automatic Rate Selection), Super A/G with Turbo Mode (108 MBps), Bursting, Compression, fully compliant to ETSI require- ments with TPC and DFS	2 x RP-SMA jack antenna connectors 54 Mbps according to IEEE 802.11g (fallback to 48, 36, 24, 18, 12, 9, 6 Mbps, Automatic Rate Selection), compatible to IEEE 802.11b (11, 5,5, 2, 1 Mbps, Automatic Rate Selection), 802.11 b/g compatability mode or pure g or pure b selectable. 54 Mbps according to IEEE 802.11a/h (fallback to 48, 36, 24, 18, 12, 9, 6 Mbpss, Automatic Rate Selection), Super A/G with Turbo Mode (108 MBps), Bursting, Compression, fully compliant to ETSI require- ments with TPC and DFS
Encryption Frequency band	IEEE 802.11i / WPA2 with passphrase or 802.1x and hardware-accelerated AES, user authentication by 802.1x /EAP or LEPS, IEEE 802.1x supplicant in client mode, WPA/TKIP, WEP, access-control lists, WLAN port and protocol filter, RADIUS client and server, built-in firewall with QoS, port filter, protocol filter, IDS and DoS protection, PMK caching and preauthentication for fast roaming with IEEE 802.1x 2 x independent radio modules, each 2.4 GHz and 5 GHz:	IEEE 802.11i / WPA2 with passphrase or 802.1x and hardware-accelerated AES, user authentication by 802.1x /EAP, IEEE 802.1x supplicant in client mode, WPA/TKIP, WEP, access-control lists, WLAN port and protocol filter, RADIUS client, built-in firewall with QoS, port filter, protocol filter, PMK caching and preauthentication for fast roaming with IEEE 802.1x 1 x radio module, 2.4 GHz and 5 GHz: 2400-2483.5 MHz (ISM) and 5170-5810 MHz
Radio topology	2400-2483,5 MHz (ISM) and 5150-5850 MHz WLAN access point, bridge, router, point-to-point, client, client-bridge mode, fixed mesh with RSTP	WLAN access client-, client-bridge-modus, fixed mesh with RSTP
Roaming	Seamless handover between radio cells, IAPP support, IEEE 802.11d support, background scanning for rogue AP detection and fast roaming, support of IEEE 802.11e (WME), preauthentication and PMK caching with IEEE 802.1x	Soft Roaming, seamless handover between radio cells, IAPP support, IEEE 802.11d support, background scanning for rogue AP detection and fast roaming, support of IEEE 802.11e (WME), preauthentication and PMK caching with IEEE 802.1x
Power requirements Operating voltage	2 x DC 24 V; DC 12 V external power supply (230 V) 2 x Power over Ethernet according to IEEE802.3af; all power supllies redundant to each other	2 x DC 24 V; DC 12 V external power supply (230 V) 1 x Power over Ethernet according to IEEE802.3af; all power supllies redundant to each other
Service Other services	Warning via e-mail, SNMP-Traps and SYSLOG; Remote management and configuration by modem support via LAN (DSL) or serial port	Warning via e-mail, SNMP-Traps and SYSLOG; Remote management and configuration by modem support via LAN (DSL) or serial port
Ambient conditions Operation temperature	-20 °C to +50 °C	-20 °C to +50 °C
Approvals Radio	FCC IDENTIFIER: U99BAT54RAIL, IC Certification Number: 4019A-BAT54R; For other notifications or certifications please refer to INET-Sales@hirschmann.de	EN 300328, EN 301893, notified in all countries of EU. For other notifications or certifications please refer to INET-Sales@hirschmann.de
Scope of delivery and accessories Scope of delivery	Device, CD, serial cable, Ethernet cable (3 m), 2 x 3-dBi-Dipol - Dualband antennas, 2 x 50 Ohm terminators, Rail mount material	Device, CD, serial cable, Ethernet cable (3 m), 2 x 3-dBi-Dipol - Dualband antennas, 1 x 50 Ohm terminators, Rail mount material
Accessories to order separately	External antennas for 802.11b/g and 802.11a/h operation; adapter cable and surge arrestor	External antennas for 802.11b/g and 802.11a/h operation; adapter cable and surge arrestor

### Chassis > Versions

Туре	BAT54-Rail Client - FCC
Order No.	943 926-502
	Dualband industrial Wireless LAN access point/client with two independent radio modules with IEEE 802.11a/b/g/h/i. With FCC-approval for USA and Canada.
Product description Port type and quantity	1 x WLAN interface, up to 8 SSIDs, 1 x LAN port 10/100 BASE-TX, autosensing, Power over Ethernet according to IEEE 802.3af
Radio technology	
Antenna connector Transmission rate	2 x RP-SMA jack antenna connectors 54 Mbps according to IEEE 802.11g (Fallback to 48, 36, 24, 18, 12, 9, 6 Mbps, Automatic Rate Selection), compatible to IEEE 802.11b (11, 5,5, 2, 1 Mbps, Automatic Rate Selection), 802.11 b/g compatability mode or pure g or pure b selectable. 54 Mbps according to IEEE 802.11a/h (fallback to 48, 36, 24, 18, 12, 9, 6 Mbpss, Automatic Rate Selection), Super A/G with Turbo Mode (108 MBps), Bursting, Compression, fully compliant to ETSI require- ments with TPC and DFS
Encryption	IEEE 802.11i / WPA2 with passphrase or 802.1x and hardware-accelerated AES, user authentication by 802.1x/EAP, IEEE 802.1x supplicant in client mode, WPA/TKIP, WEP, access-control lists, WLAN port and protocol filter, RADIUS client, built-in firewall with QoS, port filter, protocol filter, PMK caching and preauthentication for fast roaming with IEEE 802.1x
Frequency band	1 x radio module, 2.4 GHz and 5 GHz: 2400-2483.5 MHz (ISM) and 5170-5810 MHz
Radio topology	WLAN access client-, client-bridge-modus, fixed mesh with RSTP Soft Roaming, seamless handover between
Roaming	radio cells, IAPP support, IEEE 802.11d support, background scanning for rogue AP detection and fast roaming, support of IEEE 802.11e (WME), preauthentication and PMK caching with IEEE 802.1x
Power requirements Operating voltage	2 x DC 24 V; DC 12 V external power supply (230 V) 1 x Power over Ethernet according to IEEE802.3af; all power supllies redundant to each other
Service Other services	[Änderungsvorschlag]
Ambient conditions Operation temperature	-30 °C to +50 °C
Approvals Radio	FCC IDENTIFIER: U99BAT54RAIL IC certification number: 4019A-BAT54R For other notifications or certifications please refer to INET-Sales@hirschmann.de
Scope of delivery and accessories Scope of delivery	Device, CD, serial cable, Ethernet cable (3 m), 2 x 3-dBi-Dipol - Dualband antennas, Rail mount material, 1 x 50 Ohm terminator
Accessories to order separately	External antennas for 802.11b/g and 802.11a/h operation; adapter cable and surge arrestor

#### Wireless LAN > Chassis

Туре	BAT54-F
Order No.	943 959-111
	86 86 B
	100
	ASI
	6 000
	A POPULATION OF THE POPULATION
	Dualband Ruggedized Industrial Wireless LAN Access Point/Client with two independent radio
	modules with IEEE 802.11a/b/g/h/i for installation in harsh environment
Product description	
Port type and quantity	2 x WLAN interfaces, up to 8 SSIDs per WLAN interface, one LAN port 10/100BASE-TX, autosen-
	sing, Power over Ethernet according to IEEE 802.3af
Radio technology	
Antenna connector	4 x N-type jack antenna connectors
Range	Up to 20 km with external antenna (depending on type of antenna, frequency range and data rate)
Transmission rate	54 Mbps according to IEEE 802.11g (fallback to 48, 36, 24, 18, 12, 9, 6 Mbps, Automatic Rate
	Selection), compatible to IEEE 802.11b (11, 5,5, 2, 1 Mbps, Automatic Rate Selection), 802.11 b/g
	compatability mode or pure g or pure b selectable. 54 Mbps according to IEEE 802.11a/h (fallback
	to 48, 36, 24, 18, 12, 9, 6 Mbpss, Automatic Rate Selection), Super A/G with Turbo Mode (108
	MBps), Bursting, Compression, fully compliant to ETSI requirements with TPC and DFS
Encryption	IEEE 802.11i / WPA2 with passphrase or 802.1x and hardware-accelerated AES, user authentication
	by 802.1x /EAP or LEPS, IEEE 802.1x Supplicant in Client Mode, WPA/TKIP, WEP, access-control
	lists, WLAN port and protocol filter, RADIUS client and server, Built-in Firewall with QoS, port filter,
	protocol filter, IDS and DoS protection, PMK-Caching and Preauthentication for fast roaming with
For any and have d	IEEE 802.1x
Frequency band	2 x independent radio modules, each 2.4 GHz and 5 GHz:
Madulation	2400-2483,5 MHz (ISM) and 5170-5810 MHz
Modulation	22M0F7D(DSSS/OFDM) @ 2,4 GHz
Receiver sensitivity	20M0G7D (OFDM) @ 5 GHz 2.4 GHz 802.11b: -87 dBm @ 11 Mbit/s, -94 dBm @ 1 Mbit/s;
neceiver sensitivity	2.4 GHz 802.11g: -87 dBm @ 6 Mbit/s, -70 dBm @ 54 Mbit/s;
	2.4 GHz 802.11g: -87 dBm @ 6 Mbit/s, -70 dBm @ 54 Mbit/s, 5 GHz 802.11a/h: -87 dBm @ 6 Mbit/s, -67 dBm @ 54 Mbit/s
Radio topology	WLAN Access Point, Bridge, Router, Point-to-Point, Client, Client-Bridge Mode, fixed mesh with
Tiadio topology	RSTP
Roaming	Seamless handover between radio cells, IAPP support, IEEE 802.11d support, Background scannin
Hoaming	for rogue AP detection and fast roaming, Support of IEEE 802.11e (WME), preauthentication and
	PMK caching with IEEE 802.1x
Radio Power	2.4 GHz 802.11b: +19dBm @1 and 2 Mbps, +19dBm @ 5.5 and 11 Mbps, 2,4 GHz 802.11g: +19
That is a second of the second	dBm @ 6 Mbps, +14 dBm @ 54 Mbps,
	5 GHz 802.11a/h: +18 dBm @ 6 Mbps, +12 dBm @ 54 Mbps with TPC and DFS, Power Reduction
	1dB steps down to 0.5 dBm minimum
Power requirements	
Operating voltage	2 x DC 24 V; 1 x Power-over-Ethernet according to IEEE802.3af; all power supplies redundant to
	each other
Current consumption at 24 V DC	417 mA
Current consumption	DC 24 V: 417 mA; PoE (DC 48 V): 167 mA
Service	
Diagnostics	Extensive LOG and TRACE options, PING and TRACEROUTE for checking connections, LANmonito
	status display, internal logging buffer for SYSLOG and firewall events, monitor mode for Ethernet
	ports, WLANmonitor for WLAN network overview and Rogue AP detection
Management	SNMP management via SNMP V2, private MIB exportable by WEBconfig, MIB II
	Remote configuration with Telnet/SSL, SSH, browser (HTTP/HTTPS), TFTP or SNMP, firmware uplo-
	ad via HTTP/HTTPS or TFTP
	Support of up to 4094 VLAN IDs for WLAN connections, 256 simultaneously usable VLAN tags for
011	802.11 clients
Other services	Warning via e-mail, SNMP-Traps and SYSLOG; Remote management and configuration by modem
A 1	support via LAN (DSL) or serial port
Ambient conditions	00 °C up to . FE °C
Operation temperature	-20 °C up to +55 °C
Storage/transport temperature	-40 °C up to +70 °C max. 95%
Relative humidity (non-condensing) MTBF	43.3 years
	To.U years
Mechanical construction Dimensions (W x H x D)	261 mm x 189 mm x 55 mm
	for wall and mast mounting
Mounting	ioi waii anu masi mounting
Approvals	EN COOFO
Safety of information technology equipment	EN 60950
Radio	EN 300328, EN 301893, notified in all countries of EU.
	For other notifications or certifications please refer to INET-Sales@hirschmann.de
Environmental	EN 61000-6-2 , EN 61131
Scope of delivery and accessories	
Scope of delivery	Device, CD, M12 connector, 2 x 50 Ohm terminators, mounting material
Accessories to order separately	External antennas for 802.11b/g and 802.11a/h operation
	adapter cable and surge arrestor, mast mount material

## Chassis > Versions

Туре	BAT54-F FCC	BAT54-F X2
Order No.	943 959-011	943 959-101
	Dualband Ruggedized Industrial Wireless LAN Access Point/Client with two independent radio modules with IEEE 802.11a/b/g/h/i for installation in harsh environment, with FCC-approval for USA and Canada.	Dualband Ruggedized Industrial Wireless LAN Access Point/Client with two independent radio modules with IEEE 802.11a/b/g/h/i for installation in hazardous environment
<b>Mechanical construction</b> Dimensions (W x H x D)	261 mm x 189 mm x 55 mm	307 mm x 270 mm x 60 mm
Approvals Radio  Environmental	EN 300328, EN 301893, Certifications for FCC and Singapore	EN 300328, EN 301893, notified in all countries of EU. For other notifications or certifications please refer to INET-Sales@hirschmann.de EN 61000-6-2, EN 61131, IEC-60079 ZONE 2,
		GAS GROUP IIC, TEMPERATURE CLASS T4 for hazardous environment

Туре	BAT54-F X2 FCC	
Order No.	943 959-001	
	Dualband Ruggedized Industrial Wireless LAN Access Point/Client with two independent radio modules with IEEE 802.11a/b/g/h/i for installation in hazardous environment, with FCC-approval for USA and Canada.	
Mechanical construction		
Dimensions (W x H x D)	307 mm x 270 mm x 60 mm	
Approvals Radio Environmental	EN 300328, EN 301893, Certifications for FCC and Singapore IEC-60079 ZONE 2, GAS GROUP IIC, TEMPE- RATURE CLASS T4 for hazardous environment	

#### **Accessories > Antenna**

Туре	BAT-ANT-8A	BAT-ANT-8G
Order No.	943 903-301	943 903-401
	amni directional entenne for F.C.H.	omni-directional Antenna for 2.4 GHz
Product description	omni-directional antenna for 5 GHz	onnii-directional Antenna for 2.4 GHz
Cable length Cable specification Colour	1 m 2 N male connectors; 1.0 dB at 5 GHz white	1 m 2 N male connectors; 0.7 dB at 2.4 GHz white
Radio technology		
Range Frequency band  Polarisation Elevation, Azimuth VSWR	5150 MHz - 5350 MHz 5350 MHz - 5875 MHz linear, vertical 15° / 360° 2.0: 1 Max.	2400 MHz - 2500 MHz linear, vertical 15° / 360° 2.0: 1 Max.
Gain	5 dBi at 5150 MHz - 5350 MHz, 8 dBi at 5350 MHz - 5875 MHz	8 dBi
Antenna connector  Drawing	N female	N female
	horizontal vertical 90	horizontal vertical 90
Ambient conditions Operating temperature Storage/transport temperature Wind load	-40 °C to +80 °C -40 °C to +80 °C 216 km/h	-40 °C to +80 °C -40 °C to +80 °C 216 km/h
Mechanical construction Dimensions (W x H x D) Mounting Protection class Material Weight	78 mm x 80 mm x 373 mm wall, mast IP65 fiber glass 0.227 kg	78 mm x 80 mm x 520 mm wall, mast IP65 fiber glass 0.34 kg
Scope of delivery and accessories Scope of delivery	antenna, cable 1 m, pigtail RP-SMA to N, installation material, sealing tape	antenna, cable 1 m, pigtail RP-SMA to N, installation material, sealing tape

#### Accessories > Antenna

Туре	BAT-ANT-TNC-B-D-085-01	BAT-ANT-TNC-B-D-085-02
Order No.	943 056-111	943 903-411
	circular polarized antenna for 2.4 GHz	directional antenna linear for 2.4 GHz
Product description	onodiai polanzed antenna ioi 2.4 GHz	ancononial antenna inical 101 2.4 GHz
Cable length Cable specification Colour	2 m RP-SMA plug to TNC plug, 1.5 dB at 2.4 GHz black	2 m RP-SMA plug to TNC plug, 1.5 dB at 2.4 GHz black
Radio technology		
Range Frequency band	2300 MHz - 2500 MHz	2300 MHz - 2500 MHz
Polarisation Elevation, Azimuth	circular, left or right 3 dB beam width 65°/70°	linear, vertical 3 dB beam width 60° / 75°
VSWR Gain	1.5 8.5 dBi	1.5 8.5 dBi
Antenna connector	TNC female	TNC female
	95 4.5 00 00 00 00 00 00 00 00 00 0	95 31,5 00 00 00 00 00 00 00 00 00 00 00 00 00
Ambient conditions Operating temperature Storage/transport temperature Wind load	-40 °C to +80 °C -40 °C to +80 °C 15 N at 160 km/h	-40 °C to +80 °C -40 °C to +80 °C 15 N at 160 km/h
Mechanical construction Dimensions (W x H x D) Mounting Protection class Material Weight	101 mm x 95 mm x 32 mm wall, mast IP55 ASA 0.11 kg	101 mm x 95 mm x 32 mm wall, mast IP55 ASA 0.11 kg
Scope of delivery and accessories Scope of delivery	antenna, 2 m cable, mounting material	antenna, 2 m cable, mounting material

#### **Accessories > Antenna**

BAT-ANT-TNC-8b/g DS 943 903-310	<b>BAT-ANT-TNC-10A DS</b> 943 903-330	<b>BAT-ANT-N-12A</b> 943 903-320
TRA .	The state of the s	CE CE
directional diversity antenna linear for 2.4 GHz	directional diversity antenna linear for 5 GHz	directional antenna linear for 5 GHz
2 m RP-SMA plug to TNC plug, 1.5 dB at 2.4 GHz black	2 m RP-SMA plug to TNC plug, 2.0 dB at 5 GHz black	1 m 2 N male connectors; 1.0 dB at 5 GHz white
2300 MHz - 2500 MHz dual linear, +/- 45° slant 3 dB beam width 70° / 80° 1.5 8.5 dBi TNC female	5150 MHz - 5875 MHz  dual linear, +/- 45° slant 3 dB beam width 60° / 60°  1.6 10 dBi  TNC female	5150 MHz - 5350 MHz 5350 MHz - 5875 MHz linear, vertical 30° / 25° at 5150 MHz - 5350 MHz, 25° / 25° at 5350 MHz - 5875 MHz 2.0: 1 Max. 12 dBi at 5150 MHz - 5350 MHz, 14 dBi at 5350 MHz - 5875 MHz N female
horizontal vertical 90 90 90	95  31,5  4,5  00  16,8  horizontal  horizontal	horizontal vertical 90
-40 °C to +80 °C -40 °C to +80 °C 15 N at 160 km/h	-40 °C to +80 °C -40 °C to +80 °C 15 N at 160 km/h	-40 °C to +80 °C -40 °C to +80 °C 216 km/h
101 mm x 95 mm x 32 mm wall, mast IP55 ASA 0.11 kg	101 mm x 95 mm x 32 mm wall, mast IP55 ASA 0.11 kg	114 mm x 114 mm x 40 mm wall, mast IP65 ABS, UV resistant 0.107 kg
antenna, 2 x 2 m cable, installation material	antenna, 2 x 2 m cable, installation material	antenna, cable 1 m, pigtail RP-SMA to N, instal lation material, sealing tape

www.hirschmann.com

#### Accessories > Antenna

Туре	BAT-ANT-N-23/9A	BAT-ANT-N-14G
Order No.	943 903-340	943 903 380
	directional Antenna linear for 5.8 GHz	drectional antenna for 2.4 GHz
Product description Cable length Cable specification	1 m 2 N male connectors; 1.0 dB at 5 GHz	1 m 2 N male connectors; 1.0 dB at 2.4 GHz
Colour Radio technology	white	Black
Range Frequency band Polarisation Elevation, Azimuth VSWR Gain Antenna connector	5150 MHz - 5850 MHz linear 9° / 9° 2.0: 1 Max. 23 dBi N female	2300 MHz - 2500 MHz linear, vertical 30° 1.5 14 dBi N female
Drawing		
	horizontal vertical 90 90 90	horizontal vertical 90
Ambient conditions Operating temperature Storage/transport temperature Wind load	-40 °C to +80 °C -40 °C to +80 °C 216 km/h	-40 °C to +80 °C -40 °C to +80 °C 57 N at 160 km/h
Mechanical construction Dimensions (W x H x D) Mounting Protection class Material Weight	320 mm x 320 mm x 18 mm wall, mast IP65 ABS, UV resistant 1.2 kg	200 mm x 200 mm x 43 mm wall, mast IP55 ASA 0.5 kg
Scope of delivery and accessories Scope of delivery	antenna, cable 1 m, pigtail RP-SMA to N, installation material, sealing tape	antenna, cable 1m N to N, installation material

#### **Accessories > Antenna**

#### **BAT-ANT-N-6ABG**

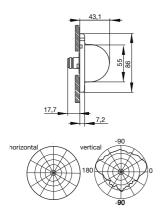
943 903 421



vehicle omni antenna for 2.4 GHz and 5 GHz

 $2\ m$  N Plug to RP-SMA plug, 1.5 dB at 2.4 GHz, 2.0 dB at 5.4 GHz black

2400 MHz - 6000 MHz linear, vertical 360° 2 2.4 GHz: 6.0 dBi; 5 GHz: 8.0 dBi N female



-40 °C to +80 °C -40 °C to +80 °C 10 N at 160 km/h

Ø 86 mm x 43 mm ceiling, cabinet IP67, with sealing ring ASA 0.3 kg

antenna, 2m cable; sealing ring

#### **Accessories > Adapters and Cables**

Туре	BAT Surge Arrestor	BAT Surge Arrestor f-f
Order No.	943 903-370	943 903-371
	Surge arrestor N jack to N jack	Surge arrestor N jack to N jack; frequency range 2 GHz - 6 GHz; attenuation =< 0.2 dB

	BAT-CLB-7-N	BAT-CLB-7-TNC
Order No.	943 903-350	943 903-501
	Antenna cable 7m, N plug to N plug, ULA 400, Attenuation 2 dB at 2,4GHz, 3dB at 5GHz	Antenna cable 7m, TNC plug to N plug, ULA 400, attenuation 2 dB at 2.4GHz, 3dB at 5GHz

#### **Accessories > Adapters and Cables**

# BAT-CLB-2-N 943 903-372 943 903-513 943 903-512 Surge arrestor N jack to N jack; frequency range 2 GHz - 6 GHz; attenuation =< 0.2 dB BAT-CLB-2-N 943 903-513 943 903-512 Antenna cable 7m, N plug to N plug, ULA 400, Attenuation 2 dB at 2,4GHz, 3dB at 5GHz Antenna cable 7m, TNC plug to N plug, ULA 400, Attenuation 2 dB at 2,4GHz, 3dB at 5GHz





#### The die is cast.

With the OCTOPUS IP67 system, Industrial Ethernet conquered the production arena.



MM3-4TX5



OCTOPUS 24M



OCTOPUS 5TX EEC

- Complete OCTOPUS IP67
   system from the switch to the
   connecting cable for very harsh
   ambient conditions.
- IP67 solution and standardized M12 technology for Industrial Ethernet (IEC 61076-2-101 Amendment 1).
- Quick connection by easy to assemble connector which adapts the system to all requirements.
- Recognized by the most important user organizations: ProfiNet, ODVA.
- Full management support incl.
   HIPER-Ring, SNMPv3 and LLDP.

Sensors and actuators used to be the preferred fields of operation of the field bus systems. In future, however, a large number of application areas will find its way directly into the Ethernet network.

Good when you can rely on a partner like Hirschmann™ as an innovative system provider who is at home in both worlds: Industrial Ethernet and Industrial Connectors. Start with the OCTOPUS IP67 system now.

Because the standardized M12 technology also offers the certainty of using an open system for

Ethernet applications at machine level. The self-assemblable connector convinces in speed, reliability and pure simplicity. And because Ethernet-based protocols already play a major role with the important automation manufacturers, the OCTOPUS IP67 system from Hirschmann™ will very quickly gain ground on the factory floor in future. Naturally, the OCTOPUS Switches are also first choice when it comes to using Ethernet under extreme conditions such as in trains or on ships.

#### **Accessories**

for this family you can find on the following pages:

System Accessories Page 220

#### Note:

Please note that some recommended accessory parts only support a temperature range from -25°C up to +70°C and might limit the possible operating conditions for the entire system. Specially designed connector types with protection class IP67 and extended tem-

perature range are available on request.
Furthermore unsealed accessories like RJ45 adapters or

terminal access cables are certainly not suitable inside IP67 areas.



#### Hirschmann™ Competence Center

Because the innovative OCTOPUS 8M also includes the appropriate service program, the Hirschmann™ Competence Center offers suitable consulting services in the network planning: **network optimization check, risk reduction consulting, network technology evaluation and network baselining consulting.** Plus the following trainings: CP1d OCTOPUS Family in theory and practice, Ird overview of the Hirschmann™ OCTOPUS Family, CPUd Update OCTOPUS Family and CB1e Industrial Ethernet/basic technical principles. In addition, we provide support with certification testing, installation and configuration as well as our service hotline and later offer Advance Hardware Replacement and warranty extensions.

www.hicomcenter.com

www.hicomcenter.com

## OCTOPUS IP67 > Switch

OCTOPUS IP67 > Switch	
Туре	OCTOPUS 8M
Order No.	943 931-001
order No.	
	Managed IP 67 switch in accordance with IEEE 802.3, store-and-forward-switching, software layer 2 professional, Ethernet (10 Mbit/s) and Fast-Ethernet (100 Mbit/s)
Product description Port type and quantity	8 x 10/100 BASE-TX, M12 D coding, 4-pole, TP cable auto-crossing, auto-negotiation, auto-polarity
More Interfaces	
Power supply/signaling contact V.24 interface USB interface	1 x M12 5-pin connector, A coding 1 x M12 4-pin socket, A coding 1 x M12 5-pin socket, A coding
Network size - length of cable	
Twisted pair (TP) Multimode fiber (MM) 50/125 µm Multimode fiber (MM) 62.5/125 µm	0 - 100 m n/a n/a
Network size - cascadibility Line - / star topology	Any
Ring structure (HIPER-Ring) quantity switches  Power requirements	50 (reconfiguration time < 0.3 sec.)
Operating voltage	DC 9.6 to 60 V
Power consumption	max. 6.2 W
Current consumption at 24 V DC	200 mA
Service Management Diagnostics	Serial interface, Web interface, SNMP V1/V2/V3 (HiVision/Industrial HiVision) LEDs (power 1, power 2, link status, data, redundancy manager, error) cable tester, signalling con-
Configuration	tact, RMON (statistics, history, alarms, events), SysLog support, port mirroring Command Line Interface (CLI scripting), auto-configuration adapter (ACA21-M12), TELNET, BootP,
Security	DHCP Option 82, HiDiscovery Port security (MAC and IP address), SNMPv3, SSHv3, SNMP access settings (VLAN/IP), IEEE
Other services	802.1X authentication 4 QoS queues, user priority (IEEE 802.1D/p), VLAN (IEEE 802.1Q), unknown multicast filtering, multi-
	cast support (IGMP Snooping/Querier, GMRP), broadcast limiter per port, ingress and egress packet limiter, Flow Control IEEE 802.3x, LLDP (topology discovery IEEE 802.1AB), Link Aggregation (IEEE 802.3ad), buffered real-time clock, PTP support (Precision Time Protocol) (IEEE 1588 client for system clock only), SNTP support (Simple Network Time Protocol, client/server)
Redundancy Redundancy functions	HIPER-Ring (ring structure), RSTP (Rapid Spanning Tree Protocol, IEEE 802.1w), redundant network/ring coupling, redundant power supply
Ambient conditions	40.00   70.00
Operating temperature Storage/transport temperature MTBF	-40 °C to +70 °C -40 °C to +85 °C 27.6 years; MIL-HDBK 217F: Gb 25 °C
Mechanical construction	
Dimensions (W x H x D)  Mounting  Weight	184 mm x 189 mm x 70 mm Wall mounting 1310 g
Protection class	IP 67
Mechanical stability IEC 60068-2-27 shock IEC 60068-2-6 vibration	15 g, 11 ms duration, 18 shocks 1 mm, 2 Hz - 13.2 Hz, 90 min.; 0,7g, 13.2 Hz - 100 Hz, 90 min.;
	3.5 mm, 3 Hz - 9 Hz, 10 cycles, 1 octave/min.; 1g, 9 Hz - 150 Hz, 10 cycles, 1 octave/min.
EMC interference immunity EN 61000-4-2 electrostatic discharge (ESD)	4 kV contact discharge, 8 kV air discharge
EN 61000-4-3 electromagnetic field EN 61000-4-4 fast transients (burst)	10 V/m (80 - 1000 MHz) 2 kV power line, 1 kV data line
EN 61000-4-4 tast transients (burst) EN 61000-4-5 surge voltage EN 61000-4-6 conducted immunity	power line: 2 kV (line/earth), 1 kV (line/line), 1 kV data line 3 V (10 kHz - 150 kHz), 10 V (150 kHz - 80 MHz)
EMC emitted immunity	0 4 (10 M 12 - 100 M 12), 10 4 (100 M 12 - 00 M 12)
FCC CFR47 Part 15 EN 55022	FCC CFR47 Part 15 Class A EN 55022 Class A
Approvals	
Safety of industrial control equipment	cUL 508
Germanischer Lloyd Employment in vehicles	GL E1
Electronic mechanisms on rail-mounted vehi- cles	n/a
Scope of delivery and accessories Scope of delivery	covers for sealing unused ports, M12-connector (ELWIKA 5012 PG7) for power connection, descrip-
Accessories to order consucts!	tion and operating instructions
Accessories to order separately	Auto Configuration Adapter (ACA21-M12), order no. 943 931-001; modem cable (OCTOPUS Terminalkabel), order no. 943 902-001; field assembleable M12-connector (EM12S OCTOPUS), order no. 934 445-001; patchcords (EM12S 001Lxxxx OCTOPUS), order no. 934 578-xxx; crossing M12 to RJ45 (EF12RJ45 OCTOPUS), order no. 934 498-001

## Switch > Versions

Туре	OCTOPUS 8M Train	OCTOPUS 8M-6PoE
Order No.	943 983-001	943 967-101
	Managed IP 67 switch in accordance with IEEE 802.3, store-and-forward-switching, software layer 2 professional, Ethernet (10 Mbit/s) and Fast-Ethernet (100 Mbit/s)	Managed IP 67 switch in accordance with IEEE 802.3, store-and-forward-switching, software layer 2 professional, Ethernet (10 Mbit/s) and Fast-Ethernet (100 Mbit/s), power soucing equipment according to IEEE 802.3af (inline power)
Product description Port type and quantity	8 x 10/100 BASE-TX, M12 D coding, 4-pole, TP cable auto-crossing, auto-negotiation, auto-polarity	6 x 10/100 BASE-TX PoE (phantom power) and 2 x 10/100 BASE-TX , M12 D coding, 4-pole, TP cable, auto-crossing, auto-negotiation, auto-polarity
Power requirements Operating voltage Power consumption Current consumption at 24 V DC	DC 9.6 to 60 V max. 6.2 W 200 mA	DC 46 V to 58 V max. 110 W n/a
Ambient conditions MTBF	27.6 years; MIL-HDBK 217F: Gb 25 °C	29.0 years; Telecordia SR-332: Gb 25 °C
EMC interference immunity EN 61000-4-2 electrostatic discharge (ESD) EN 61000-4-3 electromagnetic field EN 61000-4-4 fast transients (burst)	4 kV contact discharge, 8 kV air discharge 10 V/m (80 - 1000 MHz) 2 kV power line, 1 kV data line	6 kV contact discharge, 8 kV air discharge 20 V/m (80 - 1000 MHz) 4 kV power line, 4 kV data line
Approvals Safety of industrial control equipment Germanischer Lloyd Employment in vehicles Electronic mechanisms on rail-mounted vehicles	n/a n/a n/a EN 50155	cUL 508 pending n/a n/a n/a

Туре	OCTOPUS 8M-8PoE
Order No.	943 967-001
	Managed IP 67 switch in accordance with IEEE 802.3, store-and-forward-switching, software layer 2 professional, Ethernet (10 Mbit/s) and Fast-Ethernet (100 Mbit/s), power soucing equipment according to IEEE 802.3af (inline power)
Product description Port type and quantity	8 x 10/100 BASE-TX PoE (phantom power), M12 D coding, 4-pole, TP cable, auto-crossing, auto-negotiation, auto-polarity
Power requirements Operating voltage Power consumption Current consumption at 24 V DC	DC 46 V to 58 V max. 142 W
Ambient conditions MTBF	28.9 years; Telecordia SR-332: Gb 25 °C
EMC interference immunity EN 61000-4-2 electrostatic discharge (ESD) EN 61000-4-3 electromagnetic field EN 61000-4-4 fast transients (burst)	4 kV contact discharge, 8 kV air discharge 10 V/m (80 - 1000 MHz) 2 kV power line, 1 kV data line
Approvals Safety of industrial control equipment Germanischer Lloyd Employment in vehicles Electronic mechanisms on rail-mounted vehicles	cUL 508 pending GL pending n/a n/a

## OCTOPUS IP67 > Switch

Туре	OCTOPUS 16M
Order No.	943 912-001
	9 9 9
	2 1 1 1 1 1 1 1 1 1 1 1 1 1 1 1 1 1 1 1
	Managed IP 67 switch in accordance with IEEE 802.3, store-and-forward-switching, software layer
	professional, Ethernet (10 Mbit/s) and Fast-Ethernet (100 Mbit/s)
Product description	
Port type and quantity	16 x 10/100 BASE-TX, M12 D coding, 4-pole, TP cable
More Interfaces	auto-crossing, auto-negotiation, auto-polarity
Power supply/signaling contact	1 x M12 5-pin connector, A coding
V.24 interface	1 x M12 4-pin socket, A coding
USB interface	1 x M12 5-pin socket, A coding
Network size - length of cable	
Twisted pair (TP)	0 - 100 m
Multimode fiber (MM) 50/125 μm Multimode fiber (MM) 62.5/125 μm	n/a n/a
Network size - cascadibility	100
Line - / star topology	Any
Ring structure (HIPER-Ring) quantity switches	50 (reconfiguration time < 0.3 sec.)
Power requirements	DO 0.0 to CO V
Operating voltage Power consumption	DC 9.6 to 60 V max. 9.5 W
Current consumption at 24 V DC	380 mA
Service	
Management	Serial interface, Web interface, SNMP V1/V2/V3 (HiVision/Industrial HiVision)
Diagnostics	LEDs (power 1, power 2, link status, data, redundancy manager, error) cable tester, signalling con-
Configuration	tact, RMON (statistics, history, alarms, events), SysLog support, port mirroring Command Line Interface (CLI scripting), auto-configuration adapter (ACA21-M12), TELNET, BootP,
Configuration	DHCP Option 82, HiDiscovery
Security	Port security (MAC and IP address), SNMPv3, SSHv3, SNMP access settings (VLAN/IP), IEEE
	802.1X authentication
Other services	4 QoS queues, user priority (IEEE 802.1D/p), VLAN (IEEE 802.1Q), unknown multicast filtering, multicast support (IGMP Snooping/Querier, GMRP), broadcast limiter per port, ingress and egress packet
	limiter, Flow Control IEEE 802.3x, LLDP (topology discovery IEEE 802.1AB), Link Aggregation (IEEE
	802.3ad), buffered real-time clock, PTP support (Precision Time Protocol) (IEEE 1588 client for
	system clock only), SNTP support (Simple Network Time Protocol, client/server)
Redundancy	LUDED Dies (des esteunt un) DOTD (Desid Connecion Tree Dustreel UEEE 000 du) un duradent est
Redundancy functions	HIPER-Ring (ring structure), RSTP (Rapid Spanning Tree Protocol, IEEE 802.1w), redundant net- work/ring coupling, redundant power supply
Ambient conditions	Working Cooping, roduitain power cappy
Operating temperature	-40 °C to +70 °C
Storage/transport temperature	-40 °C to +85 °C
MTBF	27.6 years; MIL-HDBK 217F: Gb 25 °C
Mechanical construction Dimensions (W x H x D)	261 mm x 189 mm x 70 mm
Mounting	Wall mounting
Weight	1920 g
Protection class	IP 67
Mechanical stability	45 44 40 40 40 4
IEC 60068-2-27 shock IEC 60068-2-6 vibration	15 g, 11 ms duration, 18 shocks 1 mm, 2 Hz - 13.2 Hz, 90 min.; 0,7g, 13.2 Hz - 100 Hz, 90 min.;
IEO 00000-2-0 VISIALION	3.5 mm, 3 Hz - 9 Hz, 10 cycles, 1 octave/min.;
	1g, 9 Hz - 150 Hz, 10 cycles, 1 octave/min.
EMC interference immunity	
EN 61000-4-2 electrostatic discharge (ESD)	4 kV contact discharge, 8 kV air discharge
EN 61000-4-3 electromagnetic field EN 61000-4-4 fast transients (burst)	10 V/m (80 - 1000 MHz) 2 kV power line, 1 kV data line
EN 61000-4-4 last transients (burst) EN 61000-4-5 surge voltage	power line: 2 kV (line/earth), 1 kV (line/line), 1 kV data line
EN 61000-4-6 conducted immunity	3 V (10 kHz - 150 kHz), 10 V (150 kHz - 80 MHz)
EMC emitted immunity	
FCC CFR47 Part 15	FCC CFR47 Part 15 Class A
EN 55022	EN 55022 Class A
Approvals Safety of industrial control equipment	cUL 508
Germanischer Lloyd	GL
Employment in vehicles	E1
Electronic mechanisms on rail-mounted vehi-	n/a
cles	
On a second and a linear second and a second a second and	
	covers for sealing unused ports, M12-connector (FLWIKA 5012 PG7) for power connection, descrip-
	covers for sealing unused ports, M12-connector (ELWIKA 5012 PG7) for power connection, description and operating instructions
Scope of delivery and accessories Scope of delivery Accessories to order separately	Auto Configuration Adapter (ACA21-M12), order no. 943 931-001; modem cable (OCTOPUS
Scope of delivery	tion and operating instructions

## Switch > Versions

Туре	OCTOPUS 16M Train	OCTOPUS 16M-2FX
Order No.	943 984-001	943 912-002
	Managed IP 67 switch in accordance with IEEE 802.3, store-and-forward-switching, software layer 2 Professional, Ethernet (10 Mbit/s) and Fast-Ethernet (100 Mbit/s)	Managed IP 67 switch in accordance with IEEE 802.3, store-and-forward-switching, software layer 2 professional, Ethernet (10 Mbit/s) and Fast-Ethernet (100 Mbit/s)
Product description	16 v 10/100 DASE TV M10 D anding 4 1-	14 v 10/100 DASE TV M10 D and ir - 4 1-
Port type and quantity	16 x 10/100 BASE-TX, M12 D coding, 4-pole, TP cable	14 x 10/100 BASE-TX, M12 D coding, 4-pole, TP cable
	auto-crossing, auto-negotiation, auto-polarity	auto-crossing, auto-negotiation, auto-polarity 2 x 100Base-FX MM, microFX
Network size - length of cable Multimode fiber (MM) 50/125 µm	n/a	0 - 5000 m, 8 dB Link Budget at 1300 nm,
Multimode fiber (MM) 62.5/125 μm	n/a	A = 1 dB/km, 3 dB Reserve, B = 800 MHz x km 0 - 4000 m, 11 dB Link Budget at 1300 nm, A = 1 dB/km, 3 dB Reserve, B = 500 MHz x km
Power requirements		
Operating voltage Power consumption	DC 9.6 to 60 V max, 9.5 W	DC 9.6 to 60 V max. 13.0 W
Current consumption at 24 V DC	380 mA	480 mA
Ambient conditions MTBF	17.8 years; MIL-HDBK 217F: Gb 25 °C	15.5 years; MIL-HDBK 217F: Gb 25 °C
Mechanical construction	,, <u></u>	
Weight	1920 g	1950 g
EMC interference immunity EN 61000-4-2 electrostatic discharge (ESD) EN 61000-4-3 electromagnetic field EN 61000-4-4 fast transients (burst)	4 kV contact discharge, 8 kV air discharge 10 V/m (80 - 1000 MHz) 2 kV power line, 1 kV data line	4 kV contact discharge, 8 kV air discharge 10 V/m (80 - 1000 MHz) 2 kV power line, 1 kV data line
Approvals		
Safety of industrial control equipment	n/a	cUL 508
Germanischer Lloyd	n/a	GL E1
Employment in vehicles Electronic mechanisms on rail-mounted vehicles	n/a EN 50155	n/a

## Switch > Versions

Туре	OCTOPUS 16M-8PoE	OCTOPUS 16M-8PoE-2FX
Order No.	943 960-001	943 960-101
	Managed IP 67 switch in accordance with IEEE 802.3, store-and-forward-switching, software layer 2 professional, Ethernet (10 Mbit/s) and Fast-Ethernet (100 Mbit/s), power soucing equipment according to IEEE 802.3af (inline power)	Managed IP 67 switch in accordance with IEEE 802.3, store-and-forward-switching, software layer 2 professional, Ethernet (10 Mbit/s) and Fast-Ethernet (100 Mbit/s), power soucing equipment according to IEEE 802.3af (inline power)
Product description Port type and quantity	8 x 10/100 BASE-TX PoE (phantom power) plus 8 x 10/100 BASE-TX, M12 D coding, 4-pole, TP cable, auto-crossing, auto-negotiation, auto- polarity	8 x 10/100 BASE-TX PoE (phantom power) plus 6 x 10/100 BASE-TX, M12 D coding, 4-pole, TP cable, auto-crossing, auto-negotiation, auto- polarity, 2 x 100Base-FX MM, microFX
Network size - length of cable Multimode fiber (MM) 50/125 μm Multimode fiber (MM) 62.5/125 μm	n/a n/a	0 - 5000 m, 8 dB Link Budget at 1300 nm, A = 1 dB/km, 3 dB Reserve, B = 800 MHz x km 0 - 4000 m, 11 dB Link Budget at 1300 nm, A = 1 dB/km, 3 dB Reserve, B = 500 MHz x km
Power requirements Operating voltage Power consumption Current consumption at 24 V DC	DC 46 V to 58 V max. 146 W n/a	DC 46 V to 58 V max. 142 W n/a
Ambient conditions MTBF	22.2 years; Telecordia SR-332: Gb 25 °C	20.7 years; Telecordia SR-332: Gb 25 °C
Mechanical construction Weight	1920 g	1950 g
EMC interference immunity EN 61000-4-2 electrostatic discharge (ESD) EN 61000-4-3 electromagnetic field EN 61000-4-4 fast transients (burst)	6 kV contact discharge, 8 kV air discharge 20 V/m (80 - 1000 MHz) 4 kV power line, 4 kV data line	6 kV contact discharge, 8 kV air discharge 20 V/m (80 - 1000 MHz) 4 kV power line, 4 kV data line
Approvals Safety of industrial control equipment Germanischer Lloyd Employment in vehicles Electronic mechanisms on rail-mounted vehicles	cUL 508 pending n/a n/a n/a	cUL 508 pending n/a n/a n/a

## OCTOPUS IP67 > Switch

Туре	OCTOPUS 24M
Order No.	943 923-001
	1 1 1 1 1 1 1 1 1 1 1 1 1 1 1 1 1 1 1
	Managed IP 67 switch in accordance with IEEE 802.3, store-and-forward-switching, software layer
	professional, Ethernet (10 Mbit/s) and Fast-Ethernet (100 Mbit/s)
Product description	proceeding, Euromot (10 moto) and 1 act Euromot (100 moto)
Port type and quantity	24 x 10/100 BASE-TX, M12 D coding, 4-pole, TP cable
, ,	auto-crossing, auto-negotiation, auto-polarity
More Interfaces	
Power supply/signaling contact	1 x M12 5-pin connector, A coding
/.24 interface	1 x M12 4-pin socket, A coding
JSB interface	1 x M12 5-pin socket, A coding
Network size - length of cable	0. 100
Γwisted pair (TP) Multimode fiber (MM) 50/125 μm	0 - 100 m n/a
Multimode fiber (MM) 62.5/125 µm	n/a
Network size - cascadibility	10.2
Line - / star topology	Any
Ring structure (HIPER-Ring) quantity switches	50 (reconfiguration time < 0.3 sec.)
Power requirements	
Operating voltage	DC 9.6 to 60 V
Power consumption	max. 13.5 W
Current consumption at 24 V DC	500 mA
Service	Cavial interface Mich interface CNIAD VI A IOA IO (1975-1-1976)
Management	Serial interface, Web interface, SNMP V1/V2/V3 (HiVision/Industrial HiVision)
Diagnostics	LEDs (power 1, power 2, link status, data, redundancy manager, error) cable tester, signalling contact, RMON (statistics, history, alarms, events), SysLog support, port mirroring
Configuration	Command Line Interface (CLI scripting), auto-configuration adapter (ACA21-M12), TELNET, BootP,
John garanon	DHCP Option 82, HiDiscovery
Security	Port security (MAC and IP address), SNMPv3, SSHv3, SNMP access settings (VLAN/IP), IEEE
	802.1X authentication
Other services	4 QoS queues, user priority (IEEE 802.1D/p), VLAN (IEEE 802.1Q), unknown multicast filtering, mult
	cast support (IGMP Snooping/Querier, GMRP), broadcast limiter per port, ingress and egress packet
	limiter, Flow Control IEEE 802.3x, LLDP (topology discovery IEEE 802.1AB), Link Aggregation (IEEE 802.3ad), buffered real-time clock, PTP support (Precision Time Protocol) (IEEE 1588 client for
	system clock only), SNTP support (Simple Network Time Protocol, client/server)
Redundancy	7,
Redundancy functions	HIPER-Ring (ring structure), RSTP (Rapid Spanning Tree Protocol, IEEE 802.1w), redundant net-
	work/ring coupling, redundant power supply
Ambient conditions	
Operating temperature	-40 °C to +70 °C
Storage/transport temperature	-40 °C to +85 °C
MTBF	16.8 years; MIL-HDBK 217F: Gb 25 °C
Mechanical construction	200 mana v 100 mana v 70 mana
Dimensions (W x H x D) Mounting	338 mm x 189 mm x 70 mm  Wall mounting
Weight	2540 g
Protection class	IP 67
Mechanical stability	
EC 60068-2-27 shock	15 g, 11 ms duration, 18 shocks
EC 60068-2-6 vibration	1 mm, 2 Hz - 13.2 Hz, 90 min.; 0,7g, 13.2 Hz - 100 Hz, 90 min.;
	3.5 mm, 3 Hz - 9 Hz, 10 cycles, 1 octave/min.;
	1g, 9 Hz - 150 Hz, 10 cycles, 1 octave/min.
EMC interference immunity	A IAV contact dischause O IAV six di
EN 61000-4-2 electrostatic discharge (ESD)	4 kV contact discharge, 8 kV air discharge
EN 61000-4-3 electromagnetic field EN 61000-4-4 fast transients (burst)	10 V/m (80 - 1000 MHz) 2 kV power line, 1 kV data line
EN 61000-4-4 last transients (burst) EN 61000-4-5 surge voltage	power line: 2 kV (line/earth), 1 kV (line/line), 1 kV data line
EN 61000-4-6 conducted immunity	3 V (10 kHz - 150 kHz), 10 V (150 kHz - 80 MHz)
EMC emitted immunity	Y Y Y Y
FCC CFR47 Part 15	FCC CFR47 Part 15 Class A
EN 55022	EN 55022 Class A
Approvals	
Safety of industrial control equipment	cUL 508
Germanischer Lloyd	GL
Employment in vehicles	E1 ,
Electronic mechanisms on rail-mounted vehi-	n/a
cles	
Scope of delivery and accessories	
Scope of delivery	covers for sealing unused ports, M12-connector (ELWIKA 5012 PG7) for power connection, description and experting instructions
Accessories to order separately	tion and operating instructions Auto Configuration Adapter (ACA21-M12), order no. 943 931-001; modem cable (OCTOPUS
Toocssories to order separately	Terminalkabel), order no. 943 902-001; field assembleable M12-connector (EM12S OCTOPUS), ord
	no. 934 445-001; patchcords (EM12S 001Lxxxx OCTOPUS), order no. 934 578-xxx; crossing M12 t

## Switch > Versions

Туре	OCTOPUS 24M Train	OCTOPUS 24M-2FX
Order No.	943 985-001	943 923-002
	Managed IP 67 switch in accordance with IEEE 802.3, store-and-forward-switching, software layer 2 professional, Ethernet (10 Mbit/s) and Fast-Ethernet (100 Mbit/s)	Managed IP 67 switch in accordance with IEEE 802.3, store-and-forward-switching, software layer 2 professional, Ethernet (10 Mbit/s) and Fast-Ethernet (100 Mbit/s)
Product description		
Port type and quantity	24 x 10/100 BASE-TX, M12 D coding, 4-pole, TP cable auto-crossing, auto-negotiation, auto-polarity	22 x 10/100 BASE-TX, M12 D coding, 4-pole, TP cable auto-crossing, auto-negotiation, auto-polarity 2 x 100Base-FX MM, microFX
Network size - length of cable Multimode fiber (MM) 50/125 μm  Multimode fiber (MM) 62.5/125 μm		0 - 5000 m, 8 dB Link Budget at 1300 nm, A = 1 dB/km, 3 dB Reserve, B = 800 MHz x km 0 - 4000 m, 11 dB Link Budget at 1300 nm,
, , , , , , , , , , , , , , , , , , ,		A = 1 dB/km, 3 dB Reserve, B = 500 MHz x km
Power requirements		
Power consumption Current consumption at 24 V DC	max. 13.5 W 500 mA	max. 14.9 W 550 mA
Ambient conditions	300 IIIA	330 IIIA
MTBF	16.8 years; MIL-HDBK 217F: Gb 25 °C	14.7 years; MIL-HDBK 217F: Gb 25 °C
Mechanical construction		
Weight	2540 g	2570 g
Approvals Safety of industrial control equipment Germanischer Lloyd Employment in vehicles Electronic mechanisms on rail-mounted vehicles	n/a n/a n/a EN 50155	cUL 508 GL E1 n/a

#### OCTOPUS IP67 > Switch

OCTOPUS IP67 > Switch	
Туре	OCTOPUS 5TX EEC
Order No.	943 892-001
	IP 67 switch in accordance with IEEE 802.3, store-and-forward-switching, Ethernet (10 Mbit/s) and
	Fast-Ethernet (100 Mbit/s)
Product description	
Port type and quantity	5 x 10/100 BASE-TX, M12 D coding, 4-pole, TP cable auto-crossing, auto-negotiation, auto-polarity
More Interfaces Power supply/signaling contact V.24 interface USB interface	1 x M12 5-pin connector, A coding / no signal contact (fault relais) n/a n/a
Network size - length of cable Twisted pair (TP) Multimode fiber (MM) 50/125 μm Multimode fiber (MM) 62.5/125 μm	0 - 100 m n/a n/a
Network size - cascadibility Line - / star topology Ring structure (HIPER-Ring) quantity switches	Any n/a
Power requirements Operating voltage Power consumption Current consumption at 24 V DC	DC 9.6 to 32 V max. 2.4 W max. 100 mA
Service Management Diagnostics Configuration Security Other services	n/a LEDs (power, link status, data) n/a n/a
Redundancy Redundancy functions	n/a
Ambient conditions Operating temperature Storage/transport temperature MTBF	-40 °C to +70 °C -40 °C to +85 °C 135.6 years; MIL-HDBK 217F: Gb 25 °C
Mechanical construction Dimensions (W x H x D) Mounting Weight Protection class	60 mm x 126 mm x 31 mm Wall mounting 210 g IP 67
Mechanical stability IEC 60068-2-27 shock IEC 60068-2-6 vibration	15 g, 11 ms duration, 18 shocks 3.5 mm, 3 Hz - 9 Hz, 10 cycles, 1 octave/min.; 1g, 9 Hz - 150 Hz, 10 cycles, 1 octave/min.
EMC interference immunity EN 61000-4-2 electrostatic discharge (ESD) EN 61000-4-3 electromagnetic field EN 61000-4-4 fast transients (burst) EN 61000-4-5 surge voltage EN 61000-4-6 conducted immunity	4 kV contact discharge, 8 kV air discharge 10 V/m (80 - 1000 MHz) 2 kV power line, 1 kV data line power line: 2 kV (line/earth), 1 kV (line/line), 1 kV data line 10 V (150 kHz - 80 MHz)
EMC emitted immunity FCC CFR47 Part 15 EN 55022	FCC CFR47 Part 15 Class A EN 55022 Class A
Approvals Safety of industrial control equipment Germanischer Lloyd Employment in vehicles Electronic mechanisms on rail-mounted vehicles	cUL 508 pending n/a E1 pending n/a
Scope of delivery and accessories Scope of delivery Accessories to order separately	2 x covers for sealing unused ports, M12-connector (ELWIKA 5012 PG7) for power connection, description and operating instructions n/a
Accessories to order separately	1//4

#### **OCTOPUS IP67 > Media module**

Туре	MM3-4TX5
Order No.	943 841-101  Media module for MICE Switches (MS), OCTOPUS-Switches 10/100BASE-TX
Product description Port type and quantity  Availability	4 x 10/100BASE-TX, TP cables, M12 sockets (D code), auto-crossing, auto-negotiation, auto-polarity Q1, 2004
Network size - length of cable Twisted pair (TP)	0 -100 m
Power requirements Operating voltage Power consumption	power supply via the backplane of the MICE switch 0,8 W
Service Diagnostics	LEDs (power, link status, data, 100 Mbit/s, autonegotiation, full duplex, ring port, LED test)
Ambient conditions Operating temperature Storage/transport temperature Relative humidity (non-condensing) MTBF	0 °C to +60 °C standart (optional -40°C to +70°C) -40 °C to +70 °C 10% to 95% 432.9 years; MIL-HDBK 217F: Gb 25 °C
Mechanical construction Dimensions (W x H x D) Mounting Weight Protection class	38 mm x 134 mm x 118 mm Backplane 180 g IP20
Mechanical stability IEC 60068-2-27 shock IEC 60068-2-6 vibration	15 g, 11 ms duration, 18 shocks 1 mm, 2 Hz - 13.2 Hz, 90 min.; 0.7g, 13.2 Hz - 100 Hz, 90 min.; 3.5 mm, 3 Hz - 9 Hz, 10 cycles, 1 octave/min.; 1g, 9 Hz - 150 Hz, 10 cycles, 1 octave/min.
EMC interference immunity EN 61000-4-2 electrostatic discharge (ESD) EN 61000-4-3 electromagnetic field EN 61000-4-4 fast transients (burst) EN 61000-4-5 surge voltage EN 61000-4-6 conducted immunity	6 kV contact discharge, 8 kV air discharge 10 V/m (80 - 1000 MHz) 2 kV power line, 1 kV data line power line: 2 kV (line/earth), 1 kV (line/line), 1kV data line 3 V (10 kHz - 150 kHz), 10 V (150 kHz - 80 MHz)
EMC emitted immunity FCC CFR47 Part 15 EN 55022	FCC CFR47 Part 15 Class A EN 55022 Class A
Approvals Safety of industrial control equipment Hazardous locations Safety of information technology equipment Germanischer Lloyd	cUL 508 (E175531) cUL 1604 Class 1 Div 2 (E203960)
Scope of delivery and accessories Scope of delivery Accessories to order separately	module, operating manual ML-MS2/MM labels, order no.: 943 767-101

OCTOPUS IP67 > Connecting technolo	ду	
Туре	EM12S 001L0200 OCTOPUS	EM12S OCTOPUS
Order No.	934 578-001  Industrial Ethernet patch cords with	934 445-001  Field attachable Industrial Ethernet
	2 x M12 connector "D"-coded according IEC 61076-2-101.	M12 connector "D"-coded according IEC 61076-2-101.
Product description Other standard types  Type of contact Number of contacts Data rate Cable gland Cable material Cable color Cable length	cable length 5 m: order no. 934 578-002; cable length 10 m: order no. 934 578-003 male 4 10BASE-T, 100BASE-TX PUR 2 m	male 4 10BASE-T, 100BASE-TX
Conductor size Cable specification Standard Housing Color	AWG 22 stranded wire IEC 61076-2-101 metallic	AWG 24 - AWG 22 stranded wire/solid wire IEC 61076-2-101 metallic
Drawing	3 2 46.5 46.5 22 W	Nut size 14  Nut size 14  Nut size 16
Technical data Wire stranding Rated voltage Rated current Suitable cables Type of termination Pin dimensions	AC/DC 250 V 4 A (Derating)	AC/DC 250 V 4 A (Derating) diameter 6.0 mm to 8.0 mm IDC
Material Contact material Contact surface material Contact bearer material Housing material Coupling nut material O-Ring	Cu Zn Au PA PUR Cu Zn/Ni	Cu Zn Au PA Cu Zn/Ni Zn Vition
Environmental conditions Protection class (IEC 60529) Pollution severity Temperature range	IP 67 3 -25 °C to +90 °C	IP 67 3 -25 °C to +85 °C
<b>Approvals</b> UL	UL in pending	UL in pending
Packing unit Packaging unit	10	10
Scope of delivery and accessories Accessories to order separately	switch OCTOPUS 5TX EEC, order no. 943 892-001; media module MM3-4TX5 OCTOPUS, order no. 943 841-001; Bulkhead M12 to RJ45 EF12RJ45 OCTOPUS, order no. 934 498-001; M12 socket EF12M OCTOPUS, order no. 934 450-021; M12 socket EF12L OCTOPUS, order no. 934 451-021; M12 socket EF12LW OCTOPUS, order no. 934 451-021; M12 socket EF12LW OCTOPUS, order no. 934 451-521	switch OCTOPUS 5TX EEC, order no. 943 892-001; media module MM3-4TX5 OCTOPUS, order no. 943 841-001; Bulkhead M12 to RJ45 EF12RJ45 OCTOPUS, order no. 934 498-001; M12 socket EF12M OCTOPUS, order no. 934 450-021; M12 socket EF12L OCTOPUS, order no. 934 451-021; M12 socket EF12LW OCTOPUS, order no. 934 451-021; M12 socket EF12LW

## **OCTOPUS IP67 > Connecting technology**

Type	EF12RJ45 OCTOPUS	EF12L OCTOPUS
Order No.	934 498-001	934 451-021
	Bulkhead M12 connector "D"-coded according IEC 61076-2-101 Amendment 1 to RJ45.	Industrial Ethernet M12 socket, "D"-coded according IEC 61076-2-101 for combined front panels and circuit board installation
Product description Other standard types Type of contact Number of contacts Data rate Cable gland Cable material Cable color Cable length Conductor size	4 10BASE-T, 100BASE-TX	female 4 10BASE-T, 100BASE-TX
Cable specification Standard Housing Color	IEC 61076-2-101 Amendment 1 black	IEC 61076-2-101 metallic
Drawing	M12	Component space on the circuit board  Front planel  The planel of the circuit board of the ci
Technical data Wire stranding Rated voltage Rated current Suitable cables Type of termination Pin dimensions	DC 60 V 1,5 A diameter 15,2 mm / PG 9	AC/DC 150 V 4 A (Derating) soldering, straight pins
Material Contact material Contact surface material Contact bearer material Housing material Coupling nut material O-Ring	Cu Zn Au PA Cu Zn/Ni Cu Zn/Ni Viton	Cu Zn Au PA Cu Zn/Ni Viton
Environmental conditions Protection class (IEC 60529) Pollution severity Temperature range	IP 67 / IP65 3 0 °C to +70 °C	IP 67 / IP65 3 -25 °C to +90 °C
Approvals UL	UL	UL
Packing unit Packaging unit	10	25
Scope of delivery and accessories Accessories to order separately	switch OCTOPUS 5TX EEC, order no. 943 892-001 media module MM3-4TX5 OCTOPUS, order no. 943 841-001; patchcords EM12S 001Lxxxx OCTOPUS, order no. 934 497-xxx M12 connector EM12S OCTOPUS; order no. 934 44540-001	protective cap M 12 VS, order no. 734 209-100 M12 connector EM12S OCTOPUS, order no. 934 445-001 patchcords EM12S 001Lxxxx OCTOPUS, order no. 934 497-xxx

order no. 934 497-xxx

#### **OCTOPUS IP67 > Connecting technology**

#### **EF12M OCTOPUS EF12LW OCTOPUS** 934 450-021 934 451-521 Industrial Ethernet M12 socket, Industrial Ethernet M12 socket, "D"-coded according IEC 61076-2-101 "D"-coded according IEC 61076-2-101 mounting thread with connection leads. for combined front panels and circuit board installation female female 10BASE-T, 100BASE-TX 10BASE-T, 100BASE-TX M16 x 1,5 PVC 0,08 m 0,34 0m2 / AWG 22 7 x 0,25 mm IEC 61076-2-101 IEC 61076-2-101 metallic metallic Drilling pattern Component space on the circuit board Front planel 4 Litzen je 0,34 mm2 250 V AC/DC 250 V 4 A (Derating) 4 A (Derating) connection leads, length max. 8 cm soldering, angled pins Cu Zn Cu Zn Au PA Au PA Cu Zn / Ni Cu Zn/Ni Vition Viton IP 67 / IP65 IP 67 / IP65 3 -25 °C to +90 °C -25 °C to +90 °C UL UL 25 25 protective cap M 12 VS, protective cap M 12 VS, order no. 734 209-100 order no. 734 209-100 fastening nut ELST M M16, M12 connector EM12S OCTOPUS, order no. 735 413-002 order no. 934 445-001 M12 connector EM12S OCTOPUS, patchcords EM12S 001Lxxxx OCTOPUS, order no. 934 445-001 order no. 934 497-xxx patchcords EM12S 001Lxxxx OCTOPUS,



#### Welcome to the Hirschmann™ Power Zone

The new MACH1000 Substation Switches.



- Ruggedized Gigabit-Ethernet switches
- Total connectivity, uncompromising modular design
- Extended temperature range:
   -40° C up to +85° C
- Extremely high RFI/EMI immunity
- High port density, up to 26 ports
- High-performance switches in a compact 19" housing

In the future, more and more users will be looking for total solutions which go beyond the substation – to include power generation and distribution. These end-to-end solutions cover the entire spectrum from the power station and management station to the distribution grid. The new indestructible Hirschmann™ substation switches for Fast-Ethernet applications deliver excellent performance in a compact form factor. These switches offer high port density (up to 26 ports), excellent RFI/EMI shielding under extreme conditions and great flexibility. OpenRail design and the standardized

OpenRail software platform provides true versatility. The switches are virtually indestructible and offer the same excellent quality which users have learned to expect from Hirschmann™. This well-engineered, ruggedized product family enables Hirschmann™ to supply innovative solutions for power station and substation applications. You need products with excellent noise immunity and a wide operating temperate range to maintain communications in the presence of strong electromagnetic fields.



#### Accessories

for this family you can find on the following pages: Transceiver Page 212 System Accessories Page 220

ARIO (O - CCI	THE NAME OF THE	111111111111111111111111111111111111111	avecer empan.		
LIBHDAD.			Holel		
ARION-					
			RIARI 020 RIARI 030	Fast-Billemet Glanide Billemet	
			RIARI 022	FE UBI POE	
			RIARI 092	GE UMI POE	
			RIAR11 20	FE portsattile back	
			RIAR11 80	GE ports at the Lack	
			RIARH 122 RIARH 132	FE PoE and ports at the back GE PoE and ports at the back	
	_			·	
¢			Bootis Odjanie Elde		
			30 cc	Hot present 2 ports Combo () DM DD/HDDDB ASE	TX R.M.S nlus FEJGE-SEP Slat )
			40	4ports8FP1000 intips	minoro priori e vita vita)
			ना	4ports107/00/1000BASETXRJ45	
			от	2 ports8FP 1000 inlips+2 ports 1	DMODM DODBASE TX RJAS
II .	1+2	$\neg$ —	Pro & Effective Burn	Ipothys	
II .	2+4	$\Box$ $H$	1+2-3+4-0+6	-7 + 8- 0 + 10- 11 + 12 - 13 + 10 - 10 + 10 - 17	• 12 - 10 + 20 - 21 + 22 - 24 + 29 - 29 + 29 - 27 +
II	0+0	$\Box$ $\vdash$	20	Hot present	
Y	7+8	$\neg \sqcup$	π	2xTellate Fair (Tx)	10,400 integer JAS
<u>-</u>	0+10	$-\!\!\!\perp\!\!\!\perp$	RIKI	2×Rintinovie	100 intips 80
			'n	2xRinitino/le 2xRinitino/le	100 intips RTTR-J 100 intips ST
r	11 + 12	<b>—</b> Ħ	liiii	2xSinglenoie	100 intipe 80
r	10+10	$\blacksquare$ H	ΰΰ	2x8hijimnole	100 inlips ST
Г	10 + 10	$\neg$ H	ш	2x8ligienoleLH	100 intips 80
r	17 + 12	$\neg \sqcup$	99	2x8ligiero/eLH+	100 mbps 80
<u>-</u>	10+10	$-\!\sqcup$	77	2x8FP Stat	100 intips SFP
		$-\square$	RR FF	2xTelstel-Pair (Tx) 2xRhithnoile	10,400 inUpsR112 10 inUps8T
r	21+22	<b>—</b> Ħ		Exhibitio-to	IL IIEPO I
<u> </u>	20+2Q	_H	Тенценталь илице		
F	20 + 25	Н	8	D' C πρto +βD' C	
1	27 + 22	$\neg \sqcup$	l lů	-40 Cupto +85 C	
		_	F	-40° Cupto +85° Clucinites Confo	mani Confing
			Powersingly 1		
			c	24/98/48 VDC	
			<sub>``</sub>	110/250 VDC/110/230 VAC	
			li.	24/98/48 VDC plu connector	
			RI	1107250 VDC/1107230 VAC plucou	nector
			Poværsnjigly 2		
			L	24/86/48 VDC plu connector	
			R1	1107250 VDC/1107250 VAC plucou	nector .
			Approvals		
			н	ರುLSB8 (pearling), AL, IB0 81850-8	.IŒE1818
			So Mourare seasons		
			P	Professional: Software security feet	ures, arbance dela guestic and redundancy
			Configuration		
			Н	Stausterl	
			x	Customer specific	
			<b>◆81-7</b> /06		
			Н	Staustant	
			x	Customer specific	
ID.			20 Movement and brace		
			D4.O.	Software release	
			W-11-M	AND DESCRIPTION OF THE PROPERTY OF THE PROPERT	

## MACH 1000 > Switches Software Release 4.0

Туре	MAR1020-99TTTTTTTTTTTTTTTTTTTTTTUG9HPHH04.0.
Order No.	MAR1020-99TTTTTTTTTTTTTTTTTUG9HPHH04.0.
	10 000000000000
	Fast Ethernet-Switch managed, Industrial Switch 19" rack mount fanless Desig
Product description Port type and quantity	Fast-Ethernet ports in total: 24; 24 x Twisted Pair (Tx) 10/100 Mbit RJ 45;
More Interfaces	
Power supply/signaling contact	Power supply 1: power supply 3-pin spring clip, signal contact 2-pin spring clip; Power supply 2: not assembled
V.24 interface	1 x RJ11 socket
USB interface  Network size - length of cable	1 x to connect auto-configuration adapter ACA21-USB
Twisted pair (TP)	0 - 100 m
Multimode fiber (MM) 50/125 μm Multimode fiber (MM) 62.5/125 μm	
Single mode fiber (SM) 9/125 µm	
Single mode fiber (LH) 9/125 µm (long haul transceiver)	
Network size - cascadibility	any
Line - / star topology Ring structure (HIPER-Ring) quantity switches	any < 10ms (10 switches), < 30ms (50 switches), < 40ms (100 switches), < 60ms (200 switches)
Power requirements	D
Operating voltage Current consumption at 24 V DC	Power supply 1: 77 - 300 VDC, 90 - 265 VA; Power supply 2: not assembled 150mA (35W) max, if all ports are equipped with fiber
Current consumption at 230 V AC	150mA (35W) max, if all ports are equipped with fiber
Power output in Btu (IT) h  Software	120 max
Management	Serial interface, Web interface, SNMP V1/V2, HiVision file transfer SW HTTP/TFTP
Diagnostics	LEDs, log file, syslog, signal contact, RMON (statistic, history, alarme, event), portmirroring, topology discovery 802.1AB, cable diagnostic
Configuration	Comand line interface (CLI), TELNET, BootP, DHCP, DHCP option 82, HIDiscovery, auto-configuration
Security	adapter (ACD11, ACA21-USB), Watchdog configuration; from Release 4.1: integrated DHCP server Port security (IP and MAC), SNMP V3, SSH, authentication (802.1x)
Redundancy functions	HIPER-ring (ring structure), MRP (IEC-ring functionality), (Release 4.0: RSTP 802.1w, Release 4.1: RSTP 802.1D-2004), redundant network/ring coupling, dual homing, link aggregation, redundant 24
	V power supply
Filter	QoS 4 classes, port priorisierung (IEEE 802.1D/p), VLAN (IEEE 802.1Q), shared VLAN learning, Multicast (IGMP Snooping/Querier), Multicast Detection unknown Multicast, Broadcastlimiter, Fast
	Aging, Multicast GMRP IEEE 802.1D
Industrial Profiles	EtherNet/IP, PROFINET, configuration and diagnostic via automation software tools like e.g. STEP7, or Control Logix
Realtime	SNTP server, realtime clock with energy buffer Flow Control 802.3x, Port Priority 802.1D/p, Priority (TOS/DIFFSERV), Prio (MAC/IP), Prio Mapping
Flow control	(TOS Layer2), Traffic Shaping (Unicast, Multicast, Broadcast) Ingress / Egress
Ambient conditions	C 09 to .0000 II 400 to .0000 F 400 to .0000
Operating temperature Storage/transport temperature	S = 0° to +60°C; U = -40° to +85°C; F = -40° to +85°C -40° to +85°C
Relative humidity (non-condensing) MTBF	10% to 95%
Mechanical construction	
Dimensions (W x H x D) Mounting	445 x 44 x 310 19" cabinet
Weight	max. 5,6 kg
Protection class  Mechanical stability	IP30
IEC 60068-2-27 shock	15 g, 11 ms duration, 18 schocks
IEC 60068-2-6 vibration	1 mm, 2 Hz - 13.2 Hz, 90 min.; 0.7g, 13,2 Hz - 100 Hz, 90 min.; 3.5 mm, 3 Hz - 9 Hz, 10 cycles, 1 octave/min.; 1g, 9 Hz - 150 Hz, 10 cycles, 1 octave/min.
EMC interference immunity	
EN 61000-4-2 electrostatic discharge (ESD) EN 61000-4-3 electromagnetic field	8 kV contact discharge, 15 kV air discharge 35 V/m (80 - 2700 MHz); 1kHz, 80% AM
EN 61000-4-4 fast transients (burst)	4 kV power line, 4 kV data line
EN 61000-4-5 surge voltage EN 61000-4-12 damped oscillatory wave	power line: 2 kV (line/earth), 1 kV (line/line), 1 kV data line IEEE1613: power line 5kV (line/earth) 2,5 kV (line/earth), 1 kV (line/line) (1MHz)
EN 61000-4-16 mains frequency voltage	30V, 50Hz continous; 300V, 50Hz 1s
FCC CFR47 Part 15	FCC CFR47 Part 15 Class A
EN 55022	EN 55022 Class A
Approvals Safety of industrial control equipment	cUL 508 (pending)
Hazardous locations	cUL 1604 Class1 Div 2 (pending)
Germanischer Lloyd Substation	Germanischer Lloyd (in preparation) IEC 61850-3, IEEE 1613, KEMA test report
Transportation	EN 50121-4, EN50155 (pending), NEMA TS (pending)

## Switches Software Release 4.0 > Versions

Туре	MAR1020-99MMUG9HPHH04.0.	MAR1030-CCTTUG9HPHH04.0.
Order No.	MAR1020-99 ММММММММММММММММММММММММ UG9HPHH04.0.	MAR1030-CCTTTTTTTTTTTTTTTTTTTTTTTTTTTTTTTTTT
	Fast Ethernet-Switch managed, Industrial Switch 19" rack mount fanless Design	Fast Ethernet/Gigabit-Ethernet-Switch managed, Industrial Switch 19" rack mount fanless Design
Product description Port type and quantity	Fast-Ethernet ports in total: 24; 24 x Multimode 100 Mbit SC;	Gigabit-Ethernet ports in total:2; 2 x Combo ports (10/100/1000BASE-TX RJ 45 plus FE/GE SFP-slot; Fast-Ethernet ports in total: 24; 24 x Twisted Pair (Tx) 10/100 Mbit RJ 45;
Network size - length of cable Twisted pair (TP) Multimode fiber (MM) 50/125 μm  Multimode fiber (MM) 62.5/125 μm  Single mode fiber (SM) 9/125 μm  Single mode fiber (LH) 9/125 μm (long haul transceiver)	Fast-Ethernet ports: 0 - 5000 m, 8 dB Link Budget at 1300 nm, A = 1 dB/km, 3 dB reserve, B = 800 MHz x km Fast-Ethernet ports: 0 - 4000 m, 11 dB Link Budget at 1300 nm, A = 1 dB/km, 3 dB reserve, B = 500 MHz x km	0 - 100 m Gigabit-Ethernet ports: cf. SFP modules M- SFPxx

Туре	MAR1030-CCMMUG9HPHH04.0.
Order No.	MAR1030-CC MMMMMMMMMMMMMMMMMMMMMMM UG9HPHH04.0.
	Fast Ethernet/Gigabit-Ethernet-Switch managed, Industrial Switch 19" rack mount fanless Desig
Product description Port type and quantity	Gigabit-Ethernet ports in total:2; 2 x Combo ports (10/100/1000BASE-TX RJ 45 plus FE/GE-SFP-slot; Fast-Ethernet ports in total: 24; 24 x Multimode 100 Mbit SC:
Network size - length of cable Twisted pair (TP)	0 - 100 m
Multimode fiber (MM) 50/125 μm	Gigabit-Ethernet ports: cf. SFP modules M-SFPxx; Fast-Ethernet ports: 0 - 5000 m, 8 dB Link Budget at 1300 nm, A = 1 dB/km, 3 dB reserve, B = 800 MHz x km
Multimode fiber (MM) 62.5/125 μm	Gigabit-Ethernet ports: cf. SFP modules M-SFPxx; Fast-Ethernet ports: 0 - 4000 m, 11 dB Link Budget at 1300 nm, A = 1 dB/km, 3 dB reserve, B = 500 MHz x km
Single mode fiber (SM) 9/125 μm	Gigabit-Ethernet ports: cf. SFP modules M- SFPxx
Single mode fiber (LH) 9/125 µm (long haul transceiver)	Gigabit-Ethernet ports: cf. SFP modules M- SFPxx



## We do everything - except compromise.

The new MACH generation.



- High performance, modular industrial backbone switch and router.
- Now also with 10 Gigabit Ethernet.
- Extended temperature range from  $0^{\circ}$  C up to  $+50^{\circ}$  C.
- · Extremely low height in the 19" housing.
- GL marine approval.
- Fast ring redundancy (HIPER-Ring).

The new MACH4002 Gigabit Switches and Routers provide a maximum transmission performance in the backbone area where many networks converge. This is not only demanded in factory and traffic automation but also increasingly on ships where the Ethernet will be the standard in future. An extremely compact design of the switches is required in addition to flexibility, reliability and stability.

With its modular, cascadable system, the latest MACH generation in the industrial backbone area ensures a maximum performance: Up to 48GB ports and 3x 10GE ports speak for themselves and for fast switching times in the Industrial Ethernet. Packed in a compact chassis which offers a high port density and modularity within a small space and with extended functions for industry such as HIPER-Ring, redundant coupling or shock and vibration resistance (GL approval).



MACH4002 48G+3X



MACH4002 24G+3X

#### **Accessories**

for this family you can find on the following pages: Transceiver Page 212 System Accessories Page 220





#### Hirschmann™ Competence Center

Also for Gigabit Switches and Routers the Hirschmann™ Competence Center offers suitable consulting services in the network planning:

Network optimization check, risk reduction consulting, network technology evaluation and network baselining consulting. Plus the following trainings: CP3d Industrial Backbone components in theory and practice, IMd in overview, CPUd Update and CB2d Industrial Ethernet II technology in detail. We also support you with certification testing, installation, configuration and pre-assembly as well as via our service hotline and later offer Advance Hardware Replacement and warranty extensions.

www.hicomcenter.com

## MACH 4000 > Chassis

Туре	MACH4002 24G-L2P
Order No.	943 916-101
	1994
	0.00
	Wi.o
	MACH 4000, modular, managed Industrial Backbone-Switch, Layer 2 Switch with Software Professional.
Product description	Professional.
Port type and quantity	up to 24 Gigabit-Ethernet ports, thereof up to 16 Gigabit-Ethernet ports via media modules practic
	ble,
	8 Gigabit combo ports SFP(100/1000MBit/s) or TP (10/100/1000Mbit/s) are integral installed
More Interfaces	4 1 1 1 1 1 1 1 1 1 1 1 1 1 1 1 1 1 1 1
Power supply/signaling contact	1 plug-in terminal block, 4-pin, 2x egresses manual or automatic switchable (1A at 240 V DC)
/.24 interface JSB interface	1 x RJ11 socket, serial interface to the configuration of devices 1USB interface to connect auto-configuration adapter (ACA21-USB)
letwork size - cascadibility	1000 interface to connect auto configuration adapter (10/12/1 000)
ine - / star topology	any
Ring structure (HIPER-Ring) quantity switches	ring recovery time < 50 ms typ. at LWL
Power requirements	
Operating voltage	power supply unit M4-S-xx or M4-Power Chassis with power supply unit please order separately
ower consumption Service	70 W (without media modules)
Service Management	serial interface, web interface, SNMP V1/V2/V3, HiVision, file transfer SW HTTP/TFTP
Diagnostics	LEDs (power, link status, data, 100 Mbit/s, auto-negotiation, full-duplex, error, redundancy manage
	ment, ring-port, LED-test), signal contact, syslog, logfile, RMON, port mirroring, Topology Discover
	IEEE 802.1AB (LLDP)
Configuration	command line interface (CLI), TELNET, BootP, DHCP, DHCP Option 82, HiDiscovery, auto-configura
Security	tion adapter (ACA21-USB) port-security (MAC- and IP-adresses), access control to agent (VLAN/IP) authentication 802.1x, SS
ecunity	SSL, SNMP V3
Other services	QoS 8 classes, priorisation (IEEE 802.1D/p), VLAN (IEEE 802.1Q), multicast (IGMP snooping/querie
	broadcastlimiter, flow control IEEE 802.3x, SNTP (Simple Network Time Protocol), TOS (Type of
	Service) DiffServ (DSCP), TOS-Prio-Mapping, protocol based VLANs (IP, nonIP Traffic), Traffic
Prepared for	Shaping MSTP-802.1s
Routing	WOTT 002.13
Dynamic routing	
Multicast routing	
Redundancy Redundancy functions	HIPER-Ring (ring structure), RSTP IEEE 802.1D/w (rapid spanning tree protocol), redundant net-
neduridaticy furictions	work/ring coupling (master/slave functionality), redundant 24 V power supply by M4-Power basic
	device, redundant signal contact, link aggregation dynamic and static (max. 7 trunks, 8 ports/trunk
	LACP)
Ambient conditions	
Operating temperature Storage/transport temperature	0 °C to +60 °C -25 °C to +70 °C
Relative humidity (non-condensing)	10% to 95%
MTBF	
Mechanical construction	
Dimensions (W x H x D)	480 mm x 88 mm x 435 mm
Mounting Veight	19" control cabinet
Veight Protection class	7.5 kg IP 20
Mechanical stability	·
EC 60068-2-27 shock	15 g, 11 ms duration, 18 shocks
EC 60068-2-6 vibration	1 mm, 2 Hz - 13.2 Hz, 90 min.; 0.7 g, 13.2 Hz - 100 Hz, 90 min.; 3.5 mm, 3 Hz - 9 Hz, 10 cycles, 1
	octave/min.; 1 g, 9 Hz - 150 Hz, 10 cycles, 1 octave/min
EMC interference immunity EN 61000-4-2 electrostatic discharge (ESD)	6 kV contact discharge, 8 kV air discharge
:N 61000-4-2 electrostatic discharge (ESD)	10 V/m (80 - 1000 MHz)
EN 61000-4-4 fast transients (burst)	2 kV power line, 1 kV data line
N 61000-4-5 surge voltage	power line: 2 kV (line/earth), 1 kV (line/line), 1 kV data line
N 61000-4-6 conducted immunity	3 V (10 kHz - 150 kHz), 10 V (150 kHz - 80 MHz)
MC emitted immunity	FOO CFD47 Port 15 Close A
CC CFR47 Part 15 N 55022	FCC CFR47 Part 15 Class A EN 55022 Class A
upprovals	LN 00022 Oldoo A
Safety of industrial control equipment	cUL 508 (E175531) pending
Germanischer Lloyd	pending
	cUL 60950 (E168643) pending
• • • • • • • • • • • • • • • • • • • •	
Railway norm	EN 50121-4:2000, electromagnetic compatibility along the route (> 10m)
Safety of information technology equipment Railway norm Scope of delivery and accessories	EN 50121-4:2000, electromagnetic compatibility along the route (> 10m)
Railway norm	

## Chassis > Versions

Туре	MACH4002 24G-L3E	MACH4002 24G-L3P
Order No.	943 916-201	943 916-301
	MACH 4000, modular, managed Industrial Backbone-Router, Layer 3 Switch with Software Enhanced.	MACH 4000, modular, managed Industrial Backbone-Router, Layer 3 Switch with Software Professional.
Service Routing  Dynamic routing Multicast routing	static routing, VRRP router redundancy; layer 3 - ACL, HiVRRP router redundancy < 500 ms RIP V1/2	static routing, VRRP router redundancy; layer 3 - ACL, HiVRRP router redundancy < 500 ms RIP V1/2, OSPF Multicast routing DVMRP/PIM DM

## MACH 4000 > Chassis

Туре	MACH4002-24G+3X-L2P
Order No.	943 915-101
	***************************************
	0 management (00 mana
	NAME OF TAXABLE PARTY.
	MACH 4000, modular, managed Industrial Backbone-Switch, Layer 2 Switch with Software Professional.
Product description	
Port type and quantity	up to 24 Gigabit-Ethernet and 3x 10Gigabit-Ethernet ports, thereof up to 16 Gigabit-Ethernet ports via media modules practicable, 3x 10Gigabit XFP sockets and 8 Gigabit TP (10/100/1000Mbit/s)
	ports are integral installed
More Interfaces	porte dio integral inclained
Power supply/signaling contact	1 plug-in terminal block, 4-pin, 2x egresses manual or automatic switchable (1A at 240 V DC)
V.24 interface	1 x RJ11 socket, serial interface to the configuration of devices
JSB interface	1USB interface to connect auto-configuration adapter (ACA21-USB)
Network size - cascadibility	
Line - / star topology Ring structure (HIPER-Ring) quantity switches	any ring recovery time < 50 ms typ. at LWL
Power requirements	ming receivery time Coo me typ. at Lave
Operating voltage	power supply unit M4-S-xx or M4-Power Chassis with power supply unit please order separately
Power consumption	70 W (without media modules)
Service	
Management	serial interface, web interface, SNMP V1/V2/V3, HiVision, file transfer SW HTTP/TFTP
Diagnostics	LEDs (power, link status, data, 100 Mbit/s, auto-negotiation, full-duplex, error, redundancy management, ring-port, LED-test), signal contact, syslog, logfile, RMON, port mirroring, Topology Discover
	IEEE 802.1AB (LLDP)
Configuration	command line interface (CLI), TELNET, BootP, DHCP, DHCP Option 82, HiDiscovery, auto-configura
S	tion adapter (ACA21-USB)
Security	port-security (MAC- and IP-adresses), access control to agent (VLAN/IP) authentication 802.1x, SS
Other services	SSL, SNMP V3
Unter services	QoS 8 classes, priorisation (IEEE 802.1D/p), VLAN (IEEE 802.1Q), multicast (IGMP snooping/queriel broadcastlimiter, flow control IEEE 802.3x, SNTP (Simple Network Time Protocol), TOS (Type of
	Service) DiffServ (DSCP), TOS-Prio-Mapping, protocol based VLANs (IP, nonIP Traffic), Traffic
	Shaping
Prepared for	MSTP-802.1s
Routing Dynamic routing	
Multicast routing	
Redundancy	
Redundancy functions	HIPER-Ring (ring structure), RSTP IEEE 802.1D/w (rapid spanning tree protocol), redundant net-
	work/ring coupling (master/slave functionality), redundant 24 V power supply by M4-Power basic
	device, redundant signal contact, link aggregation dynamic and static (max. 7 trunks, 8 ports/trunk, LACP)
Ambient conditions	
Operating temperature	0 °C to +60 °C
Storage/transport temperature	-25 °C to +70 °C
Relative humidity (non-condensing)	10% to 95%
MTBF	
<b>Mechanical construction</b> Dimensions (W x H x D)	480 mm x 88 mm x 435 mm
	19" control cabinet
viouriting	19 Control Cabinet
Veight	7.5 kg
Neight Protection class	
Weight Protection class  Mechanical stability	7.5 kg IP 20
Weight Protection class  Mechanical stability  EC 60068-2-27 shock	7.5 kg IP 20 15 g, 11 ms duration, 18 shocks
Weight Protection class  Mechanical stability  EC 60068-2-27 shock	7.5 kg IP 20  15 g, 11 ms duration, 18 shocks 1 mm, 2 Hz - 13.2 Hz, 90 min.; 0.7 g, 13.2 Hz - 100 Hz, 90 min.; 3.5 mm, 3 Hz - 9 Hz, 10 cycles, 1
Weight Protection class  Mechanical stability EC 60068-2-27 shock EC 60068-2-6 vibration	7.5 kg IP 20 15 g, 11 ms duration, 18 shocks
Weight Protection class  Mechanical stability EC 60068-2-27 shock EC 60068-2-6 vibration  EMC interference immunity EN 61000-4-2 electrostatic discharge (ESD)	7.5 kg IP 20  15 g, 11 ms duration, 18 shocks 1 mm, 2 Hz - 13.2 Hz, 90 min.; 0.7 g, 13.2 Hz - 100 Hz, 90 min.; 3.5 mm, 3 Hz - 9 Hz, 10 cycles, 1 octave/min.; 1 g, 9 Hz - 150 Hz, 10 cycles, 1 octave/min  6 kV contact discharge, 8 kV air discharge
Weight Protection class  Mechanical stability EC 60068-2-27 shock EC 60068-2-6 vibration  EMC interference immunity EN 61000-4-2 electrostatic discharge (ESD) EN 61000-4-3 electromagnetic field	7.5 kg IP 20  15 g, 11 ms duration, 18 shocks 1 mm, 2 Hz - 13.2 Hz, 90 min.; 0.7 g, 13.2 Hz - 100 Hz, 90 min.; 3.5 mm, 3 Hz - 9 Hz, 10 cycles, 1 octave/min.; 1 g, 9 Hz - 150 Hz, 10 cycles, 1 octave/min  6 kV contact discharge, 8 kV air discharge 10 V/m (80 - 1000 MHz)
Weight Protection class  Wechanical stability EC 60068-2-27 shock EC 60068-2-6 vibration  EMC interference immunity EN 61000-4-2 electrostatic discharge (ESD) EN 61000-4-3 electromagnetic field EN 61000-4-4 fast transients (burst)	7.5 kg IP 20  15 g, 11 ms duration, 18 shocks 1 mm, 2 Hz - 13.2 Hz, 90 min.; 0.7 g, 13.2 Hz - 100 Hz, 90 min.; 3.5 mm, 3 Hz - 9 Hz, 10 cycles, 1 octave/min.; 1 g, 9 Hz - 150 Hz, 10 cycles, 1 octave/min  6 kV contact discharge, 8 kV air discharge 10 V/m (80 - 1000 MHz) 2 kV power line, 1 kV data line
Weight Protection class  Mechanical stability EC 60068-2-27 shock EC 60068-2-6 vibration  EMC interference immunity EN 61000-4-2 electrostatic discharge (ESD) EN 61000-4-3 electromagnetic field EN 61000-4-4 fast transients (burst) EN 61000-4-5 surge voltage	7.5 kg IP 20  15 g, 11 ms duration, 18 shocks 1 mm, 2 Hz - 13.2 Hz, 90 min.; 0.7 g, 13.2 Hz - 100 Hz, 90 min.; 3.5 mm, 3 Hz - 9 Hz, 10 cycles, 1 octave/min.; 1 g, 9 Hz - 150 Hz, 10 cycles, 1 octave/min  6 kV contact discharge, 8 kV air discharge 10 V/m (80 - 1000 MHz) 2 kV power line, 1 kV data line power line: 2 kV (line/earth), 1 kV (line/line), 1 kV data line
Weight Protection class  Mechanical stability EC 60068-2-27 shock EC 60068-2-6 vibration  EMC interference immunity EN 61000-4-2 electrostatic discharge (ESD) EN 61000-4-3 electromagnetic field EN 61000-4-4 fast transients (burst) EN 61000-4-5 surge voltage EN 61000-4-6 conducted immunity	7.5 kg IP 20  15 g, 11 ms duration, 18 shocks 1 mm, 2 Hz - 13.2 Hz, 90 min.; 0.7 g, 13.2 Hz - 100 Hz, 90 min.; 3.5 mm, 3 Hz - 9 Hz, 10 cycles, 1 octave/min.; 1 g, 9 Hz - 150 Hz, 10 cycles, 1 octave/min  6 kV contact discharge, 8 kV air discharge 10 V/m (80 - 1000 MHz) 2 kV power line, 1 kV data line
Weight Protection class  Mechanical stability EC 60068-2-27 shock EC 60068-2-6 vibration  EMC interference immunity EN 61000-4-2 electrostatic discharge (ESD) EN 61000-4-3 electromagnetic field EN 61000-4-4 fast transients (burst) EN 61000-4-5 surge voltage EN 61000-4-6 conducted immunity EMC emitted immunity ECC CFR47 Part 15	7.5 kg IP 20  15 g, 11 ms duration, 18 shocks 1 mm, 2 Hz - 13.2 Hz, 90 min.; 0.7 g, 13.2 Hz - 100 Hz, 90 min.; 3.5 mm, 3 Hz - 9 Hz, 10 cycles, 1 octave/min.; 1 g, 9 Hz - 150 Hz, 10 cycles, 1 octave/min  6 kV contact discharge, 8 kV air discharge 10 V/m (80 - 1000 MHz) 2 kV power line, 1 kV data line power line: 2 kV (line/earth), 1 kV (line/line), 1 kV data line
Weight Protection class  Mechanical stability EC 60068-2-27 shock EC 60068-2-6 vibration  EMC interference immunity EN 61000-4-2 electrostatic discharge (ESD) EN 61000-4-3 electromagnetic field EN 61000-4-4 fast transients (burst) EN 61000-4-5 surge voltage EN 61000-4-6 conducted immunity EMC emitted immunity ECC CFR47 Part 15	7.5 kg IP 20  15 g, 11 ms duration, 18 shocks 1 mm, 2 Hz - 13.2 Hz, 90 min.; 0.7 g, 13.2 Hz - 100 Hz, 90 min.; 3.5 mm, 3 Hz - 9 Hz, 10 cycles, 1 octave/min.; 1 g, 9 Hz - 150 Hz, 10 cycles, 1 octave/min  6 kV contact discharge, 8 kV air discharge 10 V/m (80 - 1000 MHz) 2 kV power line, 1 kV data line power line: 2 kV (line/earth), 1 kV (line/line), 1 kV data line 3 V (10 kHz - 150 kHz), 10 V (150 kHz - 80 MHz)
Weight Protection class  Mechanical stability IEC 60068-2-27 shock IEC 60068-2-6 vibration  EMC interference immunity EN 61000-4-2 electrostatic discharge (ESD) EN 61000-4-3 electromagnetic field EN 61000-4-4 fast transients (burst) EN 61000-4-5 surge voltage EN 61000-4-6 conducted immunity EMC emitted immunity FCC CFR47 Part 15 EN 55022  Approvals	7.5 kg IP 20  15 g, 11 ms duration, 18 shocks 1 mm, 2 Hz - 13.2 Hz, 90 min.; 0.7 g, 13.2 Hz - 100 Hz, 90 min.; 3.5 mm, 3 Hz - 9 Hz, 10 cycles, 1 octave/min.; 1 g, 9 Hz - 150 Hz, 10 cycles, 1 octave/min  6 kV contact discharge, 8 kV air discharge 10 V/m (80 - 1000 MHz) 2 kV power line, 1 kV data line power line: 2 kV (line/earth), 1 kV (line/line), 1 kV data line 3 V (10 kHz - 150 kHz), 10 V (150 kHz - 80 MHz)  FCC CFR47 Part 15 Class A EN 55022 Class A
Weight Protection class  Mechanical stability IEC 60068-2-27 shock IEC 60068-2-6 vibration  EMC interference immunity EN 61000-4-2 electrostatic discharge (ESD) EN 61000-4-3 electromagnetic field EN 61000-4-5 surge voltage EN 61000-4-5 surge voltage EN 61000-4-6 conducted immunity EMC emitted immunity FCC CFR47 Part 15 EN 55022  Approvals Safety of industrial control equipment	7.5 kg IP 20  15 g, 11 ms duration, 18 shocks 1 mm, 2 Hz - 13.2 Hz, 90 min.; 0.7 g, 13.2 Hz - 100 Hz, 90 min.; 3.5 mm, 3 Hz - 9 Hz, 10 cycles, 1 octave/min.; 1 g, 9 Hz - 150 Hz, 10 cycles, 1 octave/min  6 kV contact discharge, 8 kV air discharge 10 V/m (80 - 1000 MHz) 2 kV power line, 1 kV data line power line: 2 kV (line/earth), 1 kV (line/line), 1 kV data line 3 V (10 kHz - 150 kHz), 10 V (150 kHz - 80 MHz)  FCC CFR47 Part 15 Class A EN 55022 Class A  cUL 508 (E175531) pending
Weight Protection class  Mechanical stability EC 60068-2-27 shock IEC 60068-2-6 vibration  EMC interference immunity EN 61000-4-2 electrostatic discharge (ESD) EN 61000-4-3 electromagnetic field EN 61000-4-5 surge voltage EN 61000-4-6 conducted immunity EMC emitted immunity FCC CFR47 Part 15 EN 55022  Approvals Safety of industrial control equipment Germanischer Lloyd	7.5 kg IP 20  15 g, 11 ms duration, 18 shocks 1 mm, 2 Hz - 13.2 Hz, 90 min.; 0.7 g, 13.2 Hz - 100 Hz, 90 min.; 3.5 mm, 3 Hz - 9 Hz, 10 cycles, 1 octave/min.; 1 g, 9 Hz - 150 Hz, 10 cycles, 1 octave/min  6 kV contact discharge, 8 kV air discharge 10 V/m (80 - 1000 MHz) 2 kV power line, 1 kV data line power line: 2 kV (line/earth), 1 kV (line/line), 1 kV data line 3 V (10 kHz - 150 kHz), 10 V (150 kHz - 80 MHz)  FCC CFR47 Part 15 Class A EN 55022 Class A  cUL 508 (E175531) pending pending
Weight Protection class  Mechanical stability IEC 60068-2-27 shock IEC 60068-2-6 vibration  EMC interference immunity EN 61000-4-2 electrostatic discharge (ESD) EN 61000-4-3 electromagnetic field EN 61000-4-5 surge voltage EN 61000-4-6 conducted immunity EMC emitted immunity FCC CFR47 Part 15 EN 55022  Approvals Safety of industrial control equipment Germanischer Lloyd Safety of information technology equipment	7.5 kg IP 20  15 g, 11 ms duration, 18 shocks 1 mm, 2 Hz - 13.2 Hz, 90 min.; 0.7 g, 13.2 Hz - 100 Hz, 90 min.; 3.5 mm, 3 Hz - 9 Hz, 10 cycles, 1 octave/min.; 1 g, 9 Hz - 150 Hz, 10 cycles, 1 octave/min  6 kV contact discharge, 8 kV air discharge 10 V/m (80 - 1000 MHz) 2 kV power line, 1 kV data line power line: 2 kV (line/earth), 1 kV (line/line), 1 kV data line 3 V (10 kHz - 150 kHz), 10 V (150 kHz - 80 MHz)  FCC CFR47 Part 15 Class A EN 55022 Class A  cUL 508 (E175531) pending
Mounting Weight Protection class  Mechanical stability IEC 60068-2-27 shock IEC 60068-2-6 vibration  EMC interference immunity EN 61000-4-2 electrostatic discharge (ESD) EN 61000-4-3 electromagnetic field EN 61000-4-5 surge voltage EN 61000-4-6 conducted immunity EMC emitted immunity FCC CFR47 Part 15 EN 55022 Approvals Safety of industrial control equipment Germanischer Lloyd Safety of information technology equipment Railway norm Scope of delivery and accessories	7.5 kg IP 20  15 g, 11 ms duration, 18 shocks 1 mm, 2 Hz - 13.2 Hz, 90 min.; 0.7 g, 13.2 Hz - 100 Hz, 90 min.; 3.5 mm, 3 Hz - 9 Hz, 10 cycles, 1 octave/min.; 1 g, 9 Hz - 150 Hz, 10 cycles, 1 octave/min  6 kV contact discharge, 8 kV air discharge 10 V/m (80 - 1000 MHz) 2 kV power line, 1 kV data line power line: 2 kV (line/earth), 1 kV (line/line), 1 kV data line 3 V (10 kHz - 150 kHz), 10 V (150 kHz - 80 MHz)  FCC CFR47 Part 15 Class A EN 55022 Class A  cUL 508 (E175531) pending pending cUL 60950 (E168643) pending
Weight Protection class  Mechanical stability IEC 60068-2-27 shock IEC 60068-2-6 vibration  EMC interference immunity EN 61000-4-2 electrostatic discharge (ESD) EN 61000-4-3 electromagnetic field EN 61000-4-5 surge voltage EN 61000-4-6 conducted immunity EMC emitted immunity FCC CFR47 Part 15 EN 55022  Approvals Safety of industrial control equipment Germanischer Lloyd Safety of information technology equipment Railway norm	7.5 kg IP 20  15 g, 11 ms duration, 18 shocks 1 mm, 2 Hz - 13.2 Hz, 90 min.; 0.7 g, 13.2 Hz - 100 Hz, 90 min.; 3.5 mm, 3 Hz - 9 Hz, 10 cycles, 1 octave/min.; 1 g, 9 Hz - 150 Hz, 10 cycles, 1 octave/min  6 kV contact discharge, 8 kV air discharge 10 V/m (80 - 1000 MHz) 2 kV power line, 1 kV data line power line: 2 kV (line/earth), 1 kV (line/line), 1 kV data line 3 V (10 kHz - 150 kHz), 10 V (150 kHz - 80 MHz)  FCC CFR47 Part 15 Class A EN 55022 Class A  cUL 508 (E175531) pending pending cUL 60950 (E168643) pending

## Chassis > Versions

Туре	MACH4002-24G+3X-L3E	MACH4002-24G+3X-L3P
Order No.	943 915-201	943 915-301
	MACH 4000, modular, managed Industrial Backbone-Router, Layer 3 Switch with Software Enhanced.	MACH 4000, modular, managed Industrial Backbone-Router, Layer 3 Switch with Software Professional.
Service Routing  Dynamic routing Multicast routing	static routing, VRRP router redundancy; layer 3 - ACL, HiVRRP router redundancy < 500 ms RIP V1/2	static routing, VRRP router redundancy; layer 3 - ACL, HiVRRP router redundancy < 500 ms RIP V1/2, OSPF Multicast routing DVMRP/PIM DM

## MACH 4000 > Chassis

Туре	MACH4002-48G-L2P
Order No.	943 911-101
	"7. HERRICAN Or. HERRICAN
	Commence CO. Management CO.
	MARKET I STATE OF THE PARTY OF
	MACH 4000, modular, managed Industrial Backbone-Switch, Layer 2 Switch with Software
Duradical describation	Professional.
Product description Port type and quantity	up to 48 Gigabit-Ethernet ports, thereof up to 32 Gigabit-Ethernet ports via media modules practica-
Tort typo and quantity	ble,
	16 Gigabit TP (10/100/1000Mbit/s) therof 8 as combo SFP(100/1000MBit/s)/TP ports are integral
	installed
More Interfaces	1 plug in terminal block 4 pin 2y agreeoe manual or automatic awitabable (1A at 240 V DC)
Power supply/signaling contact V.24 interface	1 plug-in terminal block, 4-pin, 2x egresses manual or automatic switchable (1A at 240 V DC) 1 x RJ11 socket, serial interface to the configuration of devices
USB interface	1USB interface to connect auto-configuration adapter (ACA21-USB)
Network size - cascadibility	
Line - / star topology	any
Ring structure (HIPER-Ring) quantity switches	ring recovery time < 50 ms typ. at LWL
Power requirements	power cumply unit MA C vy or MA Power Change with never with the control of the c
Operating voltage Power consumption	power supply unit M4-S-xx or M4-Power Chassis with power supply unit please order separately 70 W (without media modules)
Service	10 11 (maious modulos)
Management	serial interface, web interface, SNMP V1/V2/V3, HiVision, file transfer SW HTTP/TFTP
Diagnostics	LEDs (power, link status, data, 100 Mbit/s, auto-negotiation, full-duplex, error, redundancy manage-
	ment, ring-port, LED-test), signal contact, syslog, logfile, RMON, port mirroring, Topology Discovery
Configuration	IEEE 802.1AB (LLDP) command line interface (CLI), TELNET, BootP, DHCP, DHCP Option 82, HiDiscovery, auto-configura-
Configuration	tion adapter (ACA21-USB)
Security	port-security (MAC- and IP-adresses), access control to agent (VLAN/IP) authentication 802.1x, SSF
	SSL, SNMP V3
Other services	QoS 8 classes, priorisation (IEEE 802.1D/p), VLAN (IEEE 802.1Q), multicast (IGMP snooping/querier)
	broadcastlimiter, flow control IEEE 802.3x, SNTP (Simple Network Time Protocol), TOS (Type of Service) DiffServ (DSCP), TOS-Prio-Mapping, protocol based VLANs (IP, nonIP Traffic), Traffic
	Shaping
Prepared for	MSTP-802.1s
Routing	
Dynamic routing Multicast routing	
Redundancy	
Redundancy functions	HIPER-Ring (ring structure), RSTP IEEE 802.1D/w (rapid spanning tree protocol), redundant net-
	work/ring coupling (master/slave functionality), redundant 24 V power supply by M4-Power basic
	device, redundant signal contact, link aggregation dynamic and static (max. 7 trunks, 8 ports/trunk,
Ambient conditions	LACP)
Operating temperature	0 °C to +60 °C
Storage/transport temperature	-25 °C to +70 °C
Relative humidity (non-condensing)	10% to 95%
MTBF	
Mechanical construction Dimensions (W x H x D)	480 mm x 88 mm x 435 mm
Mounting	19" control cabinet
Weight	7.5 kg
Protection class	IP 20
Mechanical stability	
IEC 60068-2-27 shock	15 g, 11 ms duration, 18 shocks
IEC 60068-2-6 vibration	1 mm, 2 Hz - 13.2 Hz, 90 min.; 0.7 g, 13.2 Hz - 100 Hz, 90 min.; 3.5 mm, 3 Hz - 9 Hz, 10 cycles, 1 octave/min.; 1 g, 9 Hz - 150 Hz, 10 cycles, 1 octave/min
EMC interference immunity	33.2.7.1.1.1., 1 g, 3 1 12 133 12, 13 0y0103, 1 00tavo/111111
EN 61000-4-2 electrostatic discharge (ESD)	6 kV contact discharge, 8 kV air discharge
EN 61000-4-3 electromagnetic field	10 V/m (80 - 1000 MHz)
EN 61000-4-4 fast transients (burst)	2 kV power line; 1 kV data line
EN 61000-4-5 surge voltage EN 61000-4-6 conducted immunity	power line: 2 kV (line/earth), 1 kV (line/line), 1 kV data line 3 V (10 kHz - 150 kHz), 10 V (150 kHz - 80 MHz)
EMC emitted immunity	5 + (15 M 12 100 M 12), 10 + (100 M 12 - 00 WII 12)
FCC CFR47 Part 15	FCC CFR47 Part 15 Class A
EN 55022	EN 55022 Class A
Approvals	
Safety of industrial control equipment	cUL 508 (E175531) pending
Germanischer Lloyd Safety of information technology equipment	pending cUL 60950 (E168643) pending
Railway norm	EN 50121-4:2000, electromagnetic compatibility along the route (> 10m)
Scope of delivery and accessories	needs, seed and grade companionly doing the route (> 1011)
Scope of delivery	device, terminal block, operating manual, fan M4-AIR installed
Accessories to order separately	SFP transceiver (100/1000MBit/s), Power supply unit, auto-configuration adapter (ACA21-USB), net
	work management with Industrial HiVision

## Chassis > Versions

Туре	MACH4002-48G-L3E	MACH4002-48G-L3P
Order No.	943 911-201	943 911-301
	MACH 4000, modular, managed Industrial Backbone-Router, Layer 3 Switch with Software Enhanced.	MACH 4000, modular, managed Industrial Backbone-Router, Layer 3 Switch with Software Professional.
Service Routing  Dynamic routing Multicast routing	static routing, VRRP router redundancy; layer 3 - ACL, HiVRRP router redundancy < 500 ms RIP V1/2	static routing, VRRP router redundancy; layer 3 - ACL, HiVRRP router redundancy < 500 ms RIP V1/2, OSPF Multicast routing DVMRP/PIM DM



## MACH 4000 > Chassis

Туре	MACH4002 48G+3X-L2P
Order No.	943 878-101
	A PARTICIPATION OF THE PROPERTY OF THE PARTICIPATION OF THE PARTICIPATIO
	MACH 4000, modular, managed Industrial Backbone-Switch, Layer 2 Switch with Software Professional.
Product description Port type and quantity	up to 48 Gigabit-Ethernet and 3x 10Gigabit-Ethernet ports, thereof up to 16 Gigabit-Ethernet ports via media modules practicable, 3x 10Gigabit XFP sockets and 16 Gigabit TP (10/100/1000Mbit/s) ports are integral installed
More Interfaces Power supply/signaling contact V.24 interface USB interface	1 plug-in terminal block, 4-pin, 2x egresses manual or automatic switchable (1A at 240 V DC) 1 x RJ11 socket, serial interface to the configuration of devices 1USB interface to connect auto-configuration adapter (ACA21-USB)
Network size - cascadibility Line - / star topology Ring structure (HIPER-Ring) quantity switches	any ring-recovery time < 50 ms typ. at LWL
Power requirements Operating voltage Power consumption	power supply unit M4-S-xx or M4-Power Chassis with power supply unit please order separately 70 W (without media modules)
Service Management Diagnostics	serial interface, web interface, SNMP V1/V2/V3, HiVision, file transfer SW HTTP/TFTP LEDs (power, link status, data, 100 Mbit/s, auto-negotiation, full-duplex, error, redundancy management, ring-port, LED-test), signal contact, syslog, logfile, RMON, port mirroring, Topology Discovery IEEE 802.1AB (LLDP)
Configuration Security	command line interface (CLI), TELNET, BootP, DHCP, DHCP Option 82, HiDiscovery, auto-configuration adapter (ACA21-USB) port-security (MAC- and IP-adresses), access control to agent (VLAN/IP) authentication 802.1x, SSH
Other services	SSL, SNMP V3  QoS 8 classes, priorisation (IEEE 802.1D/p), VLAN (IEEE 802.1Q), multicast (IGMP snooping/querier) broadcastlimiter, flow control IEEE 802.3x, SNTP (Simple Network Time Protocol), TOS (Type of Service) DiffServ (DSCP), TOS-Prio-Mapping, protocol based VLANs (IP, nonIP Traffic), Traffic Shaping
Prepared for Routing Dynamic routing Multicast routing	MSTP-802.1s
Redundancy Functions	HIPER-Ring (ring structure), RSTP IEEE 802.1D/w (rapid spanning tree protocol), redundant network/ring coupling (master/slavefunctionality), redundant 24 V power supply by M4-Power basic device, redundant signal contact, link aggregation dynamic and static (max. 7 trunks, 8 ports/trunk, LACP)
Ambient conditions Operating temperature Storage/transport temperature Relative humidity (non-condensing) MTBF	0 °C to +60 °C -25 °C to +70 °C 10% to 95%
Mechanical construction Dimensions (W x H x D) Mounting Weight Protection class	480 mm x 88 mm x 435 mm 19" control cabinet 7.5 kg IP 20
Mechanical stability IEC 60068-2-27 shock IEC 60068-2-6 vibration	15 g, 11 ms duration, 18 shocks 1 mm, 2 Hz - 13.2 Hz, 90 min.; 0.7 g, 13.2 Hz - 100 Hz, 90 min.; 3.5 mm, 3 Hz - 9 Hz, 10 cycles, 1 octave/min.; 1 g, 9 Hz - 150 Hz, 10 cycles, 1 octave/min
EMC interference immunity EN 61000-4-2 electrostatic discharge (ESD) EN 61000-4-3 electromagnetic field EN 61000-4-4 fast transients (burst) EN 61000-4-5 surge voltage EN 61000-4-6 conducted immunity	6 kV contact discharge, 8 kV air discharge 10 V/m (80 - 1000 MHz) 2 kV power line, 1 kV data line power line: 2 kV (line/earth), 1 kV (line/line), 1 kV data line 3 V (10 kHz - 150 kHz), 10 V (150 kHz - 80 MHz)
EMC emitted immunity FCC CFR47 Part 15 EN 55022	FCC CFR47 Part 15 Class A EN 55022 Class A
Approvals Safety of industrial control equipment Germanischer Lloyd Safety of information technology equipment Railway norm	cUL 508 (E175531) pending pending cUL 60950 (E168643) pending EN 50121-4:2000, electromagnetic compatibility along the route (> 10m)
Scope of delivery and accessories Scope of delivery Accessories to order separately	device, terminal block, operating manual, fan M4-AIR installed SFP transceiver (100/1000MBit/s), Power supply unit, auto-configuration adapter (ACA21-USB), network management with Industrial HiVision

## Chassis > Versions

Туре	MACH4002 48G+3X-L3E	MACH4002 48G+3X-L3P
Order No.	943 878-201	943 878-301
	MACH 4000, modular, managed Industrial Backbone-Router, Layer 3 Switch with Software Enhanced.	MACH 4000, modularer, managed Industrial Backbone-Router, Layer 3 Switch mit Software Professional .
Service		
Routing	static routing, VRRP router redundancy; layer 3 - ACL, HiVRRP router redundancy < 500 ms	static routing, VRRP router redundancy; layer 3 - ACL, HiVRRP router redundancy < 500 ms
Dynamic routing Multicast routing	RIP V1/2	RIP V1/2, OSPF Multicast routing DVMRP/PIM DM

Туре	MACH4002 48+4G-L3E
Order No.	943 859-201
	MACH 4000, modular, managed Industrial Backbone-Router, Layer 3 Switch with Software Enhanced.
Service Routing	static routing, VRRP router redundancy; layer 3 - ACL, HiVRRP router redundancy < 500 ms
Dynamic routing	RIP V1/2

## MACH 4000 > Chassis

Туре	MACH4002 48+4G-L2P
Order No.	943 859-101
	· · · · · · · · · · · · · · · · · · ·
	- RECEDED OF RESIDENCE
	Manual Branch W. C.
	MACH 4000, modular, managed Industrial Backbone-Switch, Layer 2 Switch with Software
	Professional.
Product description	
Port type and quantity	up to 48 Fast-Ethernet and 4 Gigabit-Ethernet ports, thereof up to 32 Fast-Ethernet ports via media modules practicable,
	4 Gigabit Combo ports and 16 x 10/100Mbit/s Fast-Ethernet ports are integral installed
More Interfaces	
Power supply/signaling contact	1 plug-in terminal block, 4-pin, 2x egresses manual or automatic switchable (1A at 240 V DC)
/.24 interface JSB interface	1 x RJ11 socket, serial interface to the configuration of devices 1USB interface to connect auto-configuration adapter (ACA21-USB)
Network size - cascadibility	103b interface to connect auto-configuration adapter (ACA21-03b)
Line - / star topology	any
Ring structure (HIPER-Ring) quantity switches	ring recovery time < 50 ms typ. at LWL
Power requirements	nower gunnly unit MA C vv or MA Dower Chaosis with never gunnly unit places and
Operating voltage Power consumption	power supply unit M4-S-xx or M4-Power Chassis with power supply unit please order separately 70 W (without media modules)
Service	To Tr (minost modulou)
Management	serial interface, web interface, SNMP V1/V2/V3, HiVision, file transfer SW HTTP/TFTP
Diagnostics	LEDs (power, link status, data, 100 Mbit/s, auto-negotiation, full-duplex, error, redundancy manage
	ment, ring-port, LED-test), signal contact, syslog, logfile, RMON, port mirroring, Topology Discover IEEE 802.1AB (LLDP)
Configuration	comand line interface (CLI), TELNET, BootP, DHCP, DHCP Option 82, HiDiscovery, auto-configurati
3	adapter (ACA21-USB)
Security	port-security (MAC- and IP-adresses), access control to agent (VLAN/IP) authentication 802.1x, SS
Other services	SSL, SNMP V3 QoS 8 classes, priorisation (IEEE 802.1D/p), VLAN (IEEE 802.1Q), multicast (IGMP snooping/querie
Strict 301 vioc3	broadcastlimiter, flow control IEEE 802.3x, SNTP (Simple Network Time Protocol), TOS (Type of
	Service) DiffServ (DSCP), TOS-Prio-Mapping, protocol based VLANs (IP, nonIP Traffic), Traffic
Duna - un al fou	Shaping MATD 200 4
Prepared for Routing	MSTP-802.1s
Dynamic routing	
Multicast routing	
Redundancy Redundancy functions	HIPER-Ring (ring structure), RSTP IEEE 802.1D/w (rapid spanning tree protocol), redundant net-
Todalidation Tallottono	work/ring coupling (master/slave functionality), redundant 24 V power supply by M4-Power basic
	device, redundant signal contact, link aggregation dynamic and static (max. 7 trunks, 8 ports/trunk
A I	LACP)
Ambient conditions Operating temperature	0 °C to +60 °C
Storage/transport temperature	-25 °C to +70 °C
Relative humidity (non-condensing)	10% to 95%
MTBF	28.6 years; MIL-HDBK 217F: Gb 25 °C
Mechanical construction Dimensions (W x H x D)	480 mm x 88 mm x 435 mm
Mounting	19" control cabinet
Veight	7.5 kg
Protection class  Mechanical stability	IP 20
EC 60068-2-27 shock	15 g, 11 ms duration, 18 shocks
EC 60068-2-6 vibration	1 mm, 2 Hz - 13.2 Hz, 90 min.; 0.7 g, 13.2 Hz - 100 Hz, 90 min.; 3.5 mm, 3 Hz - 9 Hz, 10 cycles, 1
	octave/min.; 1 g, 9 Hz - 150 Hz, 10 cycles, 1 octave/min
EMC interference immunity EN 61000-4-2 electrostatic discharge (ESD)	6 kV contact discharge, 8 kV air discharge
EN 61000-4-3 electrostatic discharge (ESD)	10 V/m (80 - 1000 MHz)
EN 61000-4-4 fast transients (burst)	2 kV power line, 1 kV data line
N 61000-4-5 surge voltage	power line: 2 kV (line/earth), 1 kV (line/line), 1 kV data line
EN 61000-4-6 conducted immunity	3 V (10 kHz - 150 kHz), 10 V (150 kHz - 80 MHz)
FCC CFR47 Part 15	FCC CFR47 Part 15 Class A
EN 55022	EN 55022 Class A
Approvals	III 500 (5/5550)
Safety of industrial control equipment	cUL 508 (E175531) pending pending
Germanischer Lloyd	· · ·
Germanischer Lloyd Safety of information technology equipment	cUL 60950 (E168643) pending EN 50121-4:2000, electromagnetic compatibility along the route (> 10m)
Germanischer Lloyd Safety of information technology equipment Railway norm Scope of delivery and accessories	cUL 60950 (E168643) pending EN 50121-4:2000, electromagnetic compatibility along the route (> 10m)
Germanischer Lloyd Safety of information technology equipment Railway norm	cUL 60950 (E168643) pending

## Chassis > Versions

Туре	MACH4002 48+4G-L3P
Order No.	943 859-301
	MACH 4000, modular, managed Industrial Backbone-Router, Layer 3 Switch with Software Professional.
Service	
Routing	static routing, VRRP router redundancy; layer 3 - ACL, HiVRRP router redundancy < 500 ms
Dynamic routing	RIP V1/2, OSPF
Multicast routing	Multicast routing DVMRP/PIM DM

#### MACH 4000 > Media modules

Туре	M4-FAST 8TP-RJ45-PoE	M4-8TP-RJ45
Order No.	943 873-001	943 863-001
	Media module for MACH 4000 10/100 BASE-TX mit power supply for terminals for IEEE 802.3af , Power over Ethernet (PoE) via data lines, max 100 W per MACH 4002	Media module for MACH 4000 10/100/1000 BASE-TX
Product description		
Port type and quantity	8 x 10/100 BASE-TX RJ45 sockets für TP cable, auto-crossing, auto-negotiation, auto-polarity	8 x 10/100/1000 Mbit/s RJ45 sockets für TP cable, auto-crossing, auto-negotiation, auto-polarity
Service		
Diagnostics	LEDs (power, link status, data, auto-negotiation, full duplex, ring port, LED test)	LEDs (power, link status, data, auto-negotiation, full duplex, ring port, LED test)
Technical data		
Operating voltage	power supply via the backplane of the MACH 4000 switches	power supply via the backplane of the MACH 4000 switches
Operating temperature	0 °C to +60 °C	0°C to +60°C
Power consumption	2 W + max 100 W ext. user	2 W

## MACH 4000 > XFP 10Gigabit-Ethernet Transceiver for media module

Туре	M-XFP ZR/LC	M-XFP ER/LC
Order No.	943 921-001	943 920-001
	XFP Fiberoptic 10Gigabit-Ethernet Transceiver	XFP Fiberoptic 10Gigabit-Ethernet Transceiver
Product description		
Port type and quantity	1 x 10GBASE with LC Connector	1 x 10GBASE with LC Connector
<b>Network size - length of cable</b> Multimode fiber (MM) 50/125 μm		
Single mode fiber (SM) 9/125 µm	40 - 80 km	10 - 40 km
Service		
Diagnostics	optical input- and output power, transceiver temperature	optical input- and output power, transceiver temperature
Technical data		
Operating voltage	power supply via media module	power supply via media module
Operating temperature	0°C to +60°C	0°C to +60°C
Power consumption	3 W	3 W

M4-GIGA 8-SFP	M4-FAST 8-SFP
943 879-001	943 864-001
Media module for MACH 4000 1000BASE-X	Media module for MACH 4000 10/100 BASE-FX
with SFP sockets (nicht MACH4002-48+4G)	with SFP sockets
8 x 100/1000 BASE-X using M-FAST SFP (100MBit/s) or M-SFP (1000MBit/s) transceiver	8 x 100 BASE-FX, with M-FAST SFP transceiver
LEDs (power, link status, data, full duplex, ring port, LED test)	LEDs (power, link status, data, full duplex, ring port, LED test)
power supply via the backplane of the MACH 4000 switches 0°C to +60°C 15 W	power supply via the backplane of the MACH 4000 switches 0°C to +60°C 15 W

M-XFP LR/LC	M-XFP SR/LC
943 919-001	943 917-001
The A	
XFP Fiberoptic 10Gigabit-Ethernet Transceiver	XFP Fiberoptic 10Gigabit-Ethernet Transceiver
1 x 10GBASE with LC Connector	1 x 10GBASE with LC Connector
2m - 10 km	33m or 300m (with modal bandwidth 2000[MHz x km] fibre)
optical input- and output power, transceiver temperature	optical input- and output power, transceiver temperature
power supply via media module 0°C to +60°C 3 W	power supply via media module 0°C to +60°C 3 W

#### MACH 4000 > Accessories

Туре	M4-S-AC/DC 300W	M4-S-24VDC 300W
Order No.	943 870-001	943 871-001
	Power supply for MACH 4002 switch chassis	Power supply for MACH 4002 chassis with two inputs for redundant power supply
Service		
Diagnostics	LEDs (P1) at basic device	LEDs (P1 und P2) at basic device
<b>Mechanical construction</b> Dimensions (W x H x D)		
Current consumption Activation current	typ. < 40 A at 265 V AC and cold start	
Technical data Operating voltage Operating temperature Input fequency Nominal power of voltage supply Characteristics	100-240 V AC 0°C to +60°C 47-63 Hz 350 W (230 V), 370 W (110 V)	24 V DC (19,2 V - 32 V) 0°C to +60°C 380 W
Power requirements Current consumption	1,8 A (230 V), 4,2 A (115V)	max. 21 A (24 V DC)
More Interfaces Voltage input	Non-heating appliance socket	plug-in terminal block
Scope of delivery and accessories Scope of delivery	device, manual	device, manual

Туре	M4-P-48VDC 300 W	M4-AIR
Order No.	943 877-001	943 869-001
	Power supply for M4-Power chassis with two inputs for redundant power supply	Fan module for MACH 4002 chassis, four redundant fans
Service	150 (00 100)	
Diagnostics	LEDs (P3 und P4) at basic device	LEDs (FAN) at basic device
Mechanical construction Dimensions (W x H x D)		
Current consumption Activation current		
Technical data Operating voltage Operating temperature Input fequency Nominal power of voltage supply Characteristics	48 V DC (38 V - 72 V) 0°C to +60°C 350 W	0°C to +60°C
Power requirements Current consumption	max. 10,1 A (48 V DC)	
More Interfaces Voltage input	plug-in terminal block	
Scope of delivery and accessories Scope of delivery	device, power-cable 1m (M4-POWER to Switch)	device

#### MACH 4000 > Accessories

M4-S-48VDC 300W	M4-P-AC/DC 300 W	M4-P-24VDC 300 W
943 872-001	943 875-001	943 876-001
Power supply for MACH 4002 chassis with two inputs for redundant power supply	Power supply for M4-Power chassis	Power supply for M4-Power chassis with two inputs for redundant power supply
LEDs (P1 und P2) at basic device	LEDs (P3) at basic device	LEDs (P3 und P4) at basic device
	typ. < 40 A at 265 V AC and cold start	
48 V DC (38,4 V - 60 V) 0°C to +60°C	100-240 V AC 0°C to +60°C 47-63 Hz 350 W (230 V), 370 W (110 V)	24 V DC (19,2 V - 32 V) 0°C to +60°C 380 W
	330 vv (230 v), 370 vv (110 v)	300 vv
max. 10,1 A (48 V DC)	max. 1,8 A (230 V), 4,2 A (110V)	max. 21 A (24 V DC)
plug-in terminal block	Non-heating appliance socket	plug-in terminal block
device, manual	device, power-cable 1m (M4-POWER to Switch)	device, power-cable 1m (M4-POWER to Switch)

M4-POWER	M4-POWERCABLE	M4-RACKMOUNT-50mm
943 874-001	943 922-001	943 951-001
M4-Power chassis for up to three power wupp- lies M4-P-xx for power supply redundancy	Spare power cable for use between M4- POWER chassis and MACH 4002 basic device, length 1m	Longer fixing brackets for assembling the MACH 4000 in a 19" rack, 50 mm deeper
480 mm x 88 mm x 435 mm		110 mm x 88 mm x 19 mm
see power supplies M4-P-AC/DC 300W, M4-P-		
24VDC 300 W, M4-P-48VDC 300W		
device, manual	Power cable 1m	5 pairs (10 items) fixing brackets, mounting instructions

#### MACH 4000 > Accessories

Туре	M4-RACKMOUNT
Order No.	Spare fixing brackets for assembling the MACH 4000 in a 19" rack
Service Diagnostics	4000 III a 13 Taon
<b>Mechanical construction</b> Dimensions (W x H x D)	60 mm x 88 mm x 19 mm
Current consumption Activation current	
Technical data Operating voltage Operating temperature Input fequency Nominal power of voltage supply Characteristics	
Power requirements Current consumption	
More Interfaces Voltage input	
Scope of delivery and accessories Scope of delivery	5 pairs (10 items) fixing brackets, mounting instructions



#### When the going gets tough on the verge of the office world:

The genuine industrial-grade Workgroup Switches MACH100/PowerLION



- Industrial-grade switch with built-in media conversion
- Available with fixed port count or as modular workgroup switches
- . High quality and durability
- Low initial investment compared to solutions that need additional media converters; low ongoing costs
- ACA support Security/ Authentication/VLAN, SpanningTree, etc.
- Fanless design
- Hot-swappable modules
- Hirschmann™ CLI and WEB interface
- Range of functions similar to L2P firmware: DHCP Option 82, HiDiscovery, HIPER-Ring, MRP RSTP, disable learning, SNTP; Industrial Profiles (EtherNet/IP, Profinet)
- Fully integrated in Industrial HiVision
- Temperature range: 0° C up to +50° C

Price-conscious automation in environments closely tied to the office setup place enormous demands on hardware. Because large amounts of data have to be processed quickly, safely and flexibly – after all, data has a short expiry period. A workgroup switch must therefore meet the requirements of the office environment and above all have one thing in particular: maximum performance.

Hirschmann™ has expanded its product range with the Fast Ethernet workgroup switches of the MACH100 Family. These Switches support Profinet and EtherNet/IP protocols. This way workgroups can be net worked by copper cables and via fiber optics, and can be connected to the backbone. For this purpose 2 Gigabit Combo ports are available. The switches are offered in versions with 8 or 24 permanently installed Fast Ethernet ports, or as modular devices with 8 ports and slots for 2 additional 8 port media

modules. The switches are designed for a temperature range from 0°C up to +50°C and support a large range of management and redundancy modes, as well as several functions for configuration and diagnostics. Further features are fanless cooling as well as an optional power supply. As a result the devices of the MACH100 Family offer a high level of security and flexibility for Ethernet network design or upgrade in production-related areas.

As Hirschmann™ is a true "boardroom to factory floor" networking company, part of the product offering includes high quality, high performance switches without the industrial ratings. The PowerLION meets the needs of IT professionals. The full-featured management and high traffic performance makes the PowerLION compatible with larger office-grade brands while maintaining an economical price. .






#### Accessories

for this family you can find on the following pages: Transceiver Page 212 System Accessories Page 220





#### Hirschmann™ Competence Center

Also in the Control Room the Hirschmann™ Competence Center ensures appropriate service and support for your industrial network. With consulting offers such as network optimization check, network technology evaluation or network baselining consulting and trainings such as PEd-Control Room Switches and XXd PowerLION. In addition, we support you with the installation and configuration, via our service hotline and later with Advance Hardware Replacement and warranty extensions.

www.hicomcenter.com

### MACH100 > Switches

Туре	MACH102-8TP
Order No.	943 969-001
	L. System
	26 port Fast Ethernet/Gigabit Ethernet Industrial Workgroup Switch (fix installed: 2 x GE, 8 x FE; via
	Media Modules 16 x FE), managed, Software Layer 2 Professional, Store-and-Forward-Switching,
Product description	fanless Design
Port type and quantity	Up to 26 Ethernet ports, thereof up to 16 Fast-Ethernet ports via media modules realisable; 8x TP
	(10/100 BASE-TX, RJ45) Fast Ethernet ports and 2 Gigabit Combo ports fix installed
More Interfaces Power supply/signaling contact	1 x plug-in terminal block, 2-pin, output manual or automatic switchable (max. 1 A, 24 V DC bzw. 24
Power supply/signaling contact	V AC)
V.24 interface	1 x RJ11 socket, serial interface for device configuration
USB interface	1 x to connect auto-configuration adapter ACA21-USB
Network size - length of cable Twisted pair (TP)	0 - 100m
Multimode fiber (MM) 50/125 µm	Fast Ethernet: cf. SFP LWL module M-FAST SFP-MM/LC; Gigabit Ethernet: cf. SFP LWL module M-
Marking and 6th and (AAA 0) 00 5 (4.05	SFP-SX/LC and M-SFP-LX/LC
Multimode fiber (MM) 62.5/125 μm	Fast Ethernet: cf. SFP LWL module M-FAST SFP-MM/LC; Gigabit Ethernet: cf. SFP LWL module M-SFP-SX/LC and M-SFP-LX/LC
Single mode fiber (SM) 9/125 µm	Fast Ethernet: cf. SFP LWL module M-FAST SFP-SM/LC and M-FAST SFP-SM+/LC; Gigabit
Single mode fiber (LIV 0/105 / bank	Ethernet: cf. SFP LWL module M-SFP-LX/LC
Single mode fiber (LH) 9/125 µm (long haul transceiver)	Fast Ethernet: cf. SFP LWL modul M-FAST SFP-LH/LC; Gigabit Ethernet: cf. SFP LWL modul M-SFP-LH/LC and M-SFP-LH+/LC
Network size - cascadibility	
Line - / star topology	any
Ring structure (HIPER-Ring) quantity switches  Power requirements	50 (reconfiguration time < 0,3 sec.)
Operating voltage	100 - 240 VAC, 47 - 63 Hz
Power output in Btu (IT) h	41 (without media modules)
Rated current Power consumption	0.4 - 0.2 A 12 W (without media modules)
Software	12 W (Without friedra friedries)
Management	serial Interface, web interface, SNMP V1/V2, HiVision file transfer SW HTTP/TFTP
Diagnostics	LEDs, log-file, syslog, signal contact, RMON (statistic, history, alarms, events), port mirroring, topolo-
Configuration	gy discovery 802.1AB, cable diagnostic  Comand line interface (CLI), TELNET, BootP, DHCP, DHCP option 82, HIDiscovery, auto-configuration
, and the second	adapter (ACD11, ACA21-USB), Watchdog configuration; integrated DHCP server
Security Redundancy functions	Port security (IP and MAC), SNMP V3, SSH, authentication (802.1x) HIPER-ring (ring structure), MRP (IEC-ring functionality), RSTP 802.1D-2004, redundant network/ring
neduridancy functions	coupling, dual homing, link aggregation
Filter	QoS 4 Klassen, Portpriorisierung (IEEE 802.1D/p), VLAN (IEEE 802.1Q), shared VLAN learning,
	Multicast (IGMP Snooping/Querier), Multicast Detection unknown Multicast, Broadcastlimiter, Fast Aging, Multicast GMRP IEEE 802.1D
Industrial Profiles	EtherNet/IP, PROFINET, configuration and diagnostic via automation software tools like e.g. STEP7,
D. III	or Control Logix
Realtime Flow control	SNTP server, realtime clock with energy buffer Flow Control 802.3x, Port Priority 802.1D/p, Priority (TOS/DIFFSERV), Prio (MAC/IP), Prio Mapping
	(TOS Layer2), Traffic Shaping (Unicast, Multicast, Broadcast) Ingress / Egress
Ambient conditions	25 - 700
Operating temperature Storage/transport temperature	0° - +50°C -20° - +85°C
Relative humidity (non-condensing)	10% to 95%
MTBF	15.67 years (MIL-HDBK-217F Gb 25°C) (without media modules)
Mechanical construction Dimensions (W x H x D)	448 v 310 v 44 (without fiving bracket)
Mounting	448 x 310 x 44 (without fixing bracket)  19" control cabinet
Weight	3.60 kg
Protection class	IP20
EMC interference immunity EN 61000-4-2 electrostatic discharge (ESD)	4 kV contact discharge, 8 kV air discharge
EN 61000-4-3 electromagnetic field	10 V/m (80 - 2700 MHz)
EN 61000-4-4 fast transients (burst)	2 kV power line, 4 kV data line
EN 61000-4-5 surge voltage EN 61000-4-6 conducted immunity	power line: 2 kV (line/earth), 1 kV (line/line), 4 kV data line 10 V (150 kHz - 80 MHz)
EMC emitted immunity	• • • • • • • • • • • • • • • • • • • •
FCC CFR47 Part 15	FCC 47 CFR Part 15 Class A
Approvals	EN 55022 Class A
Safety of industrial control equipment	cUL 508 (pending)
Safety of information technology equipment	
Safety of information technology equipment	

### Switches > Versions

Туре	MACH102-8TP-FR	MACH102-8TP-F
Order No.	943 969-301	943 969-201
	-1×2 10000	_ 11- D Z 00000
	10 port Fast Ethernet/Gigabit Ethernet Industrial Workgroup Switch (2 x GE, 8 x FE), managed, Software Layer 2 Professional, Store-and-Forward-Switching, fanless Design, redundant power supply	10 port Fast Ethernet/Gigabit Ethernet Industrial Workgroup Switch (2 x GE, 8 x FE), managed, Software Layer 2 Professional, Store-and-Forward-Switching, fanless Design
Product description		
Port type and quantity	10 ports in total; 8x (10/100 BASE-TX, RJ45) and 2 Gigabit Combo ports	10 ports in total; 8x (10/100 BASE-TX, RJ45) and 2 Gigabit Combo ports
Power requirements		
Power output in Btu (IT) h	44	41
Power consumption	13 W	12 W
Software Redundancy functions	HIPER-ring (ring structure), MRP (IEC-ring functionality), RSTP 802.1D-2004, redundant network/ring coupling, dual homing, link aggregation, redundant 100 - 240 VAC power supply	HIPER-ring (ring structure), MRP (IEC-ring functionality), RSTP 802.1D-2004, redundant network/ring coupling, dual homing, link aggregation
Ambient conditions	40.00 (AMIL LIPPLY 0475 OL 0500)	45.07 (44) 11001/ 0455 01 0500)
MTBF	18,06 years (MIL-HDBK-217F Gb 25°C)	15.67 years (MIL-HDBK-217F Gb 25°C)
Mechanical construction Weight	3.85 kg	3.60 kg

Туре	MACH102-8TP-R	MACH102-24TP-F
Order No.	943 969-101	943 969-401
		-1-2:0000 0000 0000
	26 port Fast Ethernet/Gigabit Ethernet Industrial Workgroup Switch (fix installed: 2 x GE, 8 x FE; via Media Modules 16 x FE), managed, Software Layer 2 Professional, Store-and-Forward-Switching, fanless Design, redundant power supply	26 port Fast Ethernet/Gigabit Ethernet Industrial Workgroup Switch (2 x GE, 24 x FE), managed, Software Layer 2 Professional, Store-and-Forward-Switching, fanless Design
Product description Port type and quantity	Lin to OC Ethornot novice thereof up to 1C East	OC monto in totals 24% (10/100 DACE TV DIAE)
Port type and quantity	Up to 26 Ethernet ports, thereof up to 16 Fast- Ethernet ports via media modules realisable; 8x TP (10/100 BASE-TX, RJ45) Fast Ethernet ports and 2 Gigabit Combo ports fix installed	26 ports in total; 24x (10/100 BASE-TX, RJ45) and 2 Gigabit Combo ports
Power requirements		
Power output in Btu (IT) h Power consumption	44 (without media modules) 13 W (without media modules)	55 16 W
Software Redundancy functions	HIPER-ring (ring structure), MRP (IEC-ring functionality), RSTP 802.1D-2004, redundant network/ring coupling, dual homing, link aggregation, redundant 100 - 240 VAC power supply	HIPER-ring (ring structure), MRP (IEC-ring functionality), RSTP 802.1D-2004, redundant network/ring coupling, dual homing, link aggregation
Ambient conditions MTBF	18.06 years (MIL-HDBK-217F Gb 25°C) (without media modules)	13.26 years (MIL-HDBK-217F Gb 25°C)
Mechanical construction Weight	3.85 kg	3.85 kg

### **Switches** > Versions

Туре	MACH102-24TP-FR
Order No.	943 969-501
	26 port Fast Ethernet/Gigabit Ethernet Industrial Workgroup Switch (2 x GE, 24 x FE), managed, Software Layer 2 Professional, Store-and-Forward-Switching, fanless Design, redundant power supply
Product description Port type and quantity	26 ports in total; 24x (10/100 BASE-TX, RJ45) and 2 Gigabit Combo ports
Power requirements Power output in Btu (IT) h Power consumption	58 17 W
Software Redundancy functions	HIPER-ring (ring structure), MRP (IEC-ring functionality), RSTP 802.1D-2004, redundant network/ring coupling, dual homing, link aggregation, redundant 100 - 240 VAC power supply
Ambient conditions MTBF	14.93 years (MIL-HDBK-217F Gb 25°C)
Mechanical construction Weight	4.10 kg

### MACH100 > Media modules

Туре	M1-8SFP
Order No.	943 970-301
	Media module for modular, managed, Industrial Workgroup Switch MACH100 100 BASE-X with SFP slots
Network size - length of cable Twisted pair (TP) Multimode fiber (MM) 50/125 μm Multimode fiber (MM) 62.5/125 μm Single mode fiber (SM) 9/125 μm Single mode fiber (LH) 9/125 μm (long haul transceiver)	0 - 100m cf. SFP LWL module M-FAST SFP-MM/LC cf. SFP LWL modul M-FAST SFP-MM/LC cf. SFP LWL-Modul M-FAST SFP-SM/LC and M-FAST SFP-SM+/LC cf. SFP LWL modul M-FAST SFP-LH/LC
Power requirements Rated current Power consumption	11 W (incl. SFP module
Ambient conditions Operating temperature Storage/transport temperature Relative humidity (non-condensing) MTBF	0° - +50°C -20° - +85°C 10% to 95% 109.33 years (MIL-HDBK-217F Gb 25°C)
Mechanical construction Dimensions (W x H x D) Mounting Weight Protection class	138 x 90 x 42 Media Module 0.13 kg IP20
EMC interference immunity EN 61000-4-2 electrostatic discharge (ESD) EN 61000-4-3 electromagnetic field EN 61000-4-4 fast transients (burst) EN 61000-4-5 surge voltage EN 61000-4-6 conducted immunity	4 kV contact discharge, 8 kV air discharge 10 V/m (80 - 2700 MHz) 2 kV power line, 4 kV data line power line: 2 kV (line/earth), 1 kV (line/line), 4 kV data line 10 V (150 kHz - 80 MHz)
EMC emitted immunity FCC CFR47 Part 15 EN 55022	FCC 47 CFR Part 15 Class A EN 55022 Class A
Approvals Safety of industrial control equipment Safety of information technology equipment Safety of information technology equipment	cUL 508 (pending)
Scope of delivery and accessories Scope of delivery	Media module, user manual

### Media modules > Versions

Туре	M1-8TP-RJ45	M1-8SM-SC
Order No.	943 970-001	943 970-201
	Media module for modular, managed, Industrial Workgroup Switch MACH100 10/100 BASE-TX	Media module for modular, managed, Industrial Workgroup Switch MACH100 100 BASE-FX Singlemode
Network size - length of cable		
Multimode fiber (MM) 50/125 μm Multimode fiber (MM) 62.5/125 μm	-	-
Single mode fiber (SM) 9/125 µm	-	0 - 32,5 km, 16 dB Link Budget at 1300 nm, A = 0,4 dB/km, 3 dB Reserve, D = 3,5 ps/(nm x
Single mode fiber (LH) 9/125 μm (long haul transceiver)	-	km) -
Power requirements		
Power consumption	2 W	10 W
Ambient conditions MTBF	169.95 years (MIL-HDBK-217F Gb 25°C)	72.54 years (MIL-HDBK-217F Gb 25°C)
Mechanical construction		
Weight	0.21 kg	0.18 kg

Туре	M1-8MM-SC
Order No.	943 970-101
	Media module for modular, managed, Industrial Workgroup Switch MACH100 100 BASE-FX Multimode
<b>Network size - length of cable</b> Multimode fiber (MM) 50/125 μm	0 - 5000 m, 8 dB Link Budget at 1300 nm, A = 1 dB/km, 3 dB Reserve, B = 800 MHz x km
Multimode fiber (MM) 62.5/125 μm	0 - 4000 m, 11 dB Link Budget at 1300 nm, A = 1 dB/km, 3 dB Reserve, B = 500 MHz x km
Single mode fiber (SM) 9/125 µm	-
Single mode fiber (LH) 9/125 µm (long haul transceiver)	-
Power requirements	
Power consumption	10 W
Ambient conditions MTBF	68.94 years (MIL-HDBK-217F Gb 25°C)
Mechanical construction Weight	0.21 kg

### LION Control Room Switch > Chassis

Туре	PowerLION-24 TP
Order No.	943 886-001
	The last last last last last last last last
	CANADA CANADA CANA
	The state of the s
	Gigabit Ethernet managed switch, store-and-forward forwarding scheme
Product description	
Port type and quantity	24 x 10/100/1000BASE-T ports (RJ-45 connectors), 4 of which are Gigabit Ethernet combo ports (RJ-45/SFP), with one optional 10GE uplink module, Layer 3
More Interfaces	(RJ-45/SFP), With one optional Toge uplink module, Layer 3
V.24 interface	outband management connection via V.24 (DB9 RS-232 console interface)
Network size - length of cable	Galdana management compositor na na (Baba no aba como monaco)
Twisted pair (TP)	0 - 100 m
Multimode fiber (MM) 50/125 μm	see media modules and transceivers
Multimode fiber (MM) 62.5/125 μm	see media modules and transceivers
Single mode fiber (SM) 9/125 µm	see media modules and transceivers
Network size - cascadibility Line - / star topology	ODV.
Power requirements	any
Operating voltage	min. 100 V, max. 240 V, input frequency: 47 to 63 Hz
Current consumption	max. 140 W
Service	
Management	SNMP v1 and SNMP v2 management functions, integration in HiVision; RMON (groups 1,2,3 and 9)
	web-based management;
	TELNET console interface; BOOTP and DHCP for IP address assignment; firmware upgraded by
	TFTP file transfer protocol through the Ethernet network; dual firmware images; configuration file upload/download by TFTP protocol; two or more Configuration files; sytem error
	log (syslog)
VLAN	IEEE 802.1Q; GVRP protocol for automatic VLAN registration and dynamic VLAN; management
Security	RADIUS client; TACACS+ client; HTTPs/SSL; Secure Shell (SSH, Secure Telnet); Access Control;
•	IEEE 802.1x port based security
Quality of Service	L2/L3/L4Traffic ClassIPv4 routing; CoS by IEEE 802.1p 4 priority queues control; WRR for priority
0.1	queues; Strict scheduling for priority queue; Rate Limiting; Random Early Detection (RED)
Other services	auto-sensing, auto-negotiation on all 10/100/1000BASE-T ports
	up to 16 kByte memory for MAC address entries flow control mechanism: backpressure for half duplex; full duplex mode
	port mirroring
	IGMP snooping
	broadcast storm control
	QoS: DiffServ, Traffic and Bandwidth Management, 8-level priority in switching
	stacking: stacks up to 10 units
Layer 3	IPv4 routing at wire speed; Static IP routes; RIP I and RIP II; OSPF routing; IP Multicast Routing: DVMRP, PIM-DM; IP Redundancy - VRRP
Redundancy	DVIVINE, FINI-DIVI, IF Neddilidancy - VENE
Redundancy functions	IEEE 802.1D Spanning Tree Protocol
	IEEE 802.1w Rapid Spanning Tree
	IEEE 802.1s Multiple Spanning Tree
	link aggregation:
	- up to 8 ports in one trunk
	- up to 4 trunk groups
	- 802.3ad (LACP) - Ether-channel (static truck)
Ambient conditions	Early original (State trady)
Operating temperature	0 °C to +40 °C
Storage/transport temperature	-40 °C to +70 °C
Relative humidity (non-condensing)	10% to 95%
MTBF	19.8 years
Mechanical construction	440 44 440
Dimensions (W x H x D)	440 mm x 44 mm x 410 mm
Mounting Protection class	19" cabinet or table unit IP 20
Scope of delivery and accessories	II ZU
Scope of delivery	device, AC power cord, serial cable, mounting brackets, manual
Accessories to order separately	SFP transceivers: M-SFP-SX/LC (943 014-001), M-SFP-LX/LC (943 015-001), M-SFP-LH/LC (943
,	042-001) and M-SFP-LH+/LC (943 049-001)
	10GE uplink: PowerLION-XM-10G (943 886-201), XENPAK-10G-LR (943 886-901)
	Stack cable: PowerLION-XM-C30 (943 886-401), PowerLION-XM-C130 (943 886-501)

#### LION Control Room Switch > Module

Туре	PowerLION-XM-10G	PowerLION-XM-C30
Order No.	943 886-201	943 886-401
	10 Gigabit Ethernet uplink module for PowerLION	10 Gigabit Ethernet stacking cable for PowerLION, 30cm
Product description Port type and quantity	1 X 10 GE, XENPAK Transceiver connector	
Network size - length of cable Single mode fiber (SM) 9/125 μm	see 10 GE optical transceiver, XENPAK-10G-LR	
Power requirements Current consumption	6 W	
Ambient conditions Operating temperature Storage/transport temperature Relative humidity (non-condensing)	0 °C to +40 °C -40 °C to +70 °C 10% to 95%	0 °C to +40 °C -40 °C to +70 °C 10% to 95%
<b>Mechanical construction</b> Dimensions (W x H x D) Mounting	180 mm x 40 mm x 200 mm plug-in device	30cm
Scope of delivery and accessories Scope of delivery	module	stacking cable, 30 cm

#### LION Control Room Switch > Fiberoptic Transceiver

Туре	GBIC SX	GBIC LX
Order No.	943 411-100	943 411-200
	GBIC tranceiver for expansion module LION- GBIC 1000BASE-SX	GBIC tranceiver for expansion module LION- GBIC 1000BASE-LX
Product description Port type and quantity	1 x 1000BASE-SX with duplex SC optical interface	1 x 1000BASE-LX with duplex SC optical interface
Network size - length of cable Multimode fiber (MM) 50/125 µm Multimode fiber (MM) 62.5/125 µm Single mode fiber (SM) 9/125 µm	500m 275m	10km
Power requirements Operating voltage Power consumption	via expansion module 5 W	via expansion module 5 W
Ambient conditions  Dperating temperature  Storage/transport temperature  Relative humidity (non-condensing)	0 °C to +50 °C -25 °C to +70 °C 10% to 95%	0 °C to +50 °C -25 °C to +70 °C 10% to 95%
Mechanical construction Dimensions (W x H x D) Mounting Weight Protection class	80 mm x 10 mm x 30 mm plug-in 40 g IP 20	80 mm x 10 mm x 30 mm plug-in 40 g IP 20
EMC emitted immunity FCC CFR47 Part 15 EN 55022	FCC CFR47 Part 15 Class A EN 55022 Class A	FCC CFR47 Part 15 Class A EN 55022 Class A
Scope of delivery and accessories Scope of delivery Accessories to order separately	transceiver	transceiver expansion module, order number: 943 118-605

#### LION Control Room Switch > Module

PowerLION-XM-C130	XENPAK-10G-LR
943 886-501	943 886-901
10 Gigabit Ethernet stacking cable for PowerLION, 130cm	10 Gigabit Ethernet optical transceiver for PowerLION
FowerLion, 130cm	FOWEILION
	1 X 10GBASE-LR, SC Duplex
	10 km
	6 W
0 °C to +40 °C -40 °C to +70 °C 10% to 95%	0 °C to +70 °C -40 °C to +70 °C 10% to 95%
130cm	45 mm x 20 mm x 130 mm Transceiver for PowerLION-XM-10G uplink module
stacking cable, 130 cm	transceiver



#### A continous stream of information.

Network Management with HiVision: all at a glance, everything under control.





- Operator Edition Network
   Management with
   25/50/100/250/500 nodes (IP addresses) for Windows and Linux.
- Monitoring of device status, link and connection status, power supply, fans etc.
- Graphical illustration for networks.
- OPC and ActiveX interface for linking to SCADA systems.
- Alarm and event logging with definition of event actions, e.g. information window, e-mail, SMS and any program start.
- Industrial HiVision can be used as a front end for device configuration with HiVision.

There are many reasons for a system failure in industrial networks: temperature fluctuations, cable breaks or interruptions in the power supply are just a few of the possible causes. The system breakdown costs time, money and nerves – wherever the functional capability of end devices and components of the infrastructure needs to be monitored quickly and reliably during operation. But the recipe for success in the future can be so simple: Industrial HiVision. Because, thanks to the intuitive user interface, this tells users the network status at a glance.

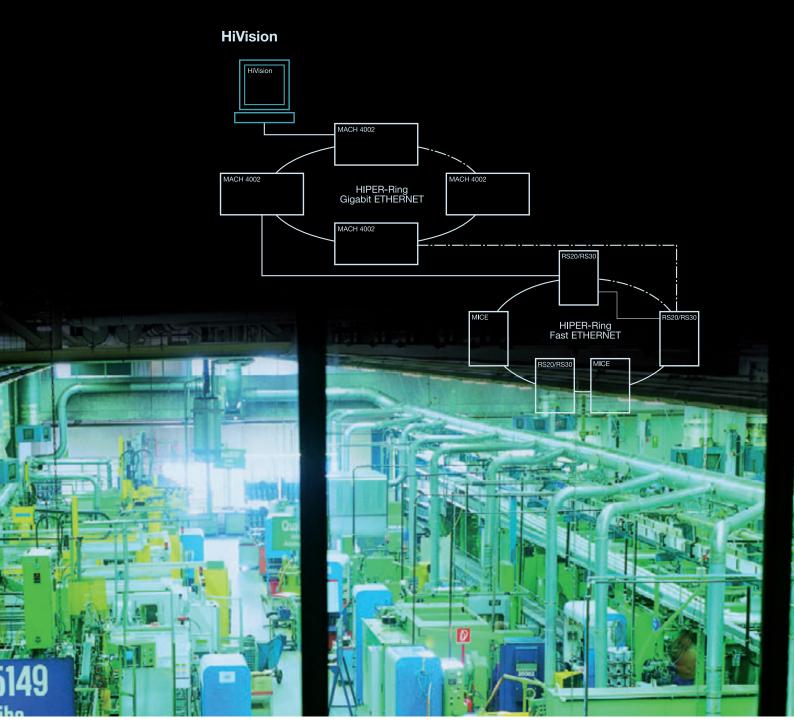
Industrial HiVision projects the network with its hierarchical structure and topology for devices of any manufacturers. This means that not only every source of error is discovered promptly – but the clever program also finds "bottlenecks", optimizes networks or applications and reduces the costs. In addition, you can also easily integrate and provide all states in your network in SCADA systems with Industrial HiVision via the OPC server and the graphic image of your network via an ActiveX component.





Industrial HiVision





#### Hirschmann™ Competence Center

In the area of Network Management the Hirschmann™ Competence Center puts real professionals at your disposal. For example with **consulting services** in the **network planning** and the **network management consulting package** or with **trainings** such as **CP2d network management** with **HiVision, CPUd Update Rail Family** or **WSNMd practical knowledge network management**. In addition, we take over certification testing and support you with the installation and configuration as well as via our service hotline.

www.hicomcenter.com

### Network Management > Industrial HiVision

Туре	Industrial HiVision - Operator Edition, 25 Nodes
Order No.	943 156-025
	. 66
	TE WITE IS
	Naturally management for manifesting of industrial naturally
	Network management for monitoring of industrial networks with up to 25 nodes (IP-addresses).
Product description	Will up to 25 house (ii addresses).
License	license provides supervision of
	up to 25 nodes (IP-addresses)
Node extension	to increase the amount of supervised nodes, licenses can be combined. Additional licenses on
	request.
Diagnostics	T
Topology recognition	Topology recognition is based on LLDP (Link Layer Discovery Protocol, IEEE802.1AB) provided by
Monitoring	the switches, WLAN and end device discovery map-representation, device state, link and connection state (cable break, utilization), powersupply
Worldoning	and fan state,, ICMP (Ping) and SNMP availability
	MAC/IP address assignment
Modules and components	MACH, MICE, RS2, Foundry Networks FastIron Serie, EAGLE, RS20/30, MICE20/30, OCTOPUS
	16/24, LION, GigaLION, BAT54 Rail,
	SNMP capable switches, any ICMP(Ping) capable device (PLC, decentral IO module, PCs,)
Event generation	polling and SNMPv1 trap support
Alarm and event actions	alarm and event logging, including alarm actions like message window, e-mail, SMS and program start
SCADA /Prozessvisualisation (from release	
3.0)	
OPC Server	Map, device and connection states as well as device properties could be used inside SCADA
	systems via the OPC Data Access 2.0/3.0 interface
ActiveX Control	Map-representations could be reused inside SCADA systems via an ActiveX control
Protocols	
Supported protocols	HiDiscovery, ICMP (Ping), SNMPv1, SNMPv2c, SNMPv3, OPC DA 2.0/3.0
Configuration	configuration of ID payameters and two towart 113/fairs provides part device and VI AN pagagor
Configuration functions	configuration of IP parameters and trap target. HiVision provides port, device and VLAN manager functionality. The prefered config tool can be configured individually for any device or device family.
Dokumentation	landiditality. The prefered coming tool can be cominguised individually for any device of device family.
Dokumentation	documentation, export od maps and lists, inventory
Language Support	
Menus und dialogs	English, French, Spanish, Chinese, Japanese, Korean, German
Manual and helptexts	English, German
Software requirements	
Operating system	Windows 2000 / XP
Browser	Linux (from kernel 2.2, glibc 2.0) Internet Explorer 4.0 or higher,
DIOMOGI	Java runtime environment 1.5.0 is also installed
Hardware requirements	odva ramamo onvironiment 1.5.0 is also installed
Processor	x86 compatible CPU, min. 1 GHz
RAM	512 MB, 1 GB (recommended)
Hard disk space	500 MB free
Network	Ethernet network with TCP/IP protocol stack
Scope of delivery and accessories	
Scope of delivery	printed manual (German and English)
	CD-ROM with multilingual product version, manual and form for licensing, additional software:
Due divet viewiente	Acrobat reader, HiVision
Product variants Version +N	full version - 25 nodes
VOI SIGHT TIN	Tuli Volsion - 20 Houes

### Industrial HiVision > Versions

Туре	Industrial HiVision - OE, 50 Nodes	Industrial HiVision - OE, 100 Nodes
Order No.	943 156-050  Network management for monitoring of industrial networks	Network management for monitoring of industrial networks
	with up to 50 nodes (IP-addresses).	with up to 100 nodes (IP-addresses).
Product description License  Node extension	license provides supervision of up to 50 nodes (IP-addresses) to increase the amount of supervised nodes, licenses can be combined.  Additional licenses on request.	license provides supervision of up to 100 nodes (IP-addresses) to increase the amount of supervised nodes, licenses can be combined. Additional licenses on request.
Diagnostics Topology recognition	Topology recognition is based on LLDP (Link Layer Discovery Protocol, IEEE802.1AB) provided by the switches, WLAN and end device discovery	Topology recognition is based on LLDP (Link Layer Discovery Protocol, IEEE802.1AB) provided by the switches, WLAN and end device discovery
Monitoring  Modules and components	map-representation, device state, link and connection state (cable break, utilization), powersupply and fan state,, ICMP (Ping) and SNMP availability MAC/IP adress assignment MACH, MICE, RS2, Foundry Networks FastIron Serie, EAGLE, RS20/30, MICE20/30, OCTOPUS 16/24, LION, GigaLION, BAT54 Rail SNMP capable switches, any ICMP(Ping) capable device (PLC, decentral IO module, PCs,)	map-representation, device state, link and connection state (cable break, utilization), powersupply and fan state,, ICMP (Ping) and SNMP availability MAC/IP adress assignment MACH, MICE, RS2, Foundry Networks FastIron Serie, EAGLE, RS20/30, MICE20/30, OCTOPUS 16/24, LION, GigaLION, BAT54 Rail, SNMP capable switches, any ICMP(Ping) capable device (PLC, decentral IO module, PCs,)
Configuration Configuration functions	configuration of IP parameters and trap target. HiVision provides port, device and VLAN manager functionality. The prefered config tool can be configured individually for any device or device family.	configuration of IP parameter and trap target. HiVision provides port, device and VLAN manager functionality. The prefered config tool can be configured individually for any device or device family.
<b>Dokumentation</b> Dokumentation	documentationn, export of maps and lists, inventory	documentation, export of maps and lists, inventory
Scope of delivery and accessories Scope of delivery	printed manual (German and English) CD-ROM with multilingual product version, manual and form for licensing, additional soft- ware: Acrobat reader, HiVision	printed manual (German and English) CD-ROM with multilingual product version, manual and form for licensing, additional soft- ware: Acrobat reader, HiVision
Product variants Version +N	full version - 50 nodes	full version - 100 nodes

### Industrial HiVision > Versions

Туре	Industrial HiVision - OE, 250 Nodes	Industrial HiVision - OE, 500 Nodes
Order No.	943 156-250  Network management for monitoring of industri-	943 156 -500  Network management for monitoring of industri-
	al networks with up to 250 nodes (IP-addresses).	al networks with up to 500 nodes (IP-addresses).
Product description	24 222 (	
License  Node extension	license provides supervision of up to 250 nodes (IP-addresses) to increase the amount of supervised nodes, licenses can be combined. Additional licenses on request.	license provides supervision of up to 500 nodes (IP-addresses) to increase the amount of supervised nodes, licenses can be combined. Additional licenses on request.
Diagnostics Topology recognition	Topology recognition is based on LLDP (Link Layer Discovery Protocol, IEEE802.1AB) provi- ded by the switches WLAN and end device discovery	Topology recognition is based on LLDP (Link Layer Discovery Protocol, IEEE802.1AB) provi- ded by the switches, WLAN and end device discovery
Monitoring  Modules and components	map-representation, device state, link and connection state (cable break, utilization), powersupply and fan state,, ICMP (Ping) and SNMP availability MAC/IP adress assignment MACH, MICE, RS2, Foundry Networks FastIron Serie, EAGLE, RS20/30, MICE20/30, OCTOPUS 16/24, LION, GigaLION, BAT54 Rail SNMP capable switches, any ICMP(Ping) capable device (PLC, decentral IO module, PCs,)	map-representation, device state, link and connection state (cable break, utilization), powersupply and fan state,, ICMP (Ping) and SNMP availability MAC/IP adress assignment MACH, MICE, RS2, Foundry Networks FastIron Serie, EAGLE, RS20/30, MICE20/30, OCTOPUS 16/24, LION, GigaLION, BAT54 Rail SNMP capable switches, any ICMP(Ping) capable device (PLC, decentral IO module, PCs,)
Configuration Configuration functions	configuration of IP parameters and trap target. HiVision provides port, device and VLAN manager functionality. The prefered config tool can be configured individually for any device or device family.	configuration of IP parameters and trap target. HiVision provides port, device and VLAN manager functionality. The prefered config tool can be configured individually for any device or device family.
<b>Dokumentation</b> Dokumentation	documentation, export of maps and lists	documentation, export of maps and lists, inventory
Scope of delivery and accessories Scope of delivery	printed manual (German and English) CD-ROM with multilingual product version, manual and form for licensing, additional soft- ware: Acrobat reader, HiVision	printed manual (German and English) CD-ROM with multilingual product version, manual and form for licensing additional software: HiOPC, Acrobat reader, HiVision
Product variants Version +N	full version - 250 nodes	full version - 500 nodes

### Network Management > Industrial HiVision

for the upgrade. to increase the amount of supervised nodes, licenses can be combined. Additional licen request.  Diagnostics Topology recognition  Monitoring  Monitoring  Modules and components  Event generation  Alarm and event actions  Bevent generation  Bevent generation  Alarm and event actions like message window, e-mail, SMS and start  Bevent generation  Bevent generation generation generation and connection states as well as device properties could be used inside SC systems via an ActiveX control  Bevent generation g	ا ا	Upgrade - Industrial HiVision - Operator Edition, 25 Nodes
with up to 25 nodes (IP-addresses).  Product description License Node extension  Icense provides supervision of up to 25 nodes (IP-addresses). A full-license for 25 node for the upgrade. to increase the amount of supervised nodes, licenses can be combined. Additional licen request.  Topology recognition Topology recognition is based on LLDP (Link Layer Discovery Protocol, IEEE802.1AB) properties witches, WLAN and end device discovery map-representation, device state, link and connection state (cable break, utilization), power and fan state,, ICMP (Inp) and SNMP availability MAC/IP adress assignment MACH, MICE, RS2, Foundry Networks Fastiron Serie, EAGLE, RS20/30, MICE20/30, Of 16/24, LION, GigaLION, BAT54 Rail, SNMP apable switches, any ICMP(Ping) and SNMP availability MAC/IP adress assignment Washington and symbory trap support alarm and event actions  Event generation Alarm and event actions  SCADA / Prozessvisualisation (from release 3.0)  OPC Server  Map, device and connection states as well as device propertiescould be used inside SC systems via the OPC Data Access 2.0/3.0 interface Map-representations could be reused inside SCADA systems via an ActiveX control  Protocols  Supported protocols  Configuration Configuration Configuration Configuration Configuration functions  Configuration Configuration Configuration Dokumentation D	No.	943 160-025
with up to 25 nodes (IP-addresses).  Product description License License provides supervision of up to 25 nodes (IP-addresses). A full-license for 25 node for the upgrade. to increase the amount of supervised nodes, licenses can be combined. Additional licen request.  Topology recognition Topology recognition is based on LLDP (Link Layer Discovery Protocol, IEEE802.1AB) properties witches, WLAN and end device discovery map-representation, device state, link and connection state (cable break, utilization), power and fan state,, ICMP (Inp) and SNMP valiability MAC/IP adress assignment MACH, MICE, RS2, Poundry Networks Fastiron Serie, EAGLE, RS20/30, MICE20/30, Of 16/24, LLON, GigaLION, BATS4 Rail, SNMP capable switches, any ICMP(Ping) and SNMP valiability MAC/IP adress assignment MACH, MICE, RS2, Poundry Networks Fastiron Serie, EAGLE, RS20/30, MICE20/30, Of 16/24, LLON, GigaLION, BATS4 Rail, SNMP capable switches, any ICMP(Ping) and SNMP valiability MAC/IP adress assignment MACH, MICE, RS2, Poundry Networks Fastiron Serie, EAGLE, RS20/30, MICE20/30, Of 16/24, LLON, GigaLION, BATS4 Rail, SNMP capable switches, any ICMP(Ping) and SNMP valiability MAC/IP adress assignment MACH, MICE, RS2, Poundry Networks Fastiron Serie, EAGLE, RS20/30, MICE20/30, Of 16/24, LLON, GigaLION, BATS4 Rail, SNMP capable switches, any ICMP(Ping) and SNMP valiability MAC/IP adress assignment MACH, MICE, RS2, Poundry Networks Fastiron Serie, EAGLE, RS20/30, MICE20/30, Of 16/24, LLON, GigaLION, BATS4 Rail, SNMP capable device (PLC, decentral IO module, PCs,) polling and SNMP valiability assignment and event logging, including alarm actions like message window, e-mail, SMS and start Map, device and connection states as well as device propertiescould be used inside SC systems via the OPC Data Access 2.0/3.0 interface Map, device and connection states as well as device propertiescould be used inside SC opstempts via the OPC Data Access 2.0/3.0 interface Map, device and connection states as well as device propertiescould be used inside S		
License   Ilicense provides supervision of up to 25 nodes (IP-addresses). A full-license for 25 node for the upgrade.		
Node extension  for the upgrade. to increase the amount of supervised nodes, licenses can be combined. Additional licen request.  Diagnostics Topology recognition  Topology recognition is based on LLDP (Link Layer Discovery Protocol, IEEE802.1AB) pr the switches, WLAN and end device discovery map-representation, device state, link and connection state (cable break, utilization), pox and fan state,, ICMP (Ping) and SNMP availability MAC/IP adress assignment  Modules and components  MACH, MICE, RS2, Foundry Networks Fastiron Serie, EAGLE, RS20/30, MICE20/30, Of 16/24, LION, GigaLLON, BATG4 Hail, SNMP capable switches, any ICMP/Ping) capable device (PLC, decentral IO module, PCs,) polling and SNMP1 trap support alarm and event actions  Alarm and event actions  Alarm and event logging, including alarm actions like message window, e-mail, SMS and start  SCADA /Prozessvisualisation (from release 3.0)  OPC Server  Map, device and connection states as well as device propertiescould be used inside SC systems via the OPC Data Access 2.0/3.0 interface  Map-representations could be reused inside SCADA systems via an ActiveX control Protocols  Supported protocols  HiDiscovery, ICMP (Ping), SNMPv1, SNMPv2c, SNMPv3, OPC DA 2.0/3.0  Configuration functions  configuration of IP parameters and trap target. HiVision provides port, device and VLAN functionality. The prefered config tool can be configured individually for any device or de Dokumentation  Dokumentation  Dokumentation  Dokumentation  Dokumentation  Protocols  Software requirements  Operating system  Windows 2000 / XP  Linux (from kernel 2.2, glibc 2.0)  Internet Explorer 4.0 or higher, Javar nutrime environment 1.5.0 is also installed  Hardware requirements  Processor  Also Compatible CPU, min. 1 GHz  S12 MB, 1 GB (recommended)  500 MB free  Ethernet network with TCP/IP protocol stack  Scope of delivery and accessories  Scope of delivery and accessories  First All All (German and English)  CC-PROM with multilitigual product version, manual and form for licensi	uct description	
Topology recognition Topology recognition is based on LLDP (Link Layer Discovery Protocol, IEEE802.1AB) protocology recognition Topology recognition is based on LLDP (Link Layer Discovery Protocol, IEEE802.1AB) protocology recognition is device state, link and connection state (cable break, utilization), powand fan state,, ICMP (Ping) and SNMP availability MAC/P adress assignment Modules and components  MACH, MICE, RS2, Foundry Networks Fastfron Serie, EAGLE, RS20/30, MICE20/30, Of 16/24, LION, Gigal, LION, BaTS4 Fail, SNMP capable switches, any ICMP(Ping) capable device (PLC, decentral IO module, PCs,) polling and SNMPv1 trap support alarm and event actions Alarm and event actions  SCADA /Prozessvisualisation (from release 3.0)  OPC Server  Map, device and connection states as well as device propertiescould be used inside SC systems via the OPC Data Access 2.0/3.0 interface Map-representations could be reused inside SCADA systems via an ActiveX control  Protocols  Supported protocols  HiDiscovery, ICMP (Ping), SNMPv1, SNMPv2c, SNMPv3, OPC DA 2.0/3.0  Configuration  configuration functions  configuration of IP parameters and trap target. HiVision provides port, device and VLAN functionality. The prefered config tool can be configured individually for any device or de documentation  Dokumentation  Dokumentation  Dokumentation  Dokumentation  Configuration of IP parameters and trap target. HiVision provides port, device and VLAN functionality. The prefered config tool can be configured individually for any device or de documentation, export of maps and lists, inventory  English, French, Spanish, Chinese, Japanese, Korean, German English, German  Software requirements  Processor  ABA (S12 MB, 1GB (recommended)  500 MB free  Linux (from kernel 2.2, glibc 2.0)  Internet Explorer 4.0 or higher,  Java runtime environment 1.5.0 is also installed  Hardware requirements  Figure 4. Processor  500 MB free  Ethernet network with TCP/IP protocol stack  Scope of delivery and accessories  Scope of delivery	f	
Topology recognition  Topology recognition is based on LLDP (Link Layer Discovery Protocol, IEEE802.1AB) price withches, WLAN and end device discovery map-representation, device state, link and connection state (cable break, utilization), powand fan state,, ICMP (Ping) and SNMP availability MACPI acrises assignment MACH, MICE, RS2, Foundry Networks Fastiron Serie, EAGLE, RS20/30, MICE20/30, Otto 16/24, LION, GigalLON, BATS4 Rail, SNMP capable switches, any ICMP(Ping) capable device (PLC, decentral IO module, PCs,) polling and SNMPv1 trap support alarm and event actions  SCADA /Prozessvisualisation (from release 3.0)  OPC Server  SCADA /Prozessvisualisation (from release 3.0)  OPC Server  Map, device and connection states as well as device propertiescould be used inside SC systems via the OPC Data Access 2.0/3.0 interface  Map-representations could be reused inside SCADA systems via an ActiveX control Protocols  Supported protocols  HiDiscovery, ICMP (Ping), SNMPv1, SNMPv2c, SNMPv3, OPC DA 2.0/3.0  Configuration  Configuration functions  configuration of IP parameters and trap target. HiVision provides port, device and VLAN functionality. The prefered config tool can be configured individually for any device or de Dokumentation  Dokumentation  Dokumentation  Dokumentation  Dokumentation  Dokumentation  Dokumentation  Polymore  English, French, Spanish, Chinese, Japanese, Korean, German English, German  English, German  Software requirements  Processor  Map, device and VLAN  11		· · · · · · · · · · · · · · · · · · ·
the switches, WLAN and end device discovery map-representation, device state, link and connection state (cable break, utilization), por and fan state,, ICMP (Ping) and SNMP availability MAC/IP adress assignment MACH, MICE, RS2. Foundry Networks Fastiron Serie, EAGLE, RS20/30, MICE20/30, Of 16/24, LION, GigaLION, BAT54 Rail, SNMP capable switches, any ICMP(Ping) capable device (PLC, decentral IO module, PCs,) polling and SNMPAVI trap support alarm and event actions  SCADA /Prozessvisualisation (from release 3.0)  OPC Server Map, device and connection states as well as device propertiescould be used inside SC systems via the OPC Data Access 2.0/3.0 interface Map-representations could be reused inside SCADA systems via an ActiveX control  Protocols  Supported protocols HiDiscovery, ICMP (Ping), SNMPv1, SNMPv2c, SNMPv3, OPC DA 2.0/3.0  Configuration functions  configuration of IP parameters and trap target. HiVision provides port, device and VLAN functionality. The prefered conflig tool can be configured individually for any device or de  Dokumentation Dokumen		Tanalagy recognition is based on LLDD // in/c Layer Discovery Protectal IEEE 200 (AD)
Monitoring and fan state,, ICMP (Ping) and SNMP availability MAC/IP adress assignment MAC/IP adress assignment MAC/IP MICE, RS2, Foundry Networks Fastiron Serie, EAGLE, RS20/30, MICE20/30, Ot 16/24, LION, Gigal LION, BATS4 Rail, SNMP capable switches, any ICMP(Ping) capable device (PLC, decentral IO module, PCs,) polling and SNMPv1 trap support alarm and event actions (Irom release 3.0) and a control of machine state of the systems via the OPC Data Access 2.0/3.0 interface ActiveX Control Map-representations could be reused inside SCADA systems via an ActiveX control Map-representations could be reused inside SCADA systems via an ActiveX control Protocols Supported protocols HiDiscovery, ICMP (Ping), SNMPv1, SNMPv2c, SNMPv3, OPC DA 2.0/3.0  Configuration functions configuration of IP parameters and trap target. HiVision provides port, device and VLAN functionality. The prefered config tool can be configured individually for any device or de Dokumentation Dokumentation documentation, export of maps and lists, inventory  Menus und dialogs English, French, Spanish, Chinese, Japanese, Korean, German English, German  Software requirements Operating system Windows 2000 / XP Linux (from kernel 2.2, glibc 2.0) Internet Explorer 4.0 or higher, Java runtime environment 1.5.0 is also installed  Hardware requirements Processor Active RAM S12 MB, 1 GB (recommended) 500 MB free Ethernet network with TCP/IP protocol stack  Scope of delivery and accessories Scope of delivery pand accessories Scope of delivery product version, manual and form for licensing		
MACH, MICE, RS2, Foundry Networks Fastlron Serie, EAGLE, RS20/30, MICE20/30, Of 16/24, LION, GigaLION, BAT54 Rail, SNMP capable switches, any ICMP(Ping) capable device (PLC, decentral IO module, PCs,) poling and SNMPV1 trap support alarm and event actions alarm and event logging, including alarm actions like message window, e-mail, SMS and start  SCADA /Prozessvisualisation (from release 3.0)  OPC Server Map, device and connection states as well as device propertiescould be used inside SC systems via the OPC Data Access 2.0/3.0 interface Map-representations could be reused inside SCADA systems via an ActiveX control Protocols  Supported protocols HiDiscovery, ICMP (Ping), SNMPv1, SNMPv2c, SNMPv3, OPC DA 2.0/3.0  Configuration configuration of IP parameters and trap target. HiVision provides port, device and VLAN functionality. The prefered config tool can be configured individually for any device or de Dokumentation documentation english, German  Dokumentation documentation english, German  Software requirements  Operating system Windows 2000 / XP Linux (from kernel 2.2, glibc 2.0) Internet Explorer 4.0 or higher, Javar runtime environment 1.5.0 is also installed  Hardware requirements  Processor As6 compatible CPU, min. 1 GHz  S12 MB, 1 GB (recommended)  500 MB free Ethernet network with TCP/IP protocol stack  Scope of delivery and accessories  Scope of delivery and accessories  Scope of delivery and accessories  Figure 1 or 10 module, PCs,)  ANACH CPL (Ping), SNMPv1, Cloeding alarm actions like message window, e-mail, SMS and start look on the support of the support start look of the section of the secti	roring r	map-representation, device state, link and connection state (cable break, utilization), powersupply and fan state,, ICMP (Ping) and SNMP availability
Event generation Alarm and event actions  polling and SNMPv1 trap support alarm and event logging, including alarm actions like message window, e-mail, SMS and start  SCADA /Prozessvisualisation (from release 3.0)  Map, device and connection states as well as device propertiescould be used inside SC systems via the OPC Data Access 2.0/3.0 interface Map-representations could be reused inside SCADA systems via an ActiveX control  Protocols Supported protocols HiDiscovery, ICMP (Ping), SNMPv1, SNMPv2c, SNMPv3, OPC DA 2.0/3.0  Configuration Configuration Configuration of IP parameters and trap target. HiVision provides port, device and VLAN functionality. The prefered config tool can be configured individually for any device or de  Dokumentation Dokumentation Dokumentation  Language Support Menus und dialogs Manual and helptexts English, French, Spanish, Chinese, Japanese, Korean, German English, German  Software requirements Operating system  Windows 2000 / XP Linux (from kernel 2.2, glibc 2.0) Internet Explorer 4.0 or higher, Java runtime environment 1.5.0 is also installed  Hardware requirements Processor  x86 compatible CPU, min. 1 GHz Sham Sham Sham Sham Sham Sham Sham Sham	lles and components	MACH, MICE, RS2, Foundry Networks Fastlron Serie, EAGLE, RS20/30, MICE20/30, OCTOPUS 16/24, LION, GigaLION, BAT54 Rail,
Alarm and event actions  alarm and event logging, including alarm actions like message window, e-mail, SMS and start  SCADA /Prozessvisualisation (from release 3.0)  OPC Server  Map, device and connection states as well as device propertiescould be used inside SC systems via the OPC Data Access 2.0/3.0 interface  ActiveX Control  Protocols  Supported protocols  HiDiscovery, ICMP (Ping), SNMPv1, SNMPv2c, SNMPv3, OPC DA 2.0/3.0  Configuration  Configuration functions  configuration of IP parameters and trap target. HiVision provides port, device and VLAN functionality. The prefered config tool can be configured individually for any device or de documentation  Dokumentation		
3.0) OPC Server  Map, device and connection states as well as device propertiescould be used inside SC systems via the OPC Data Access 2.0/3.0 interface  ActiveX Control Map-representations could be reused inside SCADA systems via an ActiveX control  Protocols Supported protocols HiDiscovery, ICMP (Ping), SNMPv1, SNMPv2c, SNMPv3, OPC DA 2.0/3.0  Configuration Configuration functions  configuration of IP parameters and trap target. HiVision provides port, device and VLAN functionality. The prefered config tool can be configured individually for any device or device and VLAN functionality. The prefered config tool can be configured individually for any device or device and VLAN functionality. The prefered config tool can be configured individually for any device or device and VLAN functionality. The prefered config tool can be configured individually for any device or device and VLAN functionality. The prefered config tool can be configured individually for any device or device and VLAN functionality. The prefered config tool can be configured individually for any device or device and VLAN functionality. The prefered config tool can be configured individually for any device or device and VLAN functionality. The prefered config tool can be configured individually for any device or device and VLAN functionality. The prefered config tool can be configured individually for any device or device and VLAN functionality. The prefered config tool can be configured individually for any device or device and VLAN functionality. The prefered config tool can be configured individually for any device or device and VLAN functionality. The prefered config tool can be configured individually for any device or device and VLAN functional fun	and event actions	alarm and event logging, including alarm actions like message window, e-mail, SMS and program
ActiveX Control  Protocols  Supported protocols  Configuration  Configuration  Configuration  Configuration  Configuration  Configuration  Configuration  Configuration  Dokumentation  Do	Server	Map, device and connection states as well as device propertiescould be used inside SCADA
Supported protocols  HiDiscovery, ICMP (Ping), SNMPv1, SNMPv2c, SNMPv3, OPC DA 2.0/3.0  Configuration Configuration functions  configuration of IP parameters and trap target. HiVision provides port, device and VLAN functionality. The prefered config tool can be configured individually for any device or de Dokumentation		
Configuration Configuration functions  configuration of IP parameters and trap target. HiVision provides port, device and VLAN functionality. The prefered config tool can be configured individually for any device or de Dokumentation Dokumentation Dokumentation  documentation, export of maps and lists, inventory  Language Support Menus und dialogs English, French, Spanish, Chinese, Japanese, Korean, German English, German  Software requirements Operating system Windows 2000 / XP Linux (from kernel 2.2, glibc 2.0) Internet Explorer 4.0 or higher, Java runtime environment 1.5.0 is also installed  Hardware requirements Processor RAM S12 MB, 1 GB (recommended) Hard disk space Network Ethernet network with TCP/IP protocol stack  Scope of delivery and accessories Scope of delivery Printed manual (German and English) CD-ROM with multilingual product version, manual and form for licensing		
Configuration functions  configuration of IP parameters and trap target. HiVision provides port, device and VLAN functionality. The prefered config tool can be configured individually for any device or devi		diDiscovery, ICMP (Ping), SNMPv1, SNMPv2c, SNMPv3, OPC DA 2.0/3.0
Dokumentation documentation, export of maps and lists, inventory  Language Support  Menus und dialogs English, French, Spanish, Chinese, Japanese, Korean, German  English, German  Software requirements  Operating system Windows 2000 / XP  Linux (from kernel 2.2, glibc 2.0)  Internet Explorer 4.0 or higher,  Java runtime environment 1.5.0 is also installed  Hardware requirements  Processor x86 compatible CPU, min. 1 GHz  RAM 512 MB, 1 GB (recommended)  Hard disk space Network Ethernet network with TCP/IP protocol stack  Scope of delivery and accessories  Scope of delivery  Printed manual (German and English)  CD-ROM with multilingual product version, manual and form for licensing	guration functions	configuration of IP parameters and trap target. HiVision provides port, device and VLAN manager functionality. The prefered config tool can be configured individually for any device or device family.
Menus und dialogs Manual and helptexts  Software requirements Operating system  Windows 2000 / XP Linux (from kernel 2.2, glibc 2.0) Internet Explorer 4.0 or higher, Java runtime environment 1.5.0 is also installed  Hardware requirements Processor RAM French, Spanish, Chinese, Japanese, Korean, German English, German  Windows 2000 / XP Linux (from kernel 2.2, glibc 2.0) Internet Explorer 4.0 or higher, Java runtime environment 1.5.0 is also installed  Hardware requirements Processor X86 compatible CPU, min. 1 GHz S12 MB, 1 GB (recommended) 510 MB free Ethernet network with TCP/IP protocol stack  Scope of delivery and accessories Scope of delivery  Printed manual (German and English) CD-ROM with multilingual product version, manual and form for licensing		documentation, export of maps and lists, inventory
Operating system  Windows 2000 / XP Linux (from kernel 2.2, glibc 2.0)  Browser  Internet Explorer 4.0 or higher, Java runtime environment 1.5.0 is also installed  Hardware requirements  Processor  x86 compatible CPU, min. 1 GHz  RAM 512 MB, 1 GB (recommended) Hard disk space Network  Scope of delivery and accessories  Scope of delivery  printed manual (German and English) CD-ROM with multilingual product version, manual and form for licensing	s und dialogs	
Java runtime environment 1.5.0 is also installed  Hardware requirements  Processor x86 compatible CPU, min. 1 GHz  RAM 512 MB, 1 GB (recommended)  Hard disk space 500 MB free  Network Ethernet network with TCP/IP protocol stack  Scope of delivery and accessories  Scope of delivery printed manual (German and English)  CD-ROM with multilingual product version, manual and form for licensing	ating system V	Linux (from kernel 2.2, glibc 2.0)
Hardware requirements Processor RAM S12 MB, 1 GB (recommended) Hard disk space Network Scope of delivery and accessories Scope of delivery Scope of delivery CD-ROM with multilingual product version, manual and form for licensing		
Processor RAM 512 MB, 1 GB (recommended) Hard disk space Network Scope of delivery and accessories Scope of delivery CD-ROM with multilingual product version, manual and form for licensing		
Hard disk space Network  Scope of delivery and accessories Scope of delivery  Printed manual (German and English) CD-ROM with multilingual product version, manual and form for licensing	essor	·
Network Ethernet network with TCP/IP protocol stack  Scope of delivery and accessories Scope of delivery printed manual (German and English) CD-ROM with multilingual product version, manual and form for licensing		
Scope of delivery printed manual (German and English) CD-ROM with multilingual product version, manual and form for licensing		
	e of delivery and accessories e of delivery	orinted manual (German and English) CD-ROM with multilingual product version, manual and form for licensing
Product variants Version +N upgrade version - 25 nodes		ungrade version OF nodes

### Industrial HiVision > Versions

Туре	Upgrade - Operator Edition, 50 Nodes	Upgrade - Operator Edition, 100 Nodes
Order No.	943 160-050	943 160-100
	Network management for monitoring of industrial networks with up to 50 nodes (IP-addresses).	Network management for monitoring of industrial networks with up to 100 nodes (IP-addresses).
Product description		
License	license provides supervision of up to 50 nodes (IP-addresses). A full-license for 50 nodes is required for the upgrade.	license provides supervision of up to 100 nodes (IP-addresses). A full-license for 100 nodes is required for the upgrade.
Node extension	to increase the amount of supervised nodes, licenses can be combined.  Additional licenses on request.	to increase the amount of supervised nodes, licenses can be combined. Additional licenses on request.
<b>Diagnostics</b> Monitoring	map-representation, device state, link and connection state (cable break, utilization), powersupply and fan state,, ICMP (Ping) and SNMP availability MAC/IP adress assignment	map-representation, device state, link and con- nection state (cable break, utilization), power- supply and fan state,, ICMP (Ping) and SNMP availability MAC/IP adress assignment
Configuration Configuration functions	configuration of IP parameters and trap target. HiVision provides port, device and VLAN manager functionality. The prefered config tool can be configured individually for any device or device family.	configuration of IP parameter and trap target. HiVision provides port, device and VLAN manager functionality. The prefered config tool can be configured individually for any device or device family.
<b>Dokumentation</b> Dokumentation	documentation, export of maps and lists, inventory	dokumentation, export of maps and lists, inventory
Product variants Version +N	upgrade version - 50 nodes	upgrade version - 100 nodes

Туре	Upgrade - Operator Edition, 250 Nodes	Upgrade - Operator Edition, 500 Nodes
Order No.	943 160-250	943 160-500
	Network management for monitoring of industri-	Network management for monitoring of industri-
	al networks with up to 250 nodes (IP-addresses).	al networks with up to 500 nodes (IP-addresses).
Product description	, ,	, ,
License	license provides supervision of up to 250 nodes (IP-addresses). A full-license for 250 nodes is required for the upgrade.	license provides supervision of up to 500 nodes (IP-addresses). A full-license for 500 nodes is required for the upgrade.
Node extension	to increase the amount of supervised nodes, licenses can be combined. Additional licenses on request.	to increase the amount of supervised nodes, licenses can be combined. Additional licenses on request.
Diagnostics Monitoring	map-representation, device state, link and con- nection state (cable break, utilization), power- supply and fan state,, ICMP (Ping) and SNMP availability	map-representation, device state, link and con- nection state (cable break, utilization), power- supply and fan state,, ICMP (Ping) and SNMP availability MAC/IP adress assignment
Configuration Configuration functions	configuration of IP parameters and trap target. HiVision provides port, device and VLAN manager functionality. The prefered config tool can be configured individually for any device or device family.	configuration of IP parameters and trap target. HiVision provides port, device and VLAN manager functionality. The prefered config tool can be configured individually for any device or device family.
<b>Dokumentation</b> Dokumentation	documentation, export of maps and lists, inventory	documentation, export of maps and lists, inventory
Product variants Version +N	upgrade version - 250 nodes	upgrade version - 500 nodes

Туре	HiVision PC Based Industrial Line
Order No.	943 471-350
	Network management software license
Configuration Configuration functions	<ul> <li>autodiscovery of all ICMP and SNMP devices.</li> <li>save devices in a devicelist</li> <li>export of all tables to ASCII files</li> <li>import of product-specific modules. Users can build their own modules for unknown devices.</li> <li>additional support: Competence Center value added products</li> <li>multi-device-configuration: multiple configuration of devices, e.g. software update</li> <li>multi-port-manager: multiple configuration of ports from different devices.</li> </ul>
	<ul> <li>configuration of all Hirschmann components including network wide VLANs and user groups.</li> <li>trap history for whole network and single devices.</li> <li>satus propagation seperately configurable for device, card, port, power supplies, fans &amp; chassis.</li> <li>configuration of RMON alarms and events</li> <li>integrated SNMP MIB browser</li> <li>easy configuration of MACH 3000 router redundancy</li> </ul>
Diagnostics Diagnostic functions	- monitoring of ICMP- and SNMP devices - detailled view of devices health - alarm and event protocol including definition of event-actions like messagebox, eMail, SMS or start of any program - configurable status configuration - multi-port-analyzer for network wide port diagnostic and utilization control - assignment of MAC-Address to IP-Address, to seek MAC - integrated OPC Server HiControl in Windows Version, thereby easy integration in SCADA applications of device status and the reason for status change - long-run monitoring with SNMP monitor include log function
Modules and supported components  Modules and components	PowerMICE, MICE 20/30, RS 20/30/40, MICE, RS2, OCTOPUS M, EAGLE, BAT
Software requirements	Windows 2000 / 2003 Server / XP / Vista,
Operating system	Linux (with kernel 2.2 or higher, libc6.1) Stand-alone Windows and Linux
Stand-alone / integrated HP OpenView - version  Minimum requirement for Hirschmann agents	Windows - HP OpenView 7.5 RS20/30 release 1.1.1, MICE20/30 release 1.1.1, PowerMICE release. 1.0, Rail Switch RS2/ release 5.1, MICE release 2.0
Browser	MICE release 2.0, Rail Gateway RG2-1TX release 3.6.5 Internet Explorer 4.0 or higher,
Supported SCADA systems	Java runtime environment is also installed all OPC AE 1.0 clients (Alarm and Event) and OPC DA 2.0 clients (Data Access), e.g. OperatelT (ABB), PVSSII (ETM), iFix (Intellution), RS View (Rockwell), WinCC (Siemens), InTouch (Wonderware)
Hardware requirements Processor RAM	x86 compatible CPU, recommended > 500 MHZ Linux and Windows stand-alone: at least 64 MB, 128 MB (recommended) Windows - HP OpenView: at least 28 MB, 256 MB (recommended) HiVision requires approximately 50 MB free RAM. A further 200 kB of RAM are required for each detected agent. The network management unit also requires RAM for the operating system and ar additional applications such as OpenView.
Hard disk space Recommended resolution Network	80 MB free 1024 x 768 Ethernet network with TCP/IP protocol stack
Scope of delivery and accessories Scope of delivery	printed manual (German and English) printed registration code for online licensing CD-ROM with multilingual product version online documentation, testversion industrial HiVision, java runtime environment
Product variants	

Туре	HiVision PC Based Industrial Line-Update
Order No.	943 471-355
	Network management software license
Configuration Configuration functions	<ul> <li>autodiscovery of all ICMP and SNMP devices.</li> <li>save devices in a devicelist</li> <li>export of all tables to ASCII files</li> <li>import of product-specific modules. Users can build their own modules for unknown devices.</li> <li>additional support: Competence Center value added products</li> <li>multi-device-configuration: multiple configuration of devices, e.g. software update</li> <li>multi-port-manager: multiple configuration of ports from different devices.</li> <li>configuration of all Hirschmann components including network wide VLANs and user groups.</li> <li>trap history for whole network and single devices.</li> <li>satus propagation seperately configurable for device, card, port, power supplies, fans &amp; chassis.</li> <li>configuration of RMON alarms and events</li> <li>integrated SNMP MIB browser</li> <li>easy configuration of MACH 3000 router redundancy</li> </ul>
Diagnostics	- easy configuration of MACH 3000 router redundancy
Diagnostic functions	<ul> <li>monitoring of ICMP- and SNMP devices</li> <li>detailled view of devices health</li> <li>alarm and event protocol including definition of event-actions like messagebox, eMail, SMS or start of any program</li> <li>configurable status configuration</li> <li>multi-port-analyzer for network wide port diagnostic and utilization control</li> <li>assignment of MAC-Address to IP-Address, to seek MAC</li> <li>integrated OPC Server HiControl in Windows Version, thereby easy integration in SCADA applicat ons of device status and the reason for status change</li> <li>long-run monitoring with SNMP monitor include log function</li> </ul>
Modules and supported components  Modules and components	DOWNSMICE MICE 20/20 DC 20/20/40 MICE DC2 OCTODIS M EACLE DAT
Software requirements	PowerMICE, MICE 20/30, RS 20/30/40, MICE, RS2, OCTOPUS M, EAGLE, BAT
Operating system	Windows 2000 / 2003 Server / XP / Vista, Linux (with kernel 2.2 or higher, libc6.1)
Stand-alone / integrated HP OpenView - version	Stand-alone Windows and Linux Windows - HP OpenView 7.5
Ainimum requirement for Hirschmann agents	RS20/30 release 1.1.1, MICE20/30 release 1.1.1, PowerMICE release. 1.0, Rail Switch RS2/ release 5.1, MICE release 2.0 MICE release 2.0, Rail Gateway RG2-1TX release 3.6.5
Browser	Internet Explorer 4.0 or higher, Java runtime environment is also installed
Supported SCADA systems	all OPC AE 1.0 clients (Alarm and Event) and OPC DA 2.0 clients (Data Access), e.g. OperateIT (ABB), PVSSII (ETM), iFix (Intellution), RS View (Rockwell), WinCC (Siemens), InTouch (Wonderware)
Hardware requirements	voc compatible CDLL recommended . 500 MLI7
Processor RAM Hard disk space	x86 compatible CPU, recommended > 500 MHZ Linux and Windows stand-alone: at least 64 MB, 128 MB (recommended) Windows - HP OpenView: at least 28 MB, 256 MB (recommended) HiVision requires approximately 50 MB free RAM. A further 200 kB of RAM are required for each detected agent. The network management unit also requires RAM for the operating system and an additional applications such as OpenView. 80 MB free
Recommended resolution Network	1024 x 768 Ethernet network with TCP/IP protocol stack
Scope of delivery and accessories Scope of delivery	printed manual (German and English) printed registration code for online licensing CD-ROM with multilingual product version online documentation, testversion industrial HiVision, java runtime environment
Product variants	

Туре	HiVision PC Based Enterprise
Order No.	network management software license
Configuration Configuration functions	- autodiscovery of all ICMP and SNMP devices save devices in a devicelist - export of all tables to ASCII files - import of product-specific modules. Users can build their own modules for unknown devices. additional support: Competence Center value added products - multi-device-configuration: multiple configuration of devices, e.g. software update - multi-port-manager: multiple configuration of ports from different devices configuration of all Hirschmann components including network wide VLANs and user groups trap history for whole network and single devices satus propagation seperately configurable for device, card, port, power supplies, fans & chassis configuration of RMON alarms and events - integrated SNMP MIB browser - easy configuration of MACH 3000 router redundancy
<b>Diagnostics</b> Diagnostic functions	<ul> <li>monitoring of ICMP- and SNMP devices</li> <li>detailled view of devices health</li> <li>alarm and event protocol including definition of event-actions like messagebox, eMail, SMS or start of any program</li> <li>configurable status configuration</li> <li>multi-port-analyzer for network wide port diagnostic and utilization control</li> <li>assignment of MAC-Address to IP-Address, to seek MAC</li> <li>integrated OPC Server HiControl in Windows Version, thereby easy integration in SCADA applications of device status and the reason for status change</li> <li>long-run monitoring with SNMP monitor include log function</li> </ul>
Modules and supported components  Modules and components	MACH 4000, MACH 3000, MACH 1000, LION, PowerLION, GigaLION, SmartLION, Foundry Networks FastIron series
Software requirements Operating system Stand-alone / integrated HP OpenView - version Minimum requirement for Hirschmann agents Browser Supported SCADA systems	Windows 2000 / 2003 Server / XP / Vista, Linux (with kernel 2.2 or higher, libc6.1) Stand-alone Windows and Linux Windows - HP OpenView 7.5 MACH 4000 release 1.1.1, MACH 3000 release 3.02 Internet Explorer 4.0 or higher, Java runtime environment is also installed all OPC AE 1.0 clients (Alarm and Event) and OPC DA 2.0 clients (Data Access), e.g. OperateIT (ABB), PVSSII (ETM), iFix (Intellution), RS View (Rockwell), WinCC (Siemens), InTouch (Wonderware)
Hardware requirements Processor RAM  Hard disk space Recommended resolution Network	x86 compatible CPU, recommended > 500 MHZ Linux and Windows stand-alone: at least 64 MB, 128 MB (recommended) Windows - HP OpenView: at least 128 MB, 256 MB (recommended) HiVision requires approximately 50 MB free RAM. A further 200 kB of RAM are required for each detected agent. The network management unit also requires RAM for the operating system and any additional applications such as OpenView.  80 MB free 1024 x 768 Ethernet network with TCP/IP protocol stack
Scope of delivery and accessories Scope of delivery	printed manual (German and English) printed registration code for online licensing CD-ROM with multilingual product version
	online documentation, testversion industrial HiVision, java runtime environment

Туре	HiVision PC Based Enterprise-Update
Order No.	943 471-305
	Network management software license
Configuration Configuration functions	<ul> <li>autodiscovery of all ICMP and SNMP devices.</li> <li>save devices in a devicelist</li> <li>export of all tables to ASCII files</li> <li>import of product-specific modules. Users can build their own modules for unknown devices.</li> <li>additional support: Competence Center value added products</li> <li>multi-device-configuration: multiple configuration of devices, e.g. software update</li> <li>multi-peri-manager: multiple configuration of ports from different devices.</li> <li>configuration of all Hirschmann components including network wide VLANs and user groups.</li> <li>trap history for whole network and single devices.</li> <li>satus propagation seperately configurable for device, card, port, power supplies, fans &amp; chassis.</li> <li>configuration of RMON alarms and events</li> <li>integrated SNMP MIB browser</li> <li>easy configuration of MACH 3000 router redundancy</li> </ul>
Diagnostics Diagnostic functions	- monitoring of ICMP- and SNMP devices - detailled view of devices health - alarm and event protocol including definition of event-actions like messagebox, eMail, SMS or start of any program - configurable status configuration - multi-port-analyzer for network wide port diagnostic and utilization control - assignment of MAC-Address to IP-Address, to seek MAC - integrated OPC Server HiControl in Windows Version, thereby easy integration in SCADA applications of device status and the reason for status change - long-run monitoring with SNMP monitor include log function
Modules and supported components  Modules and components	MACH 4000, MACH 3000, MACH 1000, LION, PowerLION, GigaLION, SmartLION, Foundry Networks Fastiron series
Software requirements	Touristy Notworks Facility Solids
Operating system  Stand-alone / integrated HP OpenView - version	Windows 2000 / 2003 Server / XP / Vista, Linux (with kernel 2.2 or higher, libc6.1) Stand-alone Windows and Linux
Minimum requirement for Hirschmann agents Browser	Windows - HP OpenView 7.5 MACH 4000 release 1.1.1, MACH 3000 release 3.02 Internet Explorer 4.0 or higher,
Supported SCADA systems	Java runtime environment is also installed all OPC AE 1.0 clients (Alarm and Event) and OPC DA 2.0 clients (Data Access), e.g. OperateIT (ABB), PVSSII (ETM), iFix (Intellution), RS View (Rockwell), WinCC (Siemens), InTouch (Wonderware)
Hardware requirements Processor RAM  Hard disk space	x86 compatible CPU, recommended > 500 MHZ Linux and Windows stand-alone: at least 64 MB, 128 MB (recommended) Windows - HP OpenView: at least 28 MB, 256 MB (recommended) HiVision requires approximately 50 MB free RAM. A further 200 kB of RAM are required for each detected agent. The network management unit also requires RAM for the operating system and any additional applications such as OpenView. 80 MB free
Recommended resolution	1024 x 768 Ethernet network with TCP/IP protocol stack
Network  Scope of delivery and accessories  Scope of delivery	Ethernet network with TCP/IP protocol stack  printed manual (German and English) printed registration code for online licensing CD-ROM with multilingual product version online documentation, testversion industrial HiVision, java runtime environment
Product variants	
	update

Order No.	943 471-450
	naturally management and transport
Configuration	network management software license
Configuration functions	<ul> <li>autodiscovery of all ICMP and SNMP devices.</li> <li>save devices in a devicelist</li> <li>export of all tables to ASCII files</li> <li>import of product-specific modules. Users can build their own modules for unknown devices.</li> <li>additional support: Competence Center value added products</li> <li>multi-device-configuration: multiple configuration of devices, e.g. software update</li> <li>multi-port-manager: multiple configuration of ports from different devices.</li> <li>configuration of all Hirschmann components including network wide VLANs and user groups.</li> <li>trap history for whole network and single devices.</li> <li>satus propagation seperately configurable for device, card, port, power supplies, fans &amp; chassis.</li> <li>configuration of RMON alarms and events</li> <li>integrated SNMP MIB browser</li> <li>easy configuration of MACH 3000 router redundancy</li> </ul>
Diagnostics Diagnostic functions	- monitoring of ICMP- and SNMP devices - detailled view of devices health - alarm and event protocol including definition of event-actions like messagebox, eMail, SMS or start of any program - configurable status configuration - multi-port-analyzer for network wide port diagnostic and utilization control - assignment of MAC-Address to IP-Address, to seek MAC - integrated OPC Server HiControl in Windows Version, thereby easy integration in SCADA applications of device status and the reason for status change - long-run monitoring with SNMP monitor include log function
Modules and supported components  Modules and components	PowerMICE, MICE 20/30, RS 20/30/40, MICE, RS2, OCTOPUS M, EAGLE, BAT
Software requirements Operating system Stand-alone / integrated HP OpenView - version Minimum requirement for Hirschmann agents Browser Supported SCADA systems	HPUX 11.11 only integrated in HPUX 11.11 - HP OpenView 7.5 RS20/30 release 1.1.1, MICE20/30 release 1.1.1, PowerMICE release. 1.0, Rail Switch RS2/ release 5.1, MICE release 2.0 e.g. Netscape 4.7 or higher java runtime environment on CD OPC is not supported by HPUX
Hardware requirements Processor RAM  Hard disk space	HP UX workstation at least 128MB, 256 MB (recommended) HiVision requires approximately 50 MB free RAM. A further 200 kB of RAM are required for each detected agent. The network management unit also requires RAM for the operating system and any additional applications such as OpenView.  80 MB free
Recommended resolution Network	1024 x 768 Ethernet network with TCP/IP protocol stack
Scope of delivery and accessories Scope of delivery	printed manual (German and English) printed registration code for online licensing CD-ROM with multilingual product version online documentation, testversion industrial HiVision, java runtime environment
Product variants	

Туре	HiVision HPUX Industrial Line-Update
Order No.	943 471-455  network management software license
Configuration Configuration functions	- autodiscovery of all ICMP and SNMP devices save devices in a devicelist - export of all tables to ASCII files - import of product-specific modules. Users can build their own modules for unknown devices. additional support: Competence Center value added products - multi-device-configuration: multiple configuration of devices, e.g. software update - multi-port-manager: multiple configuration of ports from different devices configuration of all Hirschmann components including network wide VLANs and user groups trap history for whole network and single devices satus propagation seperately configurable for device, card, port, power supplies, fans & chassis configuration of RMON alarms and events - integrated SNMP MIB browser - easy configuration of MACH 3000 router redundancy
Diagnostics Diagnostic functions	- monitoring of ICMP- and SNMP devices  - detailled view of devices health  - alarm and event protocol including definition of event-actions like messagebox, eMail, SMS or start of any program  - configurable status configuration  - multi-port-analyzer for network wide port diagnostic and utilization control  - assignment of MAC-Address to IP-Address, to seek MAC  - integrated OPC Server HiControl in Windows Version:  easy integration in SCADA applications of device status and the reason for status change  - long-run monitoring with SNMP monitor include log function
Modules and supported components Modules and components	PowerMICE, MICE 20/30, RS 20/30/40, MICE, RS2, OCTOPUS M, EAGLE, BAT
Software requirements Operating system Stand-alone / integrated HP OpenView - version Minimum requirement for Hirschmann agents Browser Supported SCADA systems	HPUX 11.11 only integrated in HPUX 11.11 - HP OpenView 7.5 RS20/30 release 1.1.1, MICE20/30 release 1.1.1, PowerMICE Rel. 1.0, Rail Switch RS2/ release 5.1, MICE release 2.0 e.g. Netscape 4.7 or higher java runtime environment on CD OPC is not supported by HPUX
Hardware requirements Processor RAM Hard disk space	HP UX workstation at least 128MB, 256 MB (recommended) HiVision requires approximately 50 MB free RAM. A further 200 kB of RAM are required for each detected agent. The network management unit also requires RAM for the operating system and any additional applications such as OpenView.  80 MB free
Recommended resolution Network	1024 x 768 Ethernet network with TCP/IP protocol stack
Scope of delivery and accessories Scope of delivery	printed manual (German and English) printed registration code for online licensing CD-ROM with multilingual product version online documentation, testversion industrial HiVision, HiOPC java runtime environment
Product variants Version +N	update



Туре	HiVision HPUX Enterprise
Order No.	943 471-400
	Network management software license
Configuration Configuration functions	- autodiscovery of all ICMP and SNMP devices save devices in a devicelist - export of all tables to ASCII files - import of product-specific modules. Users can build their own modules for unknown devices. additional support: ANS Competence Center value added products - multi-device-configuration: multiple configuration of devices, e.g. software update - multi-port-manager: multiple configuration of ports from different devices configuration of all Hirschmann components including network wide VLANs and user groups trap history for whole network and single devices satus propagation seperately configurable for device, card, port, power supplies, fans & chassis configuration of RMON alarms and events - integrated SNMP MIB browser - easy configuration of MACH 3000 router redundancy
Diagnostics Diagnostic functions	- monitoring of ICMP- and SNMP devices - detailled view of devices health - alarm and event protocol including definition of event-actions like messagebox, eMail, SMS or start of any program - configurable status configuration - multi-port-analyzer for network wide port diagnostic and utilization control - assignment of MAC-Address to IP-Address - integrated OPC Server HiControl in Windows Version: easy integration in SCADA applications of device status and the reason for status change - long-run monitoring with SNMP monitor include log function
Modules and supported components  Modules and components	MACH 4000, MACH 3000, MACH 1000, LION, PowerLION, GigaLION, SmartLION, Foundry Networks Fastiron series
Software requirements	
Operating system Stand-alone / integrated HP OpenView - version Minimum requirement for Hirschmann agents Browser	HPUX 11.11 only integrated in HPUX 11.11 - HP OpenView 7.5 MultiMIKE software release 1.5, FCMA software release 3.4, ETPS release 3.0, ETS 12/24 /12MM release 3.20, Advanced LAN Switch release 2.12, Gigabit LAN switch release 3.30, Gigabit routing switch release 3.2, HiWay workgroup switches FES-24TP Plus and GES-24TP/2SX release 2.0.0.2, GES-24TP Plus release 2.4.6, GES-24FX release 2.4.7.6, MACH 3000 release 3.02 e.g. Netscape 4.7
Supported SCADA systems	java runtime environment on CD
Supported SCADA systems  Hardware requirements	OPC is not supported by HPUX
Processor RAM  Hard disk space Recommended resolution Network	HP UX workstation at least 128MB, 256 MB (recommended) HiVision requires approximately 50 MB free RAM. A further 200 kB of RAM are required for each detected agent. The network management unit also requires RAM for the operating system and any additional applications such as OpenView. 80 MB free 1024 x 768 Ethernet network with TCP/IP protocol stack
Scope of delivery and accessories Scope of delivery	printed manual (German and English) printed registration code for online licensing CD-ROM with multilingual product version online documentation, testversion industrial HiVision, java runtime environment
Product variants	
Version +N	full version

Туре	HiVision HPUX Enterprise-Update
Order No.	943 471-405
	Network management software license
Configuration	ganian admaid name
Configuration functions	<ul> <li>autodiscovery of all ICMP and SNMP devices.</li> <li>save devices in a devicelist</li> <li>export of all tables to ASCII files</li> <li>import of Product-Specific Modules. Users can build their own modules for unknown devices.</li> <li>additional support: Competence Center Value Added Products</li> <li>multi-device-configuration: multiple configuration of devices, e.g. software update</li> <li>multi-port-manager: multiple configuration of ports from different devices.</li> <li>configuration of all Hirschmann components including network wide VLANs and user groups.</li> <li>trap history for whole network and single devices.</li> <li>satus propagation seperately configurable for device, card, port, power supplies, fans &amp; chassis.</li> <li>configuration of RMON Alarms and Events</li> <li>integrated SNMP MIB Browser</li> <li>easy Configuration of MACH 3000 Router Redundancy</li> </ul>
Diagnostics Diagnostic functions	- monitoring of ICMP- and SNMP devices - detailled view of devices health - alarm and event protocol including definition of event-actions like messagebox, eMail, SMS or start of any program - configurable status configuration - multi-port-analyzer for network wide port diagnostic and utilization control - assignment of MAC-Address to IP-Address, to seek MAC - integrated OPC Server HiControl in Windows Version, thereby easy integration in SCADA applications of device status and the reason for status change - long-run monitoring with SNMP monitor include log function
Modules and supported components  Modules and components	MACH 4000, MACH 3000, MACH 1000, LION, PowerLION, GigaLION, SmartLION, Foundry Networks FastIron series
Software requirements Operating system Stand-alone / integrated HP OpenView - version Minimum requirement for Hirschmann agents Browser Supported SCADA systems	HPUX 11.11 only integrated in HPUX 11.11 - HP OpenView 7.5 MACH 4000 release 1.1.1, MACH 3000 release 3.02 e.g. Netscape 4.7 or higher java runtime environment on CD OPC is not supported by HPUX
Hardware requirements Processor RAM  Hard disk space Recommended resolution Network	HP UX workstation at least 128MB, 256 MB (recommended) HiVision requires approximately 50 MB free RAM. A further 200 kB of RAM are required for each detected agent. The network management unit also requires RAM for the operating system and any additional applications such as OpenView.  80 MB free 1024 x 768 Ethernet network with TCP/IP protocol stack
Scope of delivery and accessories Scope of delivery	printed manual (German and English) printed registration code for online licensing CD-ROM with multilingual product version online documentation, testversion industrial HiVision, java runtime environment
Product variants Version +N	update
VEISIOTI TIV	update



#### MACH 4000 > SFP Fast-Ethernet Transceiver for media module

Туре	M-FAST SFP-MM/LC	M-FAST SFP-SM/LC
Order No.	943 865-001	943 866-001
	SFP Fiberoptic Fast-Ethernet Transceiver	SFP Fiberoptic Fast-Ethernet Transceiver
Product description Port type and quantity	1 x 100 BASE-FX with LC connector	1 x 100 BASE-FX with LC connector
Network size - length of cable Multimode fiber (MM) 50/125 μm Single mode fiber (SM) 9/125 μm	5 km (4 km at 62,5/12,5µm)	25 km
Power requirements Operating voltage Power consumption	power supply via the switch 1 W	power supply via the switch 1 W
Service Diagnostics		optical input- and output power, transceiver temperature
Ambient conditions Operating temperature Storage/transport temperature Relative humidity (non-condensing)	0°C to +60°C -40°C to +85°C	0°C to +60°C -40°C to +85°C

Туре	M-FAST SFP-SM/LC-EEC	M-FAST SFP-SM+/LC-EEC
Order No.	943-946-001	943-947-001
	SFP Fiberoptic Fast-Ethernet Transceiver	SFP Fiberoptic Fast-Ethernet Transceiver
Product description Port type and quantity	1 x 100 BASE-FX with LC connector	1 x 100 BASE-FX with LC connector
Network size - length of cable Multimode fiber (MM) 50/125 μm Single mode fiber (SM) 9/125 μm	25 km	25 - 65 km
Power requirements Operating voltage Power consumption	power supply via the switch 1 W	power supply via the switch 1 W
Service Diagnostics	optical input- and output power, transceiver temperature	optical input- and output power, transceiver temperature
Ambient conditions Operating temperature Storage/transport temperature Relative humidity (non-condensing)	-40 °C to +85 °C -40°C to +85°C	-40 °C to +85 °C -40°C to +85°C

#### MACH 4000 > SFP Fast-Ethernet Transceiver for media module

M-FAST SFP-SM+/LC	M-FAST SFP-LH/LC	M-FAST SFP-MM/LC- EEC
943 867-001	943 868-001	943-945-001
SFP Fiberoptic Fast-Ethernet Transceiver	SFP Fiberoptic Fast-Ethernet Transceiver	SFP Fiberoptic Fast-Ethernet Transceiver
1 x 100 BASE-FX with LC connector	1 x 100 BASE-FX with LC connector	1 x 100 BASE-FX with LC connector
25 - 65 km	40 - 100 km	5 km (4 km at 62,5/12,5μm)
power supply via the switch 1 W	power supply via the switch 1 W	power supply via the switch 1 W
optical input- and output power, transceiver temperature	optical input- and output power, transceiver temperature	
0°C to +60°C -40°C to +85°C	0°C to +60°C -40°C to +85°C	-40 °C to +85 °C -40°C to +85°C

### M-FAST SFP-LH/LC-EEC

943-948-001



SFP Fiberoptic Fast-Ethernet Transceiver

1 x 100 BASE-FX with LC connector

40 - 100 km

power supply via the switch 1 W

optical input- and output power, transceiver temperature

-40 °C to +85 °C

-40°C to +85°C

### MACH 4000 > SFP Gigabit-Ethernet Transceiver for media module

Туре	M-SFP-LX/LC
Order No.	943 015-001
	SFP Fiberoptic Gigabit Ethernet Transceiver for: MICE media modules, MM4-4TX/SFP and MM4-2TX/SFP, OpenRail RS30-Switches, MACH 4000, SmartLION and GigaLION.
Product description	4 4000DAOF IV 311 I O
Port type and quantity  Network size - length of cable	1 x 1000BASE-LX with LC connector
Twisted pair (TP)	
Multimode fiber (MM) 50/125 μm	0 - 550 m, 0 - 11 dB link budget at 1310 nm
	A = 1 dB/km, 3 dB reserve, B = 800 MHz x km
	With f/o adapter in line with IEEE 802.3-2000 clause 38 (single-mode fiber offset-launch mode conditioning patch cord)
Multimode fiber (MM) 62.5/125 μm	tioning patch cord) 0 - 550 m,
	0 - 11 dB link budget at 1310 nm
	A = 1 dB/km, 3 dB reserve, B = 500 MHz x km  With f/o adapter in line with IEEE 802.3-2000 clause 38 (single-mode fiber offset-launch mode condi-
	tioning patch cord)
Single mode fiber (SM) 9/125 μm	0 m - 20 km, 0 - 11 dB link budget at 1310 nm
	A = 0.4 dB/km, 3 dB reserve, D = 3.5 ps/(nm x km)
Single mode fiber (LH) 9/125 µm (long haul transceiver)	
Power requirements	
Operating voltage	power supply via the switch
Power consumption Service	1 W
Diagnostics	optical input and output power, transceiver temperature
Ambient conditions	0.00   00.00
Operating temperature Storage/transport temperature	0 °C to +60 °C -40 °C to +85 °C
Relative humidity (non-condensing)	10% to 95%
MTBF Mechanical construction	
Dimensions (W x H x D)	20 mm x 18 mm x 50 mm
Mounting	SFP slot
Weight Protection class	40 g IP 20
Mechanical stability	11 20
IEC 60068-2-27 shock	15 g, 11 ms duration, 18 shocks
IEC 60068-2-6 vibration	1 mm, 2 Hz - 13.2 Hz, 90 min.; 0.7g, 13.2 Hz - 100 Hz, 90 min.; 3.5 mm, 3 Hz - 9 Hz, 10 cycles, 1 octave/min.; 1g, 9 Hz - 150 Hz, 10 cycles, 1 octave/min.
EMC interference immunity	
EN 61000-4-2 electrostatic discharge (ESD) EN 61000-4-3 electromagnetic field	6 kV contact discharge, 8 kV air discharge 10 V/m (80 - 1000 MHz)
EN 61000-4-3 electromagnetic field EN 61000-4-4 fast transients (burst)	2 kV power line, 1 kV data line
EN 61000-4-5 surge voltage	power line: 2 kV (line/earth), 1 kV (line/line), 1kV data line
EMC emitted immunity  EMC emitted immunity	3 V (10 kHz - 150 kHz), 10 V (150 kHz - 80 MHz)
FCC CFR47 Part 15	FCC CFR47 Part 15 Class A
EN 55022	EN 55022 Class A
Approvals Safety of industrial control equipment	cUL 508 (E175531)
Hazardous locations	CUL 1604 Class 1 Div 2 (E203960)
Safety of information technology equipment	O
Germanischer Lloyd Scope of delivery and accessories	Germanischer Lloyd (43 109-02 HH)
Scope of delivery	SFP module
Accessories to order separately	

SFP Gigabit-Ethernet Transceiver for media module > Versions			
Туре	M-SFP-LH/LC	M-SFP-LH+/LC	
Order No.	943 042-001	943 049-001	
	A Control of the Cont		
	SFP Fiberoptic Gigabit Ethernet Transceiver for: MICE media modules, MM4-4TX/SFP and MM4-2TX/SFP, OpenRail RS30-Switches, MACH 4000, SmartLION and GigaLION.	SFP Fiberoptic Gigabit Ethernet Transceiver for: MICE media modules, MM4-4TX/SFP and MM4-2TX/SFP, OpenRail RS30-Switches, MACH 4002 48+4G, SmartLION and GigaLION.	
Product description Port type and quantity	1 x 1000BASE-LX with LC connector	1 x 1000BASE-LX with LC connector	
<b>Network size - length of cable</b> Single mode fiber (LH) 9/125 μm (long haul transceiver)	16 -80 km 6 - 22 dB link budget at 1550 nm A = 0.25 dB/km, 2 dB reserve, D = 19 ps/(nm x km)	44 - 120 km 13 - 32 dB link budget at 1550 nm A = 0.25 dB/km, 2 dB reserve, D = 19 ps/(nm x km)	
Ambient conditions Operating temperature Storage/transport temperature	0 °C to +60 °C -25 °C to +70 °C	0 °C to +60 °C -40°C to +85°C	

Туре	M-SFP-SX/LC	M-SFP-LX/LC EEC
Order No.	943 014-001	943 897-001
	SFP Fiberoptic Gigabit Ethernet Transceiver for:	SFP Fiberoptic Gigabit Ethernet Transceiver,
	MICE media modules, MM4-4TX/SFP and MM4-2TX/SFP, OpenRail RS30-Switches, MACH 4000, SmartLION and GigaLION.	extended temperature range
Product description		
Port type and quantity	1 x 1000BASE-SX with LC connector	1 x 1000BASE-LX with LC connector
<b>Network size - length of cable</b> Multimode fiber (MM) 50/125 μm	0 - 550 m 0 - 7,5 dB link budget at 850 nm A = 3 dB/km, 3 dB reserve, B = 400 MHz x km	0 - 550 m, 0 - 11 dB link budget at 1310 nm A = 1 dB/km, 3 dB reserve, B = 800 MHz x km With f/o adapter in line with IEEE 802.3-2000 clause 38 (single-mode fiber offset-launch mode conditioning patch cord)
Multimode fiber (MM) 62.5/125 μm	0 - 275 m 0 - 7,5 dB link budget at 850 nm A = 3,2 dB/km, 3 dB reserve, B = 200 MHz x km	0 - 550 m, 0 - 11 dB link budget at 1310 nm A = 1 dB/km, 3 dB reserve, B = 500 MHz x km With f/o adapter in line with IEEE 802.3-2000 clause 38 (single-mode fiber offset-launch mode conditioning patch cord)
Single mode fiber (SM) 9/125 μm		0 m - 20 km, 0 - 11 dB link budget at 1310 nm A = 0.4 dB/km, 3 dB reserve, D = 3.5 ps/(nm x km)
Ambient conditions		40.00
Operating temperature Storage/transport temperature	0 °C to +60 °C -40°C to +85°C	-40 °C to +85 °C -40°C to +85°C

### SFP Gigabit-Ethernet Transceiver for media module > Versions

Туре	M-SFP-LH/LC EEC	M-SFP-SX/LC EEC
Order No.	943 898-001	943 896-001
	SFP Fiberoptic Gigabit Ethernet Transceiver for: MICE media modules, MM4-4TX/SFP and MM4-2TX/SFP, OpenRail RS30-Switches, MACH 4000, SmartLION and GigaLION.	SFP Fiberoptic Gigabit Ethernet Transceiver, extended temperature range
Product description		
Port type and quantity	1 x 1000BASE-LX with LC connector	1 x 1000BASE-SX with LC connector
Network size - length of cable Multimode fiber (MM) 50/125 μm  Multimode fiber (MM) 62.5/125 μm		0 - 550 m 0 - 7,5 dB link budget at 850 nm A = 3 dB/km, 3 dB reserve, B = 400 MHz x km 0 - 275 m 0 - 7,5 dB link budget at 850 nm A = 3,2 dB/km, 3 dB reserve, B = 200 MHz x km
Single mode fiber (LH) 9/125 µm (long haul transceiver)	16 -80 km 6 - 22 dB link budget at 1550 nm A = 0.25 dB/km, 2 dB reserve, D = 19 ps/(nm x km)	
Ambient conditions Operating temperature Storage/transport temperature	-40 °C to +85 °C -40 °C to +85 °C	-40 °C to +85 °C -40°C to +85°C

#### System Accessories > Power supply

Туре	RPS 30	RPS 80 EEC
Order No.	943 662-003	943 662-080
	24 V DC DIN rail power supply unit	24 V DC DIN rail power supply unit
More Interfaces Voltage input	1 terminal block, 3-pin	Bi-stable, guick-connect spring clamp termi-
Voltage output	1 terminal block, 5-pin	nals, 3-pin  1 Bi-stable, quick-connect spring clamp terminals, 4-pin
Power requirements	230 V	230 V
Operating voltage Input data	200 V	200 V
230 V	100 to 240 V AC; 47 to 63 Hz or 85 to 375 V DC	100-240 V AC (+/-15%); 50-60Hz or 110 to 300 V DC (-20/+25%)
Current consumption		
230 V	max. 0,35 A at 296 V AC	max. 1.8-1.0 A at 100-240 V AC
Activation current	< 36 A at 240 V AC and cold start	max. 0.85 - 0.3 A at 110 - 300 V DC < 13 A at 230 V AC
Output data Output voltage	24 V DC (-0,5%, +0,5%)	24 - 28 V DC (typ. 24.1 V) external adjustable
Output current	- ( - , , ,	, , ,
230 V	1,3 A at 100 - 240 V AC	3,4-3,0 A continuous min 5,0-4,5 A for typ. 4 sec
Service Diagnostics	LED (power, DC ON)	LED (DC OK, Overload)
Redundancy	W/	
Redundancy functions	Power supply units can be connected in parallel	Power supply units can be connected in parallel
Ambient conditions Operating temperature Storage/transport temperature Relative humidity (non-condensing) MTBF	-10 °C to +70 °C (from 60 °C derating) -25 °C to +85 °C max. 95% without condensation 74.2 years; Siemensnorm SN 29500 : 40 °C	-25 °C to +70 °C (ab 60 °C Derating) -40 °C to +85 °C 5 to 95 %
Mechanical construction Dimensions (W x H x D) Mounting Weight Protection class	45 mm x 75 mm x 98 mm DIN Rail 35 mm 230 g IP 20	32 mm x 124 mm x 102 mm DIN Rail 35 mm 440 g IP 20
EMC interference immunity EN 50082-1 EN 50082-2	EN 61000-6-2 (includes EN 55024) EN 61000-6-2 (includes EN 55024)	EN 61000-6-1 EN 61000-6-2 (includes EN 55024)
EMC emitted immunity EN 50081-1	EN 50081-1	EN 61000-3-2, 61000-3-3, 61000-6-3, 61000-6-4
EN 50081-2	EN 50081-2	
Approvals Safety of industrial control equipment Safety of information technology equipment Hazardous locations	cUL 508 (E 198865) cUL 60950 (E 137006) UL 1604 Class 1 Div. 2 (E246877)	cUL 508 (E 198865) cUL 60950 (E 137006) UL 1604 Class 1 Div. 2 (E246877)
Scope of delivery and accessories Scope of delivery	Rail power supply, Description and operating manual	Rail power supply, Description and operating manual

#### System Accessories > Power supply

Туре	RPS 120 EEC	RPS60/48V EEC
Order No.	943 662-120	943 952-001
		(5 HARDOMANN
	24 V DC DIN rail power supply unit	48 V DC rail power supply unit
More Interfaces		
Voltage input  Voltage output	Bi-stable, quick-connect spring clamp termi- nals, 3-pin     Bi-stable, quick-connect spring clamp termi- nals, 6-pin	Federkraft-Klemmblock, 4-polig     Federkraft-Klemmblock, 4-polig
Power requirements	11a.6, 0 p.i.1	
Operating voltage	230 V	230 V
Input data 230 V	100-240 V AC (-15/+10%); 50-60Hz or 110 to 300 V DC (+/-20%)	100 to 240 V AC; 50-60Hz or 85 to 264 V AC; 47-63Hz (DC 100 to 375V)
Current consumption 230 V  Activation current	max. 1,4-0,65 A at 100-240 V AC max. 1,2 - 0,45 A bei 120 - 300 V DC < 15 A at 100 and 230 V AC	Max. 0.7 A at 230 V max. 1.3 A at 100V < 40 A at 264 V AC
Output data Output voltage	24-28 V DC (typ. 24,1 V); externally adjustable	47-52 V DC (typ. 48 V); externally adjustable
Output current 230 V	min. 5 - 4,5 A continuous 7,5 - 6,7 A for typ. 4 sec	1,25 A static at 48 V nominal 1,88 A (150% of nominal load) for max. 2,5 seconds
Service Diagnostics	LED (DC OK, Overload)	LED (green)
Redundancy Redundancy functions	Power supply units can be connected in parallel	
Ambient conditions Operating temperature Storage/transport temperature Relative humidity (non-condensing) MTBF	-25 °C to +70 °C (ab 60 °C Derating) -40 °C to +85 °C 5 to 95 %	-20 °C to +70 °C -25 °C to +85 °C max. 95 % without condensation
Mechanical construction Dimensions (W x H x D) Mounting Weight Protection class	40 mm x 124 mm x 117 mm DIN Rail 35 mm 620 g IP 20	44,8 mm x 75 mm x 104,5 mm DIN Rail 35 mm 245 g IP 20
EMC interference immunity EN 50082-1 EN 50082-2	EN 61000-6-1 EN 61000-6-2 (includes EN 55024)	EN 61000-6-1 EN 61000-6-2
EMC emitted immunity EN 50081-1 EN 50081-2	EN 61000-3-2, 61000-3-3, 61000-6-3, 61000-6-4	61000-6-3, 61000-6-4, EN 55011, EN 55022 class A hormonic input current, fulfills EN 61000-3-2
Approvals Safety of industrial control equipment Safety of information technology equipment Hazardous locations	cUL 508 (E 198865) cUL 60950 (E 137006) UL 1604 Class 1 Div. 2 (E246877)	UL 508 cUL 60950 Ex nA II T4 X
Scope of delivery and accessories Scope of delivery	Rail power supply, Description and operating manual	Rail power supply, ferrit with safety key, Description and operating manual

DDC00/40V IV	DDC00/40V IIV	
RPS90/48V LV 943 980-001	RPS90/48V HV 943 979-001	
48 V DC rail power supply unit	48 V DC rail power supply unit	
1 terminal block, 2-pin	1 terminal block, 3-pin	
1 terminal block, 4-pin	1 terminal block, 4-pin	
24 V DC	60 / 120 / 250 V DC (48-320 V) und 110 / 230 V AC	
N/A	100-240 V AC; 50-60 Hz oder 85 bis 264 V AC; 47-63 Hz (DC 100-375 V)	
24 V DC (4,2 A), 48 V DC (2,1 A) N/A	60 V DC (1.7 A), 250 V DC (0.4 A), 110 V AC (1.0 A), 230 V AC (0.5 A) N/A	
48 - 54 V DC (typ. 48 V); externally adjustable	48 - 54 V DC (typ. 48 V); externally adjustable	
1.25 A static at 48 V nominal 1.88 A (150% of nominal load) for max. 2.5 seconds	1.25 A static at 48 V nominal 1.88 A (150% of nominal load) for max. 2.5 seconds	
LED (green)	LED (green)	
redundant power supply	redundant power supply	
-40 °C bis +70 °C -40 °C bis +85 °C max. 95 % without condensation N/A	-40 °C bis +70 °C -40 °C bis +85 °C max. 95 % without condensation N/A	
60 mm x 137 mm x 115 mm DIN Rail 770 g IP 30	60 mm x 137 mm x 115 mm DIN Rail 740 g IP 20	
EN 61000-6-1 EN 61000-6-2 (beinhaltet EN 55024), EN 61850- 3, IEEE 1613, EN 50121-4, 50121-3-2, GL	EN 61000-6-1 EN 61000-6-2 (beinhaltet EN 55024), EN 61850- 3, IEEE 1613, EN 50121-4, 50121-3-2, GL	
61000-6-3	61000-6-3	
61000-6-4, EN 55011, EN 55022 Klasse A, GL, Netzrückwirkungen gemäß EN 61000-3-2	61000-6-4, EN 55011, EN 55022 Klasse A, GL, Netzrückwirkungen gemäß EN 61000-3-2	
cUL 508 (in Vorbereitung) cUL 60950 (in Vorbereitung) Ex nA II T4 X (in Vorbereitung)	cUL 508 (in Vorbereitung) cUL 60950 (in Vorbereitung)	
Rail Power Supply, Description and operating manual, 1 x terminal block, 2-pin, 1 x terminal block, 4-pin	Rail Power Supply, Description and operating manual, 1 x terminal block, 3-pin, 1 x terminal block, 4-pin	

#### System Accessories > Adapter cable

Туре	ACA11
Order No.	943 751-001
	Auto-configuration adapter saves the configuration data of the connected switch. It enables managed switched to be easily comissioned and quickly replaced.
More Interfaces To the RS232 interface on the switch To the RS232 interface on the PC or notebook To the USB interface on the switch	RJ11 connector n/a n/a
Power requirements Operating voltage	via the RS232 interface on the switch
Service Diagnostics Configuration	writing to ACA, reading from ACA, writing/reading not OK; (display using LEDs on the switch) via the RS232 interface of the switch and via SNMP/Web
Ambient conditions Operating temperature Storage/transport temperature Relative humidity (non-condensing) MTBF	0 °C to +60 °C -25 °C to +70 °C 10% to 95% 370.9 years; MIL-HDBK 217F: Gb 25 °C
Mechanical construction Dimensions (W x H x D) Mounting Weight Protection class Cable length	90 mm x 27 mm x 12 mm plug-in module 35 g IP 40 31.5 cm
Mechanical stability IEC 60068-2-27 shock IEC 60068-2-6 vibration	15 g, 11 ms duration, 18 shocks 1 g, 10 Hz - 150 Hz, 30 cycles
EMC interference immunity EN 61000-4-2 electrostatic discharge (ESD) EN 61000-4-3 electromagnetic field	6 kV contact discharge, 8 kV air discharge 10 V/m
EMC emitted immunity EN 55022	EN 55022
Approvals Safety of industrial control equipment Hazardous locations Germanischer Lloyd Employment in vehicles Electronic mechanisms on rail-mounted vehicles	cUL 508 cUL 1604 Class 1 Div 2 Germanischer Lloyd (43 109-02 HH) n/a n/a
Scope of delivery and accessories Scope of delivery	device, operating manual

Adapter cable > Versions

Туре	ACA11-EEC	ACA11-miniDIN EEC
Order No.	943 751-002	943 973-001
	Auto-configuration adapter with extended tem- perature range saves the configuration data of the connected switch. It enables managed swit- ched to be easily comissioned and quickly replaced.	Auto-configuration adapter with extended tem- perature range saves the configuration data of the connected switch. It enables managed swit- ched to be easily comissioned and quickly replaced.
More Interfaces	D.144	D III
To the RS232 interface on the switch To the RS232 interface on the PC or notebook	RJ11 connector n/a	RJ11 connector
To the USB interface on the switch	n/a	n/a
Power requirements		
Operating voltage	via the RS232 interface on the switch	via the RS232 interface on the switch
Service		
Configuration	via the RS232 interface of the switch and via SNMP/Web	via the RS232 interface of the switch and via SNMP/Web
Ambient conditions		
Operating temperature Storage/transport temperature	-40 °C to +70 °C -40 °C to +85 °C	-40 °C to +70 °C -40 °C to +85 °C
MTBF	370.9 years; MIL-HDBK 217F: Gb 25 °C	370.9 years; MIL-HDBK 217F: Gb 25 °C
Mechanical construction	070.5 years, IVIIE TIBBIC 2171 . GB 25 C	070.5 years, MIL TIBBIC 2171 . ab 25 0
Weight	35 g	35 g
Protection class	IP 40	IP 40
Cable length	31.5 cm	31.5 cm
Approvals		
Hazardous locations	cUL 1604 Class 1 Div 2	cUL 1604 Class 1 Div 2
Germanischer Lloyd	Germanischer Lloyd (43 109-02 HH)	Germanischer Lloyd (43 109-02 HH)
Employment in vehicles Electronic mechanisms on rail-mounted vehi-	n/a	n/a
	n/a	n/a

Туре	ACA11-M12 (EEC)	ACA21-USB
Order No.	943 972-001	943 271-001
	Auto-configuration adapter, with M12 connection, saves two different versions of configuration data and operating software from the connected switch. It enables managed switched to be easily comissioned and quickly replaced.	Auto-configuration adapter, with USB connection, saves two different versions of configuration data and operating software from the connected switch. It enables managed switched to be easily comissioned and quickly replaced.
More Interfaces		
To the RS232 interface on the switch	n/a	USB connection
To the RS232 interface on the PC or notebook To the USB interface on the switch	n/a M12 connection	n/a USB connector
Power requirements	W12 COMECUON	USB connector
Operating voltage	via the USB interface on the switch	via the USB interface on the switch
Service Configuration	via USB interface of the switch and via SNMP/Web	via USB interface of the switch and via SNMP/Web
Ambient conditions		
Operating temperature Storage/transport temperature	-40 °C to +70 °C -40 °C to +85 °C	0 °C to +60 °C -25 °C to +70 °C
MTBF	359 years (MIL-HDBK-217F)	359 years (MIL-HDBK-217F)
Mechanical construction	,	oss years (z r.zzr. z rrr)
Weight	25 g	25 g
Protection class	IP 67	IP 20
Cable length	50 cm	20 cm
Approvals Hazardous locations	cUL 1604 Class1 Div 2	cUL 1604 Class 1 Div 2
Germanischer Lloyd	Germanischer Lloyd in preparation	Germanischer Lloyd
Employment in vehicles	E1 in preparation	n/a
Electronic mechanisms on rail-mounted vehicles	EN 50155 in preparation	n/a

#### Adapter cable > Versions

Туре	ACA21-USB EEC	ACA21-M12
Order No.	943 271-002	943 913-001
	Auto-configuration adapter, with USB connection and extended temperature range, saves two different versions of configuration data and operating software from the connected switch. It enables managed switched to be easily comissioned and quickly replaced.	Auto-configuration adapter, with M12 connection, saves two different versions of configuration data and operating software from the connected switch. It enables managed switched to be easily comissioned and quickly replaced.
More Interfaces		
To the RS232 interface on the switch	USB connection	n/a
To the RS232 interface on the PC or notebook	n/a	n/a
To the USB interface on the switch	USB connector	M12 connection
Power requirements		
Operating voltage	via the USB interface on the switch	via the USB interface on the switch
Service Configuration	via USB interface of the switch and via SNMP/Web	via USB interface of the switch and via SNMP/Web
Ambient conditions		
Operating temperature	-40 °C to +70 °C	-40 °C to +70 °C
Storage/transport temperature	-40 °C to +85 °C	-40 °C to +85 °C
MTBF	359 years (MIL-HDBK-217F)	359 years (MIL-HDBK-217F)
Mechanical construction	0.5	05
Weight	25 g IP 20	25 g IP 67
Protection class Cable length	1P 20 20 cm	
	20 OIII	50 cm
Approvals Hazardous locations	cUL 1604 Class 1 Div 2	cUL 1604 Class1 Div 2
Germanischer Lloyd	Germanischer Lloyd	Germanischer Lloyd in preparation
Employment in vehicles	n/a	E1 in preparation
Electronic mechanisms on rail-mounted vehi-	n/a	EN 50155 in preparation
	11/ 4	LIT OUTOU III PIOPAIALIOII

Туре	ACA21-M12 EEC
Order No.	943 913-002
	Auto-configuration adapter, with M12 connection and extended temperature range, saves two different versions of configuration data and operating software from the connected switch. It enables managed switched to be easily comissioned and quickly replaced.
More Interfaces To the USB interface on the switch	M12 connection
Power requirements Operating voltage	via the USB interface on the switch
Service Configuration	via USB interface of the switch and via SNMP/Web
Ambient conditions Operating temperature Storage/transport temperature MTBF	-40 °C to +70 °C -40 °C to +85 °C 359 years (MIL-HDBK-217F)
Mechanical construction Weight Protection class Cable length	25 g IP 67 50 cm
Approvals Hazardous locations Germanischer Lloyd Employment in vehicles Electronic mechanisms on rail-mounted vehicles	cUL 1604 Class1 Div 2 Germanischer Lloyd in preparation E1 in preparation EN 50155 in preparation

#### System Accessories > Adapter cable

Туре	Terminal Cable	Modem-Cable
Order No.	Terminal cable for configuring managed rails, MICE and MACH switches via the RS232 inter-	Cable for connecting an analog-/ ISDN-modem
More Interfaces	face of the switch in connection with terminal software.	to an Eagle system.
To the RS232 interface on the switch To the RS232 interface on the PC or notebook To the USB interface on the switch	RJ11 connector Sub-D connector, 9-pin	RJ11 connector Sub-D connector, 9-pin
Power requirements Operating voltage		
Service Diagnostics Configuration	dialog window on the PC or notebook	
Ambient conditions Operating temperature Storage/transport temperature Relative humidity (non-condensing) MTBF	0 °C to +60 °C -20 °C to +80 °C 10% to 95%	0 °C to +60 °C -20 °C to +80 °C 10% to 95%
Mechanical construction Dimensions (W x H x D) Mounting	040	040
Weight Protection class	210 g	210 g
Cable length  Mechanical stability	500 cm	500 cm
IEC 60068-2-27 shock IEC 60068-2-6 vibration		
EMC interference immunity EN 61000-4-2 electrostatic discharge (ESD) EN 61000-4-3 electromagnetic field		
EMC emitted immunity EN 55022		
Approvals Hazardous locations Germanischer Lloyd Safety of information technology equipment Safety of industrial control equipment		
Scope of delivery and accessories Scope of delivery	cable	Cable

#### System Accessories > Adapter cable

Туре	OCTOPUS Terminal Cable	OCTOPUS M12-MiniPower Adaptor
Order No.	943 902-001	943 944-001
	Terminal cable for configuring managed OCTO-PUS switches via the RS232 interface of the switch in connection with terminal software.	
More Interfaces		
To the RS232 interface on the switch To the RS232 interface on the PC or notebook To the USB interface on the switch	M12 A Coding 4-pin connector Sub-D connector, 9-pin	
Power requirements Operating voltage		
Service		
Diagnostics	dialog window on the PC or notebook	
Configuration		
Ambient conditions	0.001.00.00	
Operating temperature Storage/transport temperature	0 °C to +60 °C -20 °C to +80 °C	
Relative humidity (non-condensing) MTBF	10% to 95%	
Mechanical construction		
Dimensions (W x H x D)		
Mounting Weight	130 g	45 g
Protection class	100 g	10 9
Cable length	2 m	50 cm
Mechanical stability		
IEC 60068-2-27 shock IEC 60068-2-6 vibration		
EMC interference immunity		
EN 61000-4-2 electrostatic discharge (ESD)		
EN 61000-4-3 electromagnetic field		
EMC emitted immunity EN 55022		
Approvals		
Hazardous locations		
Germanischer Lloyd Safety of information technology equipment		
Safety of industrial control equipment		
Scope of delivery and accessories		
Scope of delivery	cable	

#### **System Accessories > Mounting accessories**

Туре	SFP Dust-Cover (25 pcs.)	RJ45 Dust-Cover (50 pcs.)
Order No.	943 942-001	943 936-001
	SFP Dust-Cover	RJ45 Dust-Cover
Mechanical construction		
Dimensions (W x H x D)	n/a	n/a
Mounting	n/a	n/a
Weight	n/a	n/a
Scope of delivery and accessories		
Scope of delivery	n/a	n/a

Туре	Wall Mounting Device for Mini Transc.	19 Zoll DIN Rail Adapter.
Order No.	943 426-001	943 766-002
	Wall mounting device for fastening the mini transceiver to the wall or cabinet	Installation rack for 19" cabinet, 8 units wide and 4 units high
Mechanical construction		
Dimensions (W x H x D)	72 mm x 10 mm x 21 mm	481 mm (usable 435 mm) x 177 mm x 275 mm DIN Rail variable in height and depth adjustable (increment 10 mm)
Mounting	wall or cabinet	19" rack or cabinet
Weight	100 g	3 kg
Scope of delivery and accessories		
Scope of delivery	5 mounting device, each with 2 screws	19" Installation rack



#### Get to know the ropes more easily.

Hirschmann™ Competence Center: understanding technology is technology controlled.







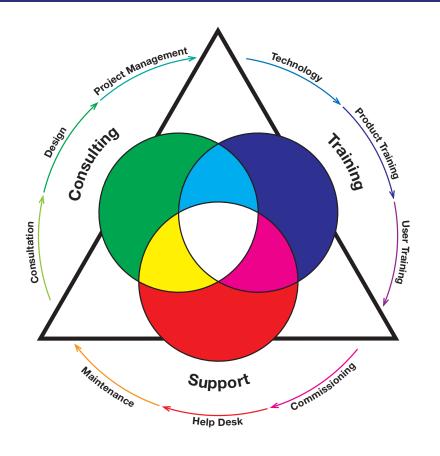
Hirschmann™ demonstrates the advantages of long-term partnership: from the first consultancy, training and support – that is our individual service to our customers. And that is not by accident, since we have been known for innovative, practice-oriented and future-proof industrial solutions for over 75 years. However, good is not good enough: from the first consultancy discussion up to the last scheduled maintenance, we would like to do our best for you. You have our word on that and that of our partner companies in over 30 countries around the globe – 24 hours a day.

From planning consultancy to concrete network project planning, Hirschmann™ Consulting offers you exactly as much service as you want. Together with full technical documentation. During training, highly experienced network specialists pass on their knowledge to you: an explanation of the

technology, product training and user training with certification – here you and your employees have everything. Finally, our highly dedicated support team takes over the task of keeping your network up-to-date in a technically optimum manner with commissioning, stand-by service and comprehensive maintenance concepts. So that you can concentrate on the essentials: the success of your company.

Our Competence Center offers you everything under one roof. One of our almost 100 Hirschmann™ Service and Logistics partners is located near you.

www.hicomcenter.com



#### **Tailored All-Round Service**

#### Comprehensive and Individual

Adopt a cost-effective complete solution for your nertwork. Along with its well-known product range, Hirschmann™ offers a comprehensive portfolio of services, and not just for Hirschmann™ products. Whether consulting, training or support – in the Hirschmann™ Competence Center you will receive service to suit your needs from a single source. Irrespective of the technology you use

Our experts will support you from network design to the optimisation of all aspect of daily operation. The latest expertise, an international service network, and rapid access to external specialists guarantee you the best possible support. Secure your individual service package now!

#### What We Can Do for You - and How **Your Optimal Know-How for Protection** Lasting **Network Reliable Operation** Against **Cost Control Solution** of Your Network **Downtimes** Consulting Individual consultation, Training plans Integration of Service planning Page 208 Documentation redundancy Complete costing design, project Maintenance concepts management Spare parts store Network design and Security concepts concept migration concepts (Network Security) Emergency concepts Compatibility testing On-site wireless site survey **Training** Technology and product Individual user training Qualification / certification Update training for of your employees technologies and Page 214 training courses for courses network designers Security Training and external service products Introduction courses Workshops providers for decision makers Support Pre-configuration and Network monitoring and • 24 x 7 Support hotline Warranty extension Page 224 pre-assembly of systems support by in-house On-site support Individual, product-On-site commissioning experts or partners Remote service related service packages Application tests Network Security Audit Replacement hardware Network Baselining service





#### Consultation

Which network technology is the best for your applications? Which transmission media and products?

We will support you during system evaluation and technology selection, prepare migration concepts, and provide advice on the use of suitable management tools. Here the starting point is an analysis of your existing network.

#### The first step to the best solution

#### ► The key issues

Functionality, availability and future-proofing are the yardsticks of every network. The design of the network structure is just as crucial here as the performance of the components selected – and their compatibility with the end devices used.

Comprehensive know-how is necessary to ensure an individual, optimised, homogeneous solution. Consultation that is really tailored to the needs of the user requires more than just an overview of technological and manufacturer limitations. Anyone who wants to define the way forward for the future must also have sound knowledge of the specific sector.

#### ► Which advantages you should exploit

As a leading manufacturer, Hirschmann™ will provide you all resources from a single source: the latest specialist expertise, extensive experience in a very wide range of demanding industrial applications, and professional simulation and measuring systems, for an accurate analysis of compatibility and requirements.

Our experts will of course guarantee to provide you independent advice. The key aspect of all technological and product recommendations is therefore not the manufacturer, but simply their suitability for your network. It is our undertaking to develop the best possible solution for you. And we keep to this promise.

#### ► What we do for you

# Analysis of the existing situation and system assessment

- Analysis of the existing network structure and data traffic
- On-site or remote measurements
- Testing and evaluation of communication paths

# Preparation of an optimal concept for the solution and technology

- Determination of requirements for migrations and procurement
- Definition of the redundancy requirements
- Product recommendations for network management and components (independent of manufacturer)
- Market research and recommendations for applications/peripherals
- Compatibility and comparison tests in the Hirschmann™ test laboratory
- Preparation of invitations for tenders and statements of work
- Cost analysis

#### Network security

- Determination of specific potential hazards
- Development of security concepts with firewalls and VPNs
- System auditing in accordance with BSI standard\*



\* BSI: Bundesamt für Sicherheit in der Informationstechnik (German Federal Office for Information Security)

# ► Hirschmann<sup>™</sup> is active on your behalf here:

- BGNW
- EPSG
- IEC
- IEEE
- ODVA
- PNO
- VDEZVEI
- As well as numerous manufacturer-independent organisations







#### Design

The correct configuration of a network or the optimisation of an existing network is more than a question of technology. We will therefore prepare you individual concepts for employee training and system maintenance, in addition to the actual network design.

In this way at an early stage you will receive a complete picture of all the necessary actions – and therefore also the real costs.

#### Complete concepts for new and existing networks

#### ► The key issues

The implementation of specific requirements in an equally specific network plan is a calculation with a large number of variables. How powerful and fault-tolerant must the network be? How flexible? And, if a network already exists: how can the current infrastructure and the existing components be optimally incorporated?

Crucial for the final design, whether cable-based or wireless, is not only its reliability today, but also its security of investment for tomorrow. Only a really well thought-out overall concept will ensure that the final network will accommodate both.

#### ► Which advantages you should exploit

The Hirschmann™ network planners will design a custom system solution that includes exactly the equipment and redundancy functions you need. In this way your network will be cost-effective from the start – and will remain so. Planning requires not only extensive practical experience, but also the very latest technological know-how.

Hirschmann™, as a manufacturer and a designer, is responsible for the functionality of your newly developed or optimised network solution. And for reliable operation you will receive an individual maintenance and service concept that will provide you with protection from downtime due to incorrect operation or technical faults.

#### ► What we do for you

#### Network design

- Planning of new networks exactly in accordance with the objectives
- Comparison of possible alternatives (independent of manufacturer)
- Selection of the active and passive components
- Selection of the ideal management tools
- Proof of concept testing

#### Wireless LANs

- Wireless site survey
- Definition of the antenna positions
- Selection of the optimal antenna types
- Cost analysis

#### Migration

- Updating and expansion of existing networks
- Optimisation recommendations
- Preparation of migration concepts

#### Maintenance and service

- Preparation of a tailored, cost-effect maintenance concept (hardware warranty, supply of spare parts, network monitoring, help desk)
- Planning of the on-site spare parts stock
- Preparation of training plans for all relevant employees



#### **Wireless Site Survey**

#### Design

#### ► The key issues

A corporate network must be reliable, predictable, and secure under all circumstances. The purpose of a site survey is to reduce the unpredictability associated with wireless networking. What is the optimum number of access points? Where should the access points be placed? Where are the potential sources of interference? What data throughput and reliability can be achieved? These questions are only a fraction of the parameters which must be considered.

But most important of all, how secure is the network? Signals leaking outside the building and incorrectly implemented security mechanisms can spell disaster for your network and your business.

#### Which advantages you should exploit

With decades of experience in industrial networking, Hirschmann™ is now focussing its expertise on the challenge of implementing wireless networks in hostile environments. As a manufacturer, our technicians have the latest technological knowledge, and are equipped with high-end professional survey tools.

But regardless of which manufacturer's equipment you intend to deploy, we will design a wireless network which is cost-effective, meets your business requirements, accommodates your unique environmental conditions, connects seamlessly to any existing network, and conforms to national regulations. An investment in a reliable wireless future.

Although deploying wireless
Ethernet in an industrial environment has some advantages over a traditional cabled network, there are additional factors which must be considered to ensure a successful implementation.

A wireless Ethernet network requires all the planning of a traditional network, plus a lot more. The first step to successful wireless deployment is a wireless site survey.



#### **RF Range and Coverage**

- Detect existing WLAN equipment
- Determine Access Point placement
- Recommend channel selection
- Measure signal strength, distance, and Signal to Noise Ratio
- Verify and eliminate obstacle-induced signal loss
- Select the correct antennas

#### **Bandwidth Availability**

- Establish data rate boundaries
- Verify data throughput
- Design load balancing
- Evaluate Client capacity

#### **Topologies**

- Determine the suitability of Infrastructure or Ad-hoc mode
- Assess wireless bridging possibilities
- Verify Client Roaming
- Design redundancy methods

#### Security recommendations

- Propose encryption techniques
- Indicate authentication methods

#### **Documentation**

- Describe methodology
- Provide site diagrams with hardware placement, RF coverage, and data throughput
- Suggest hardware configuration





#### CONSULTING

The number of hacking and intrusion incidents on corporate networks is increasing every year. Whether through commercial espionage or purely malicious intent, disruption of the network and end devices, or theft of information, could have disastrous consequences for your company.

As modern networks become increasingly complex, with multiple connections to other networks, the number of vulnerabilities escalates. So how can you be certain that your network is secure?

#### Penetration tests: How vulnerable is your network?

#### ► The key issues

Believing is not the same as knowing. Even if you feel that your network is protected by a high level of security, it is better to know for sure. The best way is to have an emergency simulated by independent testers.

Penetration testing is a controlled network attack, with the objective of assessing a network's exploitable vulnerabilities and risks from an external hacker's perspective. Armed with information provided by this external security audit, a Network Administrator can take the necessary precautions to prevent network penetration before it is too late.

#### ► Which advantages you should exploit

Our expert "Ethical Hackers" can check whether and how your network is vulnerable. We do not rely solely on standard tools and port scanners. For in-depth testing, experienced personnel employ manual tests and self-developed tools, according to the desired level of testing. Because in reality you must defend yourself against attackers whose skill and determination can vary greatly. Unlike in the movies, hacking takes time. A one-day Penetration Test can discover if your network is safe from a casual hacker. To verify that your network is protected against determined commercial espionage takes longer. This is why we customise our Penetration Tests to fit your specific requirements.

#### ► What we do for you

#### **Test duration**

- Minimum duration: 1 day
- Customised duration depending on complexity of network and depth of testing

#### **Notification**

- Warning in advance
- No notification

#### **Pre-test Shared Information**

- Zero Knowledge Test
- White Box test

#### Aggressiveness

- Pure Penetration Tests
- Optional Denial of Service attacks

#### **Attack Methods**

- Standard tools
- Scripts
- Customised tools
- Self-developed tools
- Manual attack



# **Unrecognised attacks: Intrusion Detection System Evasion**

#### **External IP Addresses**

- One IP address
- Multiple IP addresses
- DNS, Name Server Lookup (Nslookup), Newsgroups, Google, etc

#### **Documentation**

- Executive Summary (non-technical)
- Detailed report
- Secure delivery of all documentation

#### **Post-test Actions**

- Presentation "Results and Way Forward"
- Post-rectification retesting

#### The confidence of professional implementation

#### **Project Management**

#### ► The key issues

On the way to the optimal network solution, completion of the network plan is half the battle. However, just as important is the second half: professional project management that ensures the end result adheres exactly to the original design.

The implementation not only needs to be efficient and fast, but most importantly must not unnecessarily interfere with other business processes. The downtimes must be kept to a minimum during the modification or expansion of existing networks. Here careful planning is required.

#### Which advantages you should exploit

Hirschmann's™ decades of experience setting up networks optimised to specific sectors inspires the highest levels of confidence. As a manufacturer we ensure that your network provides all required functionality when complete. And as a project manager we offer you the necessary capacity for reliable implementation, on time.

This range of products and services from a single source saves you both time and costs. From the first meeting to the final acceptance of your network, you have only one point of contact: Hirschmann™. The same will also apply, if you wish, to commissioning and beyond.

You can also count on specialist support from Hirschmann during the realisation of your network. Whether specific contributions to project design and co-ordination, with tests and technical documentation – or with the assumption of overall responsibility.

We will be there to help you. So that you can concentrate on your day-today business.

#### What we do for you



- Project execution as prime contractor
- Quality assurance
- Implementation/monitoring of commissioning

#### **Acceptance**

- Physical network
- System acceptance tests
- Complete network
- Network security

#### Logistics

- Preparation of a performance specification and schedule
- Pilot or test installations
- Material planning
- Project co-ordination

#### Project implementation and monitoring

Specialist control and support with special project planning tools

#### **Documentation**

- Description of the active and passive components
- Depiction of the physical and logical network structure





#### **TRAINING**

Training at Hirschmann™: practical seminars and workshops led by experienced specialists who have been trained in adult education.

Exploit the advantage of being able to access comprehensive, up to date expertise- in our public training courses or in a specific individual training course. Onsite and in the language of your choice.

► The Key Issues

In view of the new standards that continue to emerge, and ever-shorter development cycles, up to date expertise in the network technology area is more valuable than ever. However, it is not necessary for every person involved in the process of planning and commercially assessing a modern corporate network to understand every detail. Decision expertise, for instance, requires different knowledge compared with the specialist know-how of the experts.

Specialist Know-how from a Single Source

A really good training program is therefore tailored to its users: with content to suit the target group. Content that conveys the necessary knowledge in a skilful, compact, and particular manner. From trainers, who have mastered the most modern training techniques.

### Which Advantages You Should Exploit

Whichever topics in the Hirschmann™ network technology training program interest you, you are certain to find them presented in an appropriate manner. As an introduction for new staff, as an indepth technology training, or as a workgroup with focussed practical exercises.

To address specific gaps in expertise or to train employees for your own network environment, our specialists offer individual training on-site or in one of the Hirschmann™ training centers. And so that your customers are also aware of your abilities, internationally recognized certifications from Hirschmann™ make your competence visible in the Industrial Ethernet market.

#### What we do for you

#### **Technology Training**

- · Introduction courses for beginners, sales personnel, and decision makers
- Technology training courses for network users and experts (product-indpendent)
- Security training courses
- · Workshops for network users, administrators, and experts
- · Certification training

#### **Product Training**

- Hirschmann™ network components in theory and practice
- · Introduction courses for beginners, sales personnel, and decision makers
- · Product training courses for network users and experts
- Workshops for network users, administrators, and experts
- · Certification training

#### **Customised Training**

• Please tell us your specific requirements

Ask us for the current training program!







#### ► Certification from Hirschmann™- Your Proof of Competence

- Visible technology and product expertise
- Three qualification levels for network designers and support staff







#### PRODUCT TRAINING

The extensive range of
Hirschmann switches enables
a broad spectrum of applications for both large and small
networks. Despite the simple
installation procedure, these
devices require expert selection,
commissioning, and supervision, so that resilient functionality can be achieved under
even the most extreme of
industrial conditions.

#### **Product Training Rail Family - Theory and Practice**

#### ► Target Group

System Engineers, Network Designers, and Support Technicians.

#### Prerequisites

A basic understanding of Ethernet, for example "Industrial Networking I – the technical fundamentals" (CB1) is required.

If available, the participant should bring a laptop with Ethernet connection and an operating system CD. Administrator rights are required.

#### Objectives

In a professional environment the participants receive in-depth knowledge about the OpenRail, MACH, and OCTOPUS Layer 2 functionality. This includes installation, commissioning, and supervision.

Following this one day course, the participants can make effective use of Industrial HiVision to supervise any size of Ethernet network.

# ➤ Seminar Content

#### Introduction

- Overview of Hirschmann™ products
- The Platform Concept

#### **Device Properties**

- Form factor
- Temperature ranges
- Power supplies
- Certifications

#### **Basic Settings**

- Firmware management
- Configuration management

#### **Switching**

- Port configuration
- Multicast control
- VLANs

#### Redundancy

- HIPER Ring
- Rapid Spanning Tree
- Link Aggregation



RSR

#### **Diagnostics**

- Port Mirroring
- Device status
- Event log

#### Security

- Port Security
- Authentication

#### Advanced

- DHCP Relay
- Command Line Interface

#### Languages

CP1e English CP1f French

CP1d German

CP1n Dutch

CP1p Portuguese

CP1s Spanish

#### **Duration**

2 Days

09:00 - 16:00

#### **Price**

1,100 Euro ex. VAT

#### Schedule / Location

See

www.hicomcenter.com

#### **Network Management with Industrial HiVision**



#### ► Target Group

System Engineers, Network Designers, Network Administrators, and Support Technicians.

#### Prerequisites

Basic knowledge of Ethernet is required, ideally together with product experience from the "Rail Family" (CP1) and/or "Industrial Backbone" (CP3) courses.

If available, the participant should bring a laptop with Ethernet connection and an operating system CD. Administrator rights are required.

#### Objectives

The participants learn the functions of Industrial HiVision, and reinforce this knowledge with practical exercises.

Following this one day course, the participants can make effective use of Industrial HiVision to supervise any size of Ethernet network.

#### PRODUCT TRAINING

Industrial networks need to be monitored more effectively than office networks, because they are subjected to a higher level of stress from environmental conditions and temperature fluctuations. Network management systems such as Industrial HiVision are essential today.

In this situation it is most important to check the status of the end devices and network components whilst they are still operating, and to rectify faults before system failures occur.

#### **▶** Seminar Content

#### Introduction

- Structure of Industrial HiVision
- Remote GUI
- ActiveX control

#### Installation

- Basic configuration
- File structure
- Demo Ring
- Licensing

#### **Network Supervision**

- Device appearance and supervision
- Object properties
- Status configuration
- Folder structure

#### **Network Topology**

- Topology discovery
- Topology display





#### **Integrated OPC Server**

• OPC DA

#### **Event Forwarding**

- Popup window
- Email
- SMS
- External applications

#### Logging

#### Languages

CP2e English CP2f French CP2d German CP2n Dutch CP2p Portuguese CP2s Spanish

#### **Duration**

1 Day 9:00 - 16:00

#### Price

600 € ex. VAT.

#### Schedule / Location

See

www.hicomcenter.com





#### PRODUCT TRAINING

The modular high performance Ethernet switches from the MACH and PowerMICE families are designed specifically for industrial applications: for installation in a control room, or as an office/plant floor gateway.

Although Industrial Ethernet is essentially the same as that used in the office environment, the demands are greater, particularly in the area of network resilience. The correct choice of device, together with a high level of technical competence, is therefore an important prerequisite.

#### **Industrial Backbone Components: Theory and Practice**

#### ► Target Group

System Engineers, Network Designers, and Support Technicians.

#### Prerequisites

A basic understanding of Ethernet and routing is required, for example "Industrial Networking II" (CB2). Product knowledge from the "Rail Family" (CP1) course is also recommended.

If available, the participant should bring a laptop with Ethernet connection and an operating system CD. Administrator rights are required.

#### Objectives

In a professional environment the participants receive in-depth knowledge about the MACH and PowerMICE Layer 3 functionality. This includes installation, commissioning, and supervision.

The training is part theory and part practice. The necessary knowledge about functions and deployment possibilities of the products are taught in individual theory blocks. Each block is followed by practical exercises, designed to familiarise the participants with the devices through first hand experience.

#### Languages

CP3e English CP3f French CP3d German CP3n Dutch CP3p Portuguese CP3s Spanish

#### **Duration**

2 Days 9:00 - 16:00

#### **Price**

1,100 € ex. VAT.

#### **Schedule / Location**

See

www.hicomcenter.com

# **Multicast Routing**

#### Seminar Content

#### **Hardware Overview**

- MACH4000
- PowerMICE

#### **Firmware Segmentation Overview**

- Layer 3 Enhanced
- Layer 3 Professional

#### **Router Interfaces**

- Port based
- VLAN based

- DVMRP
- PIM-DM

#### **Unicast Routing**

- Static routing
- RIP
- OSPF
- VRRP

#### **Access Control Lists**

- Filer rules
- Queue assignment

#### **Your Individual Training Program**

#### ► Target Group

Network users from all areas: Designers, Engineers, Technicians, Machine Operators, as well as management level decision makers.

#### Prerequisites

None: the training contents are customised to the specific knowledge requirements of the participants.

#### Objectives

Hirschmann's™ customised training offers you a multitude of benefits. Our experienced trainers can recognise and fill all your employees' knowledge gaps. This ensures maximum efficiency - and guarantees you an immediate return on your training investment.


The Hirschmann™ Competence Center will be pleased to prepare an individual training program for you.

#### **CUSTOMISED TRAINING**

Would you like employees to be trained on your own network? Or maybe fill certain knowledge gaps?

The solution is customised training: either at the Hirschmann™ Training Centres, or on your own premises.

Tailored service, as you would expect from a real partner.



#### Seminar Content

**Applications** 

Baselining

Commissioning

**Ethernet Fundamentals** 

**Fault Finding** 

Maintenance

Migration

**Network Auditing** 

**Network Management** 

**Network Restructuring** 

**Product Features** 

**Protocols** 

Redundancy

Routing

Security

Standards Wireless

etc.

Tell us your exact requirements!

#### Languages

- English
- German
- Other languages on request

#### **Duration**

As required

#### Price

On request

#### Schedule / Location

By individual arrangement.





Support Telephone: +49-7127-14-1527

Info Service online: www.hicomcenter.com

#### Das Hirschmann™ Trainingsprogramm

#### **Technology in Detail**

Industrial Networking I (CB1)\*

2 Days

Industrial Networking II (CB2)\*

2 Days

Network Design for Industrial Ethernet (CD)\*

1 Day

#### **Technology Workshop**

Wireless LAN (WSWL)

2 Days

#### **Products in Detail**

Rail Family: Theory and Practice (CP1)\*

2 Days

Network Management with Industrial HiVision (CP2)\*

1 Day

Backbone Devices: Theory and Practice (DP3) \*

2 Days

Network Security with EAGLE (WSS)

2 Days

WLAN Workshop with BAT54 Rail (WSB)

2 Days

Advanced Workshop with BAT54 Rail (WSWA)

1 Day

Update Rail / Backbone / HiVision (CPU) \* 2 Days

#### **Customised Training**

#### Tell us your exact requirements.

- Training for your unique network environment
- Training targeted at knowledge gaps
- On-site training

#### **Course explanation**

#### **Introduction Courses**

These courses are aimed specifically at sales personnel, people new to the topic, and anyone who must make a decisions about deploying a particular technology or product range. If you need information presented concisely, without delving into technical detail, these are the right courses for you.

#### Technology in Detail

These courses are designed for people who need in-depth knowledge about a technical subject, who need to extend their existing competence, or who need to fill knowledge gaps. The courses are product-independent, and expertise gained during these seminars can be applied to networks from any manufacturer.

#### **Products in Detail**

These courses are recommended for anyone who must design, commission, operate, or supervise a network containing Hirschmann™ products. Information is presented in detail, with a balance between product information and practical work.

#### Workshops

Our workshops are designed around the "Learning by Doing" principle. Formal presentations are kept to a minimum, and the participants are encouraged to gain experience by interacting with the products and technology.

Not sure if you or your employees need to attend a training course? Take an examination before registering. The results will highlight your strengths and weaknesses. At your request, we can design a customised training course based on the results, allowing you to focus your training resources exactly where they are required.

<sup>\*</sup> Recommended for certification

#### Registration

Date, Signature

Hirschmann™ Automation and Control GmbH
F.A.O. Mr. Nils Bücker
Stuttgarter Strasse 45-51
D-72654 Neckartenzlingen
DEUTSCHLAND

Fax + 49-7127-14-1551



#### Hirschmann™ Competence Center

Service Telephone: +49-7127-14-1527
Info Service online: www.hicomcenter.com

# Yes, I am interested in the Hirschmann™ training program

training courses:	Hirschmann™ training:	Please note:
Course abbreviation (e.g. <b>CB1)</b> Language (e.g. <b>e</b> )	☐ Please send me the training schedule.	<ul> <li>Your registration, by fax or post must be received by the</li> </ul>
Subject	☐ Please regularly send me the "InfoTrain" email newsletter, including special offers and other	Hirschmann™ Competence Centerno less than 14 days prior to
Training date(s)	events.	the training date. You will receive a registration confirmation.
Training location	☐ Please send me your "Mastering Industrial	
Price (excluding VAT)	Ethernet-Training and Certification" brochure.	<ul> <li>Please complete a speparate registration form for each</li> </ul>
	☐ Please contact us. We are interested in a customised training course on the subject of:	participant and training course.
Sender:	, ,	• Subject to the General Trading Regulations for Hirschmann™
Name		Training
Company		
Position, Department		
Street, Number		
Post / Zip Code, City, Country		
Telephone		
Email		





#### **CERTIFICATION**

With a range of made-to measure certifications, Hirschmann™ offers network experts the opportunity to make their expertise visible to everyone. Show your employer, your customers, and your competitors, that you have mastered all the important technologies and products!

"For me personally the HiSE certification has great value, because it proves my understanding of Ethernet technology. For my employer it is good advertising and an excellent sales argument, and our customers feel confident doing business with us. So everyone benefits from this challenging certification."



Frank Rappold, RW-electronic GbR. Neu-Ulm

#### The Hirschmann™ Certification Scheme

#### **Unique Proof of Competence**

#### Why a Certification?

The best form of protection against expensive downtime in a modern industrial network is the assurance of on-site specialists and external service providers qualified to quickly rectify faults, or to prevent them ever happening. Not every self-proclaimed "Expert" is up to the task.

A certification from Hirschmann™ is confirmation of genuine, up to the minute expertise.

#### Who can become certified?

Knowledge is in the heads of individuals. This is why we always certify people, and never companies. The Hirschmann $^{\text{TM}}$  certification exams are open to everyone.

Certification is especially recommend for network designers and administrators, who as employees or external sevice providers are responsible for the availability of industrial networks.

#### Which exams are required?

With the exception of the Engineer level, each certification requires the candidate to sit a multiple choice examination. These can be taken either on-line, or at a Hirschmann™ Competence Center location.

As the three qualification levels build upon each other, an Engineer must already have the corresponding Professional certification, and the Professional the relevant Specialist certification.

#### What types of certification are possible?

The Hirschmann™ Certification Scheme is divided into two distinct areas: general technology expertise, and specific product expertise, Three qualification levels are available.

The "Specialist" certificate proves solid basic knowledge, the "Professional" a deeper understaning, and the "Engineer" comprehensive expertise in the respective field. A complete overview is shown on the next page.

# Do I have to attend the training courses?

No. The Hirschmann™ training program includes several seminars which are recommended as part of your preparation for specific exams (these can be recognised by the certification logo). However, attending a training course is not a prerequisite for taking an exam. The reverse is also true.

Knowledge acquistion and proof of knowledge are independent of each other. You only need to attend training if you do not already have the knowledge.

#### Do you want to know more?

Yo can find the exact qualification requirements, together with the prerequisites for each individual certification, in our "Mastering Industrial Ethernet" brochure. Request a copy now, or download it from: www.hicomcenter.com

#### Certified

#### **Product Expertise**

#### **HiRS**

**Hirschmann Industrial Rail Specialist**For the Layer 2 functionality of Hirschman<sup>™</sup> switches.

#### **HiBS**

Hirschmann Industrial Backbone Specialist For the Layer 3 functionality of Hirschmann™ backbone products.

#### HiPP

**Hirschmann Industrial Product Professional**For the Hirschmann™ network management platform Industrial HiVision.

#### **HiSE**

Hirschmann Industrial Systems Engineer For comprehensive design and support of Industrial Ethernet applications containing Hirschmann™ products.

#### Certified

#### **Technology Expertise**

# CERTIFICATION

#### **HiNS**

**Hirschmann Industrial Network Specialist**For the operation and administration of switched networks, including fault management.

#### **HiTP**

**Hirschmann Industrial Technology Professional**For the operation and administration of routed, mission-critical networks including fault manage-

#### **HiDP**

#### Hirschmann Industrial Design Professional

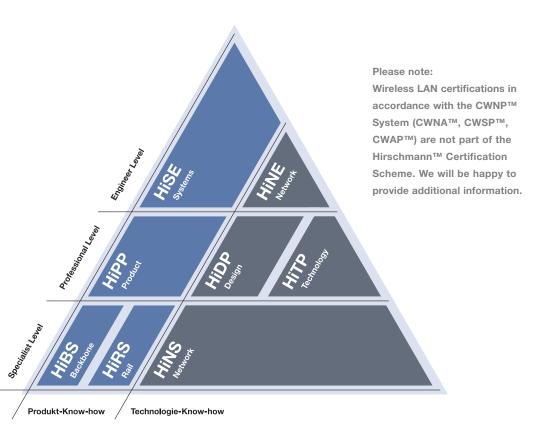
ment and fieldbus transport.

For the design and implementation of industrial networks, from cabling, through performance, to security.

#### HINE

#### Hirschmann Industrial Network Engineer

For comprehensive support of complex networks: from design and implementation through to commissioning and maintenance.







#### COMMISSIONING

The first step is generally the most difficult, but also the most important. When commissioning a network, everything should be done correctly, from professional quality preparation, to the final acceptance tests. The best way to avoid delays and their consequential expense is to exclude all possible sources of error right from the start.

The Hirschmann™ Support Team is available at any time to install and configure your network. Or select a Hirschmann™ Service Partner in your area. If you are supported by product experts, the first step becomes child's play.

More expertise for

We offer customised techno-

logy and product training.

your employees?

#### Installation and configuration to suit your needs

#### ► The key issues

Efficient commissioning of a network requires not only the correct choice of components, but also expert knowledge from the installers. Regardless of whether you rely on specially trained staff or an outside expert, you cannot afford to compromise with the operation and resilience of an application. Only first-class installation and configuration will guarantee you faultless operation from day one.

It is particularly important to avoid damage to components due to incorrect installation (e. g. ESD problems), as these will invalidate the warranty.

#### ► Which advantages you should exploit

Hirschmann™ offers you exactly the amount of expertise that you want. Our experienced experts will train your employees in their own environment, using your components – and then actively participate in the installation.

Or we can supply all components pre-assembled and configured to your requirements, meaning that your employees are not required to master configuration, programming, or network management applications themselves. This not only saves time, but also provides you with additional security. Each pre-assembled system is subjected to a thorough functionality test, eliminating faults and incompatibilities.

#### What we do for you

#### The Hirschmann™ Start Package


- Commissioning and startup phase under expert guidance
- Employee training in their own environment
- Customised support during on-site installation and configuration

#### Installation

- Complete assembly by the Hirschmann™ support team
- Pre-assembly of modular systems (e.g. MACH) under manufacturer conditions
- Avoidance of ESD damage
- Burn-in test on request
- Final system test including documentation

#### Configuration

- Implementation of IP addressing scheme
- Router configuration
- · Configuration of multicast control



- VLAN configuration
- "Plug and Play" total solutions through pre-configuration of systems
- Implementation and activation of security functions
- Final system test
- Device configurations saved on a central server

#### **Programming**

- Product Specific Modules for HiVision
- Product Specific Tag databases for HiOPC









#### **HELP DESK**

To bring your network back into operation with the minimum of delay, contact our skilled specialists at the Hirschmann™ support centre.

Here you can get the necessary telephone and email support, and can request replacement components - subject to contract - around the clock.

#### The Hirschmann™ Telephone Support Desk

#### ► The key issues

If during a failure you require immediate expert help, every minute counts. A network which must be operational 24 hours a day should ideally be covered by a trained specialist 24 hours a day.

However, no matter how valuable a reliable support service is, it must also be affordable. The use of external specialists can quickly pay for itself. A clear support quotation makes it simple to compare risks and costs. Especially if the required services are tailored exactly to your requirements.

#### ► Which advantages you should exploit

With the Hirschmann™ support desk you are on the safe side – in every respect. From the classic support desk to the 24x7 on-call service around the clock, you will receive exactly the support that you want. With competent support from our experts and with guaranteed reaction times.

You also benefit from complete control of your costs. Whether you opt to use our Ticket System, or take out an annual contract, you only pay the agreed flat rate. And in return we will deliver a solution to your problem – even if it requires comprehensive tests and detailed analysis. One call is enough.

# ► The Hirschmann<sup>™</sup> support levels

Hirschmann™ Support Desk: Telephone +49 1805 14 1538 hac--support@hirschmann.de (workdays 7.00 am -7.00 pm)

Your question or problem report **1st level support:** 

Product information and rectification of simple technical problems

Forwarding, if necessary **2nd level support:** 

Complex technical problem solutions including analysis and fault simulation

Forwarding, if necessary **3rd level support:** 

Exceptional problem solutions including simulation, measurements and programming

#### What we do for you

#### **Support Desk Tickets**

- Help desk support by telephone or e-mail
- Rapid, competent problem resolution via the Hirschmann support desk
- Where necessary, automatic forwarding to 2nd or 3rd level support
- Flat rate billing: 1st level support = 1 point,
   2nd or 3rd level support = 4 points
- Low cost ticket packages
- No charge for hardware failures during warranty period and for technical questions
- Support hours: workdays 7.00 am 7.00 pm

#### **Extended Support**

- Telephone support outside standard support hours
- Support availability according to your requirements
- Ideal safeguard during planned network changes



• Direct access to 2nd level support

#### 24x7 Support

- Round the clock telephone support
- 365 days a year
- Highest level of support for mission critical networks
- Low cost annual flat rate

#### **Support On Demand and In Demand**



HELP DESK

#### The key issues

Not every network problem can be rectified internally – even with the aid of a support desk. For this reason it is good to know that external specialists can be rapidly on hand if necessary, to rectify elusive or complex malfunctions.

It is of course even better to avoid errors in the first place. This is true not only for faulty components, but also for possible configuration errors, as well as incompatibilities between different systems.

#### Which advantages you should exploit

Hirschmann™ offers you the best of both worlds: our own specialist, flexible support team, complemented by Hirschmann™ Sales Partners in your area. One call to our help desk is enough. Within hours a specialist with wide ranging, manufacturer-independent expertise will be onsite. Or within minutes on-line: providing fault diagnostics and rectification via our remote access service.

Of course, if required our experts will provide you with support over a longer period, or even permanently on-site. Which means that your network is in the best hands, delivering the performance you expect. With the Hirschmann™ support desk you have access to a complete international service network. Our highly qualified employees and partners offer you comprehensive on-site support whenever you need it. As trouble-shooters or as external network support staff.



#### What we do for you

#### **Trouble-Shooting**

- Fault finding
- Hardware testing
- Network analysis
- Service report with complete documentation
- Provision of high-quality measuring equipment

#### Remote-Service

- Dial-in using secure ISDN or Internet connection
- Remote diagnosis of failures
- Remote configuration of manageable systems: IP addresses, SNMP, VLANs etc.
- Software updates
- Regular remote monitoring

# Analysis and optimisation of the network performance

- Measurements at the physical layer
- Evaluation of protocol traces
- Weak spot analysis
- Structural and expansion recommendations
- Long-term on-site support by specialists
- Testing of the security implementation
- Tracing possible reductions in network performance caused by incorrectly applied security rules
- Worst case simulation





#### **MAINTENANCE**

Around one third of all network failures are due to faulty hardware components. Even if hardware redundancy mechanisms are deployed, the availability of replacement parts at any time is one of the most important considerations.

Avoid unnecessary downtimes: with the Hirschmann™ hardware replacement service. In an emergency, the rapid advance hardware replacement will save you time, costs, and nerves.

#### The fastest solution for replacement hardware

#### ► The key issues

The top priority during a hardware failure is continued network operation. Redundancy and a well-equipped spare parts stock on-site can form a first line of defence. But then the issue is to restore the initial "safety net" situation as quickly as possible.

In most cases it is not possible to wait until a device is sent for repair and returned, or replaced with a new component. Only if a replacement is delivered immediately can the risk of extended redundancy operation or a shortage of spare parts be avoided. A risk that you should not take – and do not need to take.

#### ► Which advantages you should exploit

The Hirschmann™ hardware replacement service provides you with optimal security. One call and the required hardware is on its way to you, even before you send your faulty component to our service centre.

This means you can restore your spare parts stock or return to normal operation within hours. Timely response is ensured by guaranteed delivery times, which can be defined individually for each component. You do not incur any unnecessary costs. On the contrary: a tailored spare parts support contract helps you limit your stockholding to the bare minimum.



# ► A service that pays for itself:

Only a small annual fee is payable for the replacement hardware service. The fee is calculated as a percentage of the hardware price. In the case of a failure the delivery costs are included in this fee.

#### ► What we do for you

#### Same Day Dervice

- Guaranteed advance delivery of replacement hardware within a maximum of 8 hours
- Immediate shipment by courier (work days 8.00 am – 6.00 pm)
- Available for all components

#### **Next Business Day Service**

- Guaranteed advance delivery of replacement hardware by the following working day
- Available for all components

#### **Advance Hardware Replacement**

- Advance delivery of replacement hardware
- Usual delivery time: 3 working days
- Available for all components

#### **Guarantee "for life"**

#### **MAINTENANCE**

#### The key issues

Network planning also involves cost planning. But how do you calculate the risk of a hardware failure after the 24 month guarantee has expired? How do you calculate the possible costs of repairs or replacement hardware? The best way is not even to try.

Anybody who demands clearly defined costs from the start does not need to worry about surprises later. An individually extended manufacturer's guarantee makes this a reality. And if in this way the total costs become not only calculable, but also affordable, so much the better.

#### Which advantages you should exploit

With the HiComCenter guarantee Hirschmann™ offers you extremely low-cost protection for all components. For a small additional charge based on the hardware price, you will receive a full five year guarantee on every product in the Industrial Ethernet, workgroup switch, MACH and FiberINTERFACES ranges.

As an alternative, during the first 24 months following purchase you have the option to extend the guarantee for your components by one, two or three years. We can offer you this service at a very reasonable price thanks to the high quality of Hirschmann™ products. Simply ask us!

On average the lifecycle of a network is five years. Take advantage of a full hardware guarantee for this entire period. Hirschmann™ offers you two attractive options for extending the warranty of your components beyond the statutory period.

#### What we do for you

#### 5 year HiComCenter Warranty

- Full quarantee coverage beyond the statutory 2 year period
- Clearly defined long-tem costs for only a small additional charge
- Available for all new hardware

#### **Warranty Extension**

- Flexible extension of the guarantee period by 1 to 3 years
- Low cost annual fee
- Available for all hardware up until the expiry of the statutory 2 year guarantee



#### High certainty, low price:

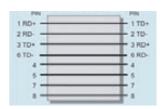
100 % defined costs for up to 5 years will only cost you a few additional percent on the hardware price. Either as a one-off payment during purchase or later as an annual fee.



#### **Industrial Ethernet Lexikon**

#### 1:1 wire cable

1:1 wire cables or straight-through cables are required for connecting Ethernet components over copper cable. In general 1:1 wire cables are required for connections between terminal devices such as SPS, HMI, etc. and network components such as hubs, switches, etc. The pin allocation for RJ45 plugs in 1:1 cables is as follows:



#### 3DES

See DES.

#### 10Base-2

Standard for data transmission of 10 Mbit/s Ethernet on thin coaxial cables (thin wire, cheapernet). Segment length max. 185 m.

#### 10Base-5

Standard for data transmission of 10 Mbit/s Ethernet on coaxial cables (thick wire, yellow cable). Segment length max. 500 m.

#### 10BASE-FL

Standard for data transmission of 10 Mbit/s Ethernet on fiber optic cables. Each connection is created with 2 fibers, in each case, one fiber for "Transmit Data" and another one for "Receive Data".

#### 10BASE-T

Standard for data transmission of 10 Mbit/s Ethernet on unshielded twisted pair cables (category 3, 4 or 5). Each connection is created with 2 wire pairs, in each case with one wire pair for "Transmit Data" and another one for "Receive Data".

#### 100BASE-FX

Standard for data transmission of 100 Mbit/s Ethernet on fiber optic cables. Each connection is created with 2 fibers, in each case, one fiber for "Transmit Data" and another one for "Receive Data".

#### 100BASE-TX

Standard for data transmission of 100 Mbit/s Ethernet on twisted pair cables (category 5). Each connection is created with 2 wire pairs, in each case with one wire pair for "Transmit Data" and another one for "Receive Data".

#### 1000BASE-LX

Standard for data transmission of 1000 Mbit/s Ethernet on fiber optic cables for a wavelength of 1300 nm. Each connection is created with 2 fibers, in each case, one fiber for "Transmit Data" and another one for "Receive Data".

#### 1000BASE-SX

Standard for data transmission of 1000 Mbit/s Ethernet on fiber optic cables for a wavelength of 850 nm. Each connection is created with 2 fibers, in each case, one fiber for "Transmit Data" and another one for "Receive Data"

#### 1000BASE-TX

Standard for data transmission of 1000 Mbit/s Ethernet on twisted pair cables (category 5e). Each connection is created with 4 wire pairs, in each case with all 4 pairs being used for "Transmit Data" and "Receive Data" simultaneously.

#### AC

#### Access Client.

Radio based communication unit, which must announce itself at the Access Point (AP). Only after successful authentication, the access client can send data to the network or receive and/or request data from the network. (Wireless LAN).

#### ACK

#### Acknowledge.

A name for a positive acknowledgment of receipt. The ACK is a part of the communication protocols and responsible for the acknowledgment of receipt of the transmission.

#### ADSL

Asymmetric Digital Subscriber Line.

Interface to Wide Area Network.

#### AES

Advanced Encryption Standard.

Encryption standard with 128-, 192- and 256-Bit-keys. This symmetrical encryption standard was developed to replace the earlier DES standard.

#### **Aging**

Process for the updating of data, especially of address tables. An address is marked as "old" after the expiry of the certain period of time and the it is deleted at the time of the next pass if it is not detected at a port once again.

#### AP

#### Access Point.

In wireless networks the access point is the bridge to the wired networks. It can be attached directly to ethernet, token ring or atm. The access point is connected with all nodes "access clients" and takes over the central functions like roaming or security. (Wireless LAN).

#### API

Application Programming Interface.

#### ARP

Address Resolution Protocol.

A protocol that asks for the relevant MAC address on the basis of an IP address. Each device manages its own dynamic ARP table. If the MAC address of a participant to whom a message is to be sent is not present in the table, the device first sends an ARP request. This message is read by all stations. The device whose IP address is contained in the request sends an ARP reply with its MAC address. The participant making the request completes his ARP table with this MAC address and is then able to transmit the message.

#### ARS

Automatic Rate Selection.

Independent choice of transmission rate by the Access Point (AP) as a function of the connecting quality (distance).

#### AUI

Attachment Unit Interface.

Designation of an Ethernet interface with a 15-pole Sub-D plug connector.

#### Autocrossing

A function that enables automatic crossing of transmission and reception lines on twisted pair interfaces. Switches that support this function can be connected to each other over a 1:1 wire cable instead of a crossover cable.

#### Autonegotiation

A protocol in Fast Ethernet with which the participant devices agree a common transmission mode before the actual data transmission (100 Mbit/s or 10 Mbit/s, full duplex or half duplex).

#### Autopolarity

A function of devices with 10BASE-T or 100BASETX interface for automatic correction of wiring errors in twisted pair cables that lead to a polarity reversal of the data signals.

#### **Autosensing**

A function that enables a device to automatically detect the data rate (10 Mbit/s or 100 Mbit/s) and to transmit and receive at this data rate.

#### Auto MDI/MDI-X

See Autocrossing.

#### Backpressure

A function that simulates a collision in half duplex operation by generating a jam signal.

#### Bandbreiten-Längen-Produkt

A characteristic size for fiber optic cables. The bandwidth length product is a factor that decides the maximum length of multimode fibers.

#### **BFOC**

Bayonet Fiber Optic Connector.

A widely used plug connector for fiber optic cables with bayonet locking. It is also called ST plug. The only plug connector that is standardized in Ethernet with a transmission speed of 10 Mbit/s. ST is a registered trademark of AT and T

#### **BGNW**

The BGNW (Benutzergruppe Netzwerke) is a German association of leading international users and manufacturers of network systems. It is a manufacturer- neutral and independent forum. The goal of this association is the advanced training and exchange of experience of the members, and the development of recommendations of networkplanning, networkinstallation and maintenance of networks.

More information: http://www.bgnw.de/

#### BGP

Border Gateway Protocol.

Interdomain routing protocol in WAN.

www.hirschmann.com



#### **Industrial Ethernet-Lexikon**

#### BLP

See Bandwidth Length Product.



#### BNC

Bayonet Neill Concelmann.

A widely used plug connector for connecting coaxial cables and transceivers as per 10BASE2; named after the developers.

#### **BootP**

Bootstrap Protokoll.

A protocol that delivers a statically allocated IP address to a device connected to the Ethernet on the basis of its MAC address.

#### **BPDU**

Bridge Protocol Data Unit.

A control frame between bridges, used by Spanning Tree.

#### Bridge

A device that works on Layer 2 of the OSI reference model and connects 2 similar networks to each other. In this connection, data packets are transferred from one subnetwork to another subnetwork through the analysis of the MAC address.

#### **Broadcast**

Term for transmitting a message to a group of unspecified receivers.

#### Browser

Term for software that enables the viewing and processing of data in the Internet. The most well-known browsers are Microsoft Internet Explorer, Netscape, Mozilla and Opera.

#### ВТ

Bit Time. Duration of a bit.

#### Burst

Term for a short-term increase in load that occurs suddenly.

#### ССК

Complentary Code Keying.

CCK is used with the 11 Mbps version of the 802.11-LAN (802.11b) and can pack several bits into a symbol. Thus a higher data transmission rate is possible.

#### **CENELEC**

Comité Européen de Normalisation Elektrotechnique (European Committee for Electrotechnical Standardization). Responsible for the harmonization of electrotechnical standards in the European Union (e.g. EN 50173, ...).

#### CHAP

Challenge Handshake Authentication. Protocol.

PPP authentication method. Passwords are transmitted after being encoded with a random number. Compare with PAP.

#### Cheapernet

See 10BASE-2.

#### CLI

- 1. Command Line Interface.
- 2. Calling Line Idendification.

#### **Collision Domain**

The CSMA/CD access process limits the runtime of a data package from one participant to another. Depending on the data rate, what results is a spatially limited network, the sotermed collision domain. The maximum diameter of collision domain is 5120 m at 10 Mbit/s (Ethernet) and 512 m at 100 Mbit/s (Fast Ethernet). The full duplex operation of a connection enables expansion over this limit value since it precludes collisions. The precondition for this is the use of bridges or switches.

#### Concentrator

See Hub.

#### cos

Class of Service.


#### **Connection Mirroring**

A function that enables the copying of data transmission between 2 ports of a switch to other ports, in order to have the data analyzed by an analyzer.

#### Cross-over-Cable

For connecting Ethernet components over copper cable, what are required are either 1:1 wire cables, or crossover cables. Crossover cables are required for direct cabling of terminal devices such as SPS, HMI, etc. or network components such as hubs, switches, etc. to each other. If the devices support autocrossing, one can also use 1:1 wire cables. Pin allocation of RJ45 plugs in a crossover cable:





#### **CRC**

Cyclic Redundancy Check.

Term for algorithms that are used for error detection and correction of bit-oriented protocols.

# CSA

www.csa.ca

Canadian Standards Association.

#### CSA-C22.2 No. 950

Canadian standard for the security of IT devices, including electrical office machines based on the IEC 950.

# CSA-C22.2 No. 142

Canadian standard for the safety of industrial control equipment, based on UL 508.

# CSA-C22.2 No. 213

Canadian standard for electrical operating equipment for explosion-endangered rooms of the Class I and II, Department 2, and Class III; based on UL 1604.

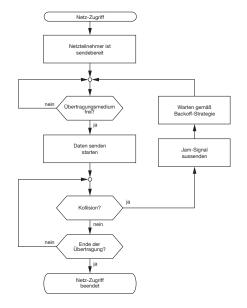
# CSMA/CD

Carrier Sense Multiple Access/Collision Detection.

Access process in Ethernet as per IEEE 802.3. A station ready to transmit checks whether the transmission medium is free (carrier sense). It then starts transmitting while simultaneously checking whether other stations (multiple access) have also started to transmit data. If 2 or more stations transmit simultaneously, there is a collision. The stations stop transmission accordingly (collision detection) and attempt transmission later on. In the CSMA/CD process, the network expansion is determined by a maximum permissible runtime of data signals on the network that depend on the data rate.

# cUL 508

US standard for the security of industrial control equipment.



# cUL 1604

US standard for electrical operating equipment for explosionendangered rooms of the Class I and II, Department 2, and Class III; based on UL 1604.

# cUL 60950

US standard for the safety of IT equipments including electrical office machines; based on IEC 950.

# **Cut Through**

Method of working of switches in which a data packet is immediately relayed further after detecting the target address. The delay time (latency time) is thereby small, but wrong packets are also transmitted onward. In this process, it is not possible to adjust the speed between the individual segments. The phenomenon is also called "On-the-Fly Switching".

# DA

Destination Address.

Target address within a data telegram.

# DBPSK

Differential Binary Phase Shift Keying

DBPSK is a modulation procedure of which is used with the DSSS transmission method according to standard 802.11 for systems with 1 Mps.



#### DCE

Data Circuit-terminating Equipment.

Term for devices that are used for network termination and to which terminal equipments such as computers, control systems and printers are connected.

#### DES

Data Encryption Standard.

Symmetric encryption algorithm. For encryption and decryption the same secret key is used. Thus every station need to know this key in order to encrypt/decrypt. DES uses a 56 bit key. 3DES consists of three separate DES cryptographic operations, each performed with a different 56 bit key. The key length of 3DES is thus 168 bit.

#### **Destination address**

Used with Ethernet, IP, etc. The "address" to which a data packet is sent.

# DeviceNet

DeviceNet incorporates CAN technology and provides a lowcost industrial network used to connect industrial devices such as limit switches, photoelectric cells, valve manifolds, motor starters, drives, and operator displays to PLCs and PCs.

# DHCP

Dynamic Host Configuration Protocol.

A protocol that temporarily allocates an IP address to Ethernet participants from an established range of IP addresses.

# Dispersion

Runtime differences in a LWL (fiber-optic cable). Through dispersion, a pulse transmitted in a fiber optic cable is extended. A distinction is made between mode, material and wave dispersion. Mode dispersion arises due to runtime difference between the individual modes. For this reason, this type of dispersion occurs only in multimode fiber optic cables. The material dispersion arises due to the wave length dependency of the refractive index. The fiber optic cable dispersion arises due to differing extension speeds in the energy transmitted in the core and in the jacket. This type of dispersion is of practical importance only for single mode fiber optic cables. The chromatic dispersion is a characteristic quantity for single mode fiber optic cables. It is the total of material and wave dispersion.

#### DNS

Domain Name System.

Term for a system which maps host names in plain text to IP addresses. The data source for the conversion are for example DNS servers or files with the designation "Hosts".

#### Domäne

Broadcast domain: Network area which can only be bordered by a router, and through which a Broadcast can freely travel. Collision domain: Network area which is bordered by a switch or router, within which collisions can occur.

#### **DQPSK**

Differential Quaternary Phase Shift Keying.

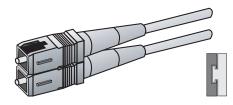
DDQPSK is a modulation procedure of which is used with the DSSS transmission method according to standard 802.11 for systems with 1 Mbit/s or 2 Mbit/s

#### DSC

Duplex Straight Connector.

A widely used plug connector for fiber optic cables.

Also see SC.



# DSL

Digital Subscriber Line.

Provides a technologie, in order to use the internet with 1,5 MBit/s (via copper lines).

# **DSSS**

Direct Sequence Spread Spectrum.

DSSS is a transmission method according to standard 802.11. The procedure changes the narrow-band by coding to a wide-band signal. In this way the entire frequency band can be used. Thus a higher data transmission rate as well as a lower susceptibility to interference is possible.

#### DTE

Data Terminal Equipment.

Term for terminal equipment such as computers, control systems and printers that are connected to a network. In German, they are also referred to as Datenendeinrichtung (DEE).

# **Dual Homing**

A term that was coined in connection with FDDI networks. Dual Homing is a technology in which a device is connected to a network through 2 independent connecting points. One connecting point is for the primary connection, the other is a standby connection. If the primary connection fails, the standby connection is automatically activated. With this technology, it is also possible to connect network segments redundantly.

# DVMRP

Distance Vector Multicast Routing. Protocol. Internetwork gateway protocol, largely based on RIP, that implements a typical dense mode IP multicast schme. DVMRP uses IGMP to exchange routing datagrams with its neighbors.

# DWDM

Dense Wavelength Division Multiplex.

# **Dynamic DNS**

Assigns always the same name also if the IP-address of one client changes. See also DNS.

# **EANTC**

European Advanced Networking Test Center.

# EGP

Exterior Gateway Protocol

Classification of routing protocols for exchanging information between routers of independent networks.

# EIA

www.eia.org

Electronic Industries Association

Electronic Industries Association American industrial association of electrical industry active in the field of standardization. Standards of the EIA are designated with RS (related EIA standard). The well-known standards include the serial interfaces RS 232 C. RS 422 and RS 485.

#### **EMC**

Electromagnetic compatibility.

In EMV, both the aspects of interference immunity as well as interference emission must be kept in mind. Electrical devices, installations and systems must have a specific immunity against normal interference effects that normally occur in the planned environment. In addition, devices should not emit any interference variables that may possibly disturb other devices in their environment.

#### ΕN

European Norm.

European standards relate to standards developed by CENELEC and CEN.

# EN 61000-4-2

EMV Part 4: Measurement and Testing Processes, Main chapter 2: Testing interference immunity to the discharge of static electricity. Details in the catalog: x kV Contact discharge / x kV Air discharge

# EN 61000-4-3

EMV Part 4: Measurement and Testing Processes, Main chapter 3: Testing interference immunity to high-frequency electromagnetic fields.

# EN 61000-4-4

EMV Part 4: Measurement and Testing Processes, Main chapter 4: Testing the Interference immunity to fast, short disturbance variables (Burst). Details in the catalog: x kV DC Power lines / x kV Data lines

# EN 61000-4-5

EMV Part 4: Measurement and Testing Processes, Main chapter 5: Testing interference immunity to surges. Details in the catalog: x kV Power supply asymmetrical (power supply)

# EN 61000-6-2

x kV Data lines

Generic standard Part 6-2: Interference immunity in industry.

# EN 50081-1

Generic Standard Interference Emission, Part 1: Residential, business and trade sectors as well as small businesses.

www.hirschmann.com



#### EN 50081-2

Generic Standard Interference Emission, Part 2: Industry.

# EN 50082-1

Generic Standard Interference Immunity, Part 1: Residential, business and trade sectors as well as small businesses.

#### EN 50082-2

Generic Standard Interference Immunity, Part 2: Industry – no longer valid since the 1.4.2002.

#### EN 55022

Product Group Standard Interference Emission for IT installations.

# EN 55024

Product Group Standard Interference Immunity for IT installations.

# EN 60950

Safety of IT installations including electrical office machines. European standard, based on the IEC 950.

# EN 60825-1

Safety Of Laser Devices, Part 1: Classification of Installations, Requirements and User Guidelines.

# EN 61131-2

Product Group Standard

Stored-Program Control Systems, Part 2: Requirements and Tests for Operating Materials.

# Encapsulation

See Tunnelling.

# Ethernet

Term for a data network that has been standardized since 1985 by the IEEE 802.3. The standard specifies the functions and the construction of the Levels 1 and 2 in accordance with the OSI reference model. Ethernet is based on the access process CSMA/CD with a variable packet length of between 64 and 1518 bytes and transmission speeds of 10 Mbit/s (4 bytes TAG field optional). The concept of Ethernet is often used as a general designation without making any distinction between the different variations (Ethernet, Fast Ethernet, etc.). In addition, the protocols of the Levels 3 and 4 are often included.

#### EtherNet/IP

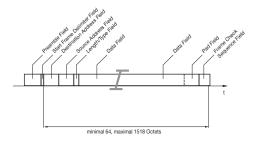
www.ab.com/networks

Ethernet/Industrial Protocol. A standard for Industrial Ethernet applications, based on TCP and UDP.

#### **Ethernet-Paket**

Term for an Ethernet data packet.

The packet size varies between 64 and 1522 bytes. It contains the destination and source address field (DA or SA) apart from the actual payload data, the TAG field as well as the length/type field.



# ESD

Electrostatic Discharge.

Term for electrostatic discharges. Electrostatic discharges can cause short and irregular disturbances in electronic devices or they may destroy electronic components.

# Fx

Independent designation of devices under DIN EN 50020 that can be used in accordance with the specifications even inside explosion-endangered areas.

# Fast-Ethernet

Term for a fast data network that was standardized in 1995 by the IEEE 802.3. Based on a transmission speed of 100 Mbit/s with a variable packet length ranging from 64 to 1518 bytes (4 bytes TAG field optional).

# FCC

www.fcc.gov

Federal Communications Commission.

A US authority established in 1934, responsible for telecommunications. It administers the frequency spectrum and allocates it over local, regional and national levels.

# FCC CFR47 Part 15

Federal Communications Commission Code of Federal Regulations.

Standard for interference emission for IT installations.

# **FCS**

# Frame Check Sequence.

Term for a bit field for data security of payload data in bitoriented protocols. The sender of a message determines a checksum according to an established algorithm, and this checksum is affixed to the end of the packet. In the receiver a checksum is also created according to the same algorithm, and this checksum is compared to the checksum received. With this process, errors in the data transmission can be detected.

#### FDB

#### Forwarding Data Base.

Forwarding Data Base. Address table of a switch for the decision at which port to transmit a frame. The table assigns MAC addresses to the port via which the respective device can be reached. The table is updated regularly (Aging).

#### FDX

See Full Duplex.

# FDDI

Fiber Distributed Data Interface.

A standard for data networks, that covers the Layers 1 and 2 of the OSI reference model. FDDI is originally based on a double ring topology with fiber optic cables as the transmission medium.

# Fiber optic

In contrast to electrical transmission cable technology in which twisted pair cables are used for data transmission, glass or plastic is used as a transmission medium for optical transmission technology. Fiber optic cables come in the form of multimode and single-mode fibers (monomode fibers).

# **Firewall**

Term for protective measures that partitions off a LAN from another network, for example the Internet.

# Flow Control

A function that in case of overload at an output port, dumps packets at the input port or signals connected devices to stop transmission. The signal to stop transmission is sent in half duplex operation by simulating a collision or, in full duplex, by sending special "Pause" packets.

#### FM 3611

US standard for electrical operating equipment for explosionendangered rooms of the Classes I and II, Department 2, and Class III

#### FM 3810

US standard for the Safety of Process Control Equipment.

#### Frame Relay

Modified version of the X.25 protocol used in WANs.

#### FTP

File Transfer Protocol.

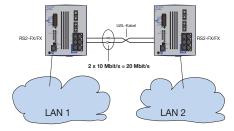
A protocol on Layer 5 of the OSI reference model for the transportation of files.

#### FTTD

Fiber To The Desk.

# **Full Duplex**

A mode of operation in which a device can simultaneously transmit and receive data. If a transmission path is operated in full duplex in Ethernet, the CSMA/CD bus access process does not apply and network diameter then depends solely on the performance limits of the transmission and reception components used.



# F/O

Fiber Optics.

# GARP

 $\label{eq:Generic Attribute Registration Protocol.}$ 

Term for a protocol family that is used for exchanging parameters between switches and Layer 2 of the OSI reference model. At present there are the protocols GMRP and GVRP.

# Gateway

A device that operates above the Layer 2 of the OSI reference model and converts protocols. At Layer 3, these devices are generally designated as routers.



#### **GBIC**

Gigabit interface converter. See SFP.

# Gbps

Gigabit per second

# **Gigabit-Ethernet**

Term for an extremely fast data network that has been standardized by the IEEE 802.3 in 1999. Based on a transmission speed of 1000 Mbit/s with a variable packet length of 64 to 1518 bytes (4 bytes TAG field optional).

### GL

Germanischer Lloyd.

A company for the classification of seagoing ships, established 1867 in Hamburg.

### **GMRP**

GARP Multicast Registration Protocol

A protocol standardized as per IEEE 802.1p that enables participants to log-on and log-off to/from multicast groups dynamically. Switches that support GMRP only switch multicasts to those ports at which participants of the respective multicast groups are registered.

# **GVRP**

GARP VLAN Registration Protocol

A protocol that can use switches to exchange information on VLANs. If a VLAN is installed on a switch, the switch sends this information to all the other switches in the network. In addition, the port at which the information was received can also be made a participant of this VLAN.

# Halbduplex

See Half Duplex.

# Half Duplex

A mode of operation in which a device can either send or receive data at any given point in time. In half duplex, collision detection is active in Ethernet. Network expansion is limited by the runtime delay of the devices and transmission media.

# HASH

Checksum, securing the integrity of information.

#### **HCS**

A name for a fiber optic cable, the optical core of which is made of silica glass and whose optical jacket is made of a special patented plastic layer (HCS is a registered trademark of Spectran Specialty Optics).

#### **HDX**

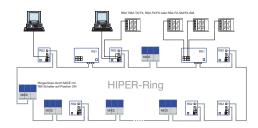
See Half Duplex.

#### Header

Term for that part of a data packet that is located before the payload data and contains data such as addresses, packet numbers. etc.

#### HIPER-Ring

Term for a redundancy process based on the construction of ring-shaped network structures. In rings of these types, network components that support the HIPER-Ring are connected to each other over their backbone or ring ports. A redundancy manager carries out monitoring of the ring and prevents circulating telegrams.



# HiRRP

Hirschmann industrial Router Redundancy Protocot.

Allows you switch two routers in parallel. If one of the routers fails, the remaining router completely takes over the tasks of the other one.

# нмі

Human Machine Interface.

Devices for operating and observing machines and equipment.

# Hops

Term for the routers that a data packet may pass through on its way through a network. The number of hops within a connection does not indicate anything about the quality of the connection. Thus for example a connection with eight hops may be faster than a connection with five or six hops.

#### **HSRP**

Hot Standby Routing Protocol.

A protocol for controlling redundant routers.

#### HTML

Hypertext Markup Language.

A format for displaying websites.

HyperText Transfer Protocol.

A protocol used by browsers and web-servers for transmitting websites.

#### **HTTPS**

HyperText Transfer Protocol Secure.

HTTP Secure. Paketwise encrypted HTTP communication.

### Hub

A device that works on Layer 1 of the OSI reference model and that regenerates incoming signals before distributing the same to all the other ports. Synonym: star coupler or repeater.

# **ICMP**

Internet Control Message Protocol.

A protocol that is used to signal failures and errors during transmission of IP packets. An extremely well-known command of this protocol is the "ping" command.

# חו

**ID**entifier

# IDA

www.ida-group.org

Interface for Distributed Automation

A standard in the field of Industrial Ethernet developed by a group of companies using TCP and UDP.

# ΙE

Industrial Ethernet.

Term for Ethernet in automation technology. The enhanced requirements concern the accessibility and the security of the network and the environmental conditions to which Ethernet components are exposed.

# IEC

International Electrotechnical Commission.

A commission set up in 1906 for the standardization of electrical components and modules.

#### IEC 60068-2-6

Environmental tests Part 2: Fc test, sine-shaped vibrations.

#### IEC 60068-2-27

Environmental tests Part 2: Ea test, shock.

#### IEC 60068-2-32

Environmental tests Part 2: Ed test, free fall.

#### IEEE

www.ieee.org

Institute of Electrical and Electronics Engineers. An association of technicians and engineers having their headquarters in the USA that develops de facto standards, particularly in the field of data communication.

# **IEEE 802.3**

A committee of the Institute of Electrical and Electronics Engineers, that lays down standards for LANs.

# **IETF**

www.ietf.org

Internet Engineering Task Force

A group that consists of several technical persons interested in the Internet, responsible for technical questions.

# **IFG**

Inter Frame Gap.

A measure for the minimum distance between 2 data packets.

# **IGMP**

Internet Group Management Protocol.

Term for a Layer 3 protocol that communicates the association of participants and routers to multicast groups to the adjacent routers.

# **IGMP Snooping**

Internet Group Management Protocol Snooping.

A function in which switches investigate IGMP packets and allocate membership of a participant to a multicast group to the respective port. Thereby muliticasts can also be switched specifically to those segments in which the participants of a group are located.

# IGP

Interior Gateway Protocol.

Classification of routing protocols for exchanging information between routers within an independent network. The protocols used include IGRP, RIP and OSPF.

www.hirschmann.com



#### **IGRP**

Interior Gateway Routing Protocol.

Routing protocol developed by Cisco.

# ΙP

Internet Protocol.

A protocol on Layer 3 of the OSI reference model. It is used for the connectionless transportation of data over several networks. Each telegram is allocated a clear IP address. The telegrams may arrive at the receiving end in a sequence different to the one in which they were sent. TCP is responsible for assembly in the correct sequence.

#### IP-Adresse

The address of a participant on Layer 3 of the OSI reference model. In Version 4, an IP address consists of 4 bytes separated from each other by decimal points. These 4 bytes indicate the address for the network (Net ID) and the address area of the terminal devices (Host ID). The entire address range is classified into classes from A to E in accordance with the number of network addresses and host addresses, the number of host addresses becoming increasingly smaller from A to E. Since IP addresses must be unique on the Internet, the network addresses are managed by a central organization. The allocation of host addresses is done by the administrator of the respective local network. In order to split-up local networks into smaller subnetworks that are easier to manage, part of the host addresses is used. The network address is thereby increased with a subnetwork component. This extension is done using a subnetwork mask. The subnetwork mask marks all the bits of an IP address that identify the network and subnetwork. A device that wants to transmit, compares its IP address with the IP address of the receiver. If the addresses do not match within the framework of the network mask, it means that the receiver is in a different network. In such case the message is sent to a gateway or a router.

I O Ne				Net ID - 14 bits	Hos	t ID - 16 bits		
Ι	I	0		Net ID - 21 bits		Host ID - 8 bits		
I	I	I	0	Multicast Gro	oup ID - 28 bits			
I	I	Ι	I	reserved for fut	ure use	- 28 bits		

Klasse	Adressbereich
Α	1.0.0.0 to 126.255.255.255
В	128.0.0.0 to 191.255.255.255
С	192.0.0.0 to 223.255.255.255
D	224.0.0.0 to 239.255.255.255
Е	240.0.0.0 to 255.255.255.255

#### **IPsec**

Internet Protocol Security.

Standard, which uses encryption to verify the authenticity of the sender and ensure the confidentiality and integrity of the data in IP. Layer 3 VPNs connections are configured with IPSec (using 3DES for instance).

#### IPv4

Internet Protocol Version 4.

The IPv4 has an address length of 4 bytes. Also see IP.

#### Pv6

Internet Protocol Version 6.

The IPv6 has an address length of 16 bytes. In addition, it is also differentiated by the structure of the header and the division of the networks into address types rather than classes.

# IPX

Internet Packet Exchange.

Term for a protocol by Novell that creates connections to Internet protocols.

# SDN

Integrated **S**ervices **D**igital **N**etwork. WAN communication protocol.

# ISO

www.iso.org

International Standards Organisation

An umbrella organization of national standardization committees that is also a member of the Deutsches Institut für Normung (DIN, German Standards Institute). More than 200 technical committees (TC) make up the various bodies of the ISO. The TCs may be subdivided if so required into subcommittees (SC). The SCs in turn may be split up into working groups (WG) and special task groups.

#### ISP

Internet Service Provider.

# IT

Information Technology.

# ITU-T

www.itu.int

International Telecommunications Union-Telecommunication Standardization committee with its head office in Geneva.

# Jabber

Term for an Ethernet packet with more than 1522 bytes.

# Jitter

Term for the oscillation of signal edge in time.

### kbps

kilobit per second (kbit/s)

# L2TP

Layer 2 Tunneling Protocol.

Zum Aufbau eines VPNTunnels auf Schicht 2. Siehe auch IPsec.

# LACP

 $\label{link-Aggregation-Control-Protocol.} \textbf{L} \textbf{ink-Aggregation-Control-Protocol.}$ 

# LAN

Local Area Network.

Term for local network which is typically no bigger than 10 km in diameter.

# **Latency Time**

Term for the time difference between the receipt and the relaying of data. As a rule, the latency time is measured between the last bit received and first bit sent out.

# LAP

Link Access Protocol.

# LED

Light Emitting Diode.

An electronic component that emits light.

# **Link Aggregation**

Term for a function that combines up to 4 ports with the same transmission speed to one virtual port. The result is redundancy in the case of failure of a connection. Also called trunking.

#### Long Haul

Term for optical transceivers with a very high link budget that is used in connection with single-mode fibers.

#### LSB

Last Significant Bit.

Low-value bit within a bit sequence (Ethernet)

#### LWL

See Fiber Optic Cable.

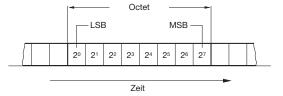
#### LX

Long Wavelength (Gbit-Ethernet).

# MAC

Media Access Control.

Term for a sublayer of Layer 2 of the OSI reference model. It controls access to the transmission medium. In this sublayer, processes may be used in which either several equally authorized participants are competing for access (for example CSMA/CA or CSMA/CD) or in which no collisions occurs, for example such as token ring.



# MAC-Adresse

The address of a participant on Layer 2 of the OSI reference model.

# MAN

Metropolitan Area Network

Term for a network within a city that connects various LANs to each other.



#### MAP

Manufacturing Automation Protocol

A protocol developed in the early 1980s on the initiative of General Motors. However in view of its complexity, it was hardly used commercially.

# MAU

Medium Attachment Unit

A coupling module between an Ethernet terminal device and the transmission medium. As a rule the terminal device is connected to an AUI interface. Also see Transceiver.

#### Mbps

Megabit per second (Mbit/s)

# MD5

Message Digest 5

See also Hash-Algorithm.

# MDI

 $\textbf{M} e dium \ \textbf{D} e pendent \ \textbf{Interface}$ 

Term for the physical (electrical, optical) and mechanical interface of a device for connection to the transmission medium.

# MDI-X

MDI-Crossover

Term for a MDI interface with crossed connected signal lines.

# MDI/MDI-X

See Autocrossing.

# MIB

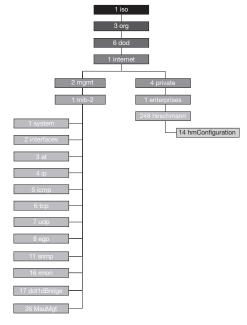
Management Information Base

A database for objects and functions which help network management systems manage individual objects using Simple Network Management Protocolb (SNMP).

# MII

Media Independent Interface

Term for an interface as per the OSI reference model between the Physical Layer (1) and the Data Link Layer (2).



# mini-GBIC

Mini gigabit interface converter, see also SFP.

# Media Converter

A device that operates on Layer 1 of the OSI reference model and converts signals between various media. For example optical signals into electrical signals.

# MLPPP

Multi Link PPP. See also PPP.

# Monomode Fiber

See Single-mode Fiber and Fiber Optic Cable.



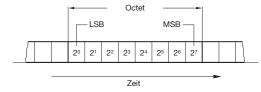
# MPLS

Multiprotocol Label Switching. Layer-3-Protokoll.

# MSB

Most Significant Bit

The most significant bit within a bit sequence. (Ethernet)



# **MTBF**

Mean Time Between Failure.

Probability factor that indicates after how much time an error may be expected.

#### **MTRJ**

A widely used small sized plug connector for fiber optic cables.

#### MTTR

Max Time To Repair.

### Multicast

Term for transmission of a message to a group of specific receivers. It is possible to contact this group using only one address.

# **Multicast Filtering**

Term for processes that enable a switch to relay multicasts in a targeted manner.

# Multimode Fiber

Multimode fibers are fiber optic cables that are distinguished through core diameters of comparable size. The typical core diameter for step-index fiber optic cables is 100  $\mu$ m for glass fibers, 200  $\mu$ m for PCS/HCS fibers and 980  $\mu$ m for POF fibers. The graded index fibers on the other hand have a typical core diameter 50 or 62.5  $\mu$ m. Because of this relatively large core diameter, the light in multimode fibers spreads over several paths and modes.

The distance that can be covered by a multimode fiber depends on several factors: the characteristics of the fiber, the link budgets and the attenuation due to plug connectors, splices and other components.

For example: A 62.5/125  $\mu$ m fiber with an attenuation of 1 dB/km and a bandwidth of 500 MHz x km should transmit data packets over Fast Ethernet using light with a wavelength of 1300 nm. The link budget is 11 dB. A reserve of 3 dB should be taken into account. The attenuation of the plug connectors should be ignored.

#### Attenuation:

Lmax = (Link Budget Reserve)/fiber attenuation

Lmax = (11 dB-3 dB)/1 dB/km

Lmax = 8 km

#### Bandwidth length product

Lmax = Bandwidth/Signal bandwidth

Lmax = (500 km x MHz)/125 MHz

Lmax = 4 km

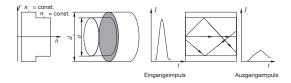
In this example, the maximum distance to be covered is 4 km.

# Signal bandwidths:

Ethernet = 10 MHz, Fast Ethernet

= 125 MHz and Gigabit Ethernet

= 1.25 GHz



# Multiplexer

Term for devices or function units that combine several channels of low capacity into one channel of high capacity.

# Multiport

A bridge that connects not only 2 but several LANs together. In Ethernet LANs, multiport bridges are also designated as switches.

# NAT

Network Address Translation.

Term for a protocol that is defined in RFC 1631 and RFC 1918.

# NAT-T

# NAT-Traversal.

If there is a NAT-Gateway inbetween two IPsec end points IPsec does not work, as the IP-addresses of the end points are also encrypted. NAT-T solves this problem. NAT-T is enable automatically during the handshake if required (and supported).



#### **NetBEUI**

NetBIOS Extended User Interface.

Enhanced version of the NetBIOS protocol used by network operating systems such as LAN Manager, LAN Server, Windows for Workgroups, and Windows NT.

Near End Cross Talk.

A form of crosstalk in which signals of participants that a relocated on the same side of a twisted pair cable get superimposed.

### NIC

Network Interface Card.

Term for PC insertion cards that enable connection to an Ethernet network.

### **Network Nodes**

Term for network elements such as hubs, switches and routers on which different data transmission paths run together.

# **Network Management**

A general concept for the management, configuration and monitoring of network nodes and the devices connected the same. The tasks of a network management system may be subdivided into error management, configuration management, safety management and performance management. To do this, the network management agent communicates with the network management station using the network management protocol SNMP.

# Netzmaske

The network mask marks all bits in an IP address for identifying the network and the subnetwork. Also see IP address.

ir-Auresse 01011010.110100000000010011.01011010 Netzmaske ->Subnetz

<u>Dezimale Darstellung</u> IP-Adresse

149.218.19.90 Netzmaske 255.255.255.0 ->Subnetz 149.218.19.0

Verfügbarer Adressbereich

149.218.19.1 bis 149.218.19.254 Teilnehmeradressen

Broadcast-Adresse 149.218.19.255

# NMS

Network Management System.

See Network Management.

#### Node

Term for a participant in a network.

#### NRZ

No Return to Zero.

Term for a coding process in which the electrical signals do not go back to zero even when there is a sequence of several logical ones.

#### NRZI

No Return to Zero, Invert on Ones.

Term for a coding process with inverted NRZ signals.

Non-Volatile RAM

RAM that retains its contents when a unit is powered off.

#### ODVA

ODVA (Open Device Vendor Association) is the organization that manages the DeviceNet and EtherNet/IP network technology and standards in addition to promoting their worldwide adoption in industrial automation.

# OID

Object Identification.

# OLE

Object Link and Embedding.

Term for a central architecture principle in Windows.

# On-the-Fly-Switching

Working method of switches, see Cut Through.

# OPC

www.opcfoundation.org

OLE for Process Control

Interface for Windows applications for data exchange concerning process data and status information.

# osi

Open Systems Interconnection.

An international standardization program that has been instituted by the ISO and the ITU. The objective is to lay down standards for data networks that ensure the compatibility of devices made by various manufacturers.



#### **OSI-Referenzmodell**

Also termed ISO/OSI reference model

This model is divided into 7 Layers that describe the communication of open, distributed systems. The individual layers form a group, that are independent of each other, but each describes an area that is relevant for data transmission and processing. The layers are termed the Physical Layer (1), the Data Link Layer (2), Network Layer (3), the Transport Layer (4), the Session Layer (5), the Presentation Layer (6) and the Application Layer (7).

7	Application Layer		Gateway
6	Presentation Layer		
5	Session Layer		
4	Transport Layer		
3	Network Layer		Router
2	Data Link Layer	2b Logical Link Control  2a Medium Access Control	LLC Level Bridge MAC Level Bridge
1	Physical Layer		Sternkoppler, Repeater

# OSPF

Open Shortest Path First.

Term for a routing protocol. OSPF uses information given by the routers over the topology of the network in order to find the shortest path between the routers. The precondition for this is that each router creates a routing table in which the current topology of the network is fully displayed. Since each router immediately communicates changes in the topology to the adjacent routers, the routing tables in the routers get constantly updated. The advantage of OSPF over RIP consists in the speed and the better distribution of load.

# OUI

Original Unique Identifier.

Term for the first 3 bytes of the MAC address.

# PAP

Password Authentication Protocol. PPP authentication method. Passwords are transmitted unencoded. PAP is based on user names.

# **Paket Size**

See Ethernet-Paket.

# Patch Field

Term for a patching distribution frame.

#### **Patch Cable**

Term for cables that are used for connecting Ethernet component within a room (19" rack, control cabinet, etc.). Patch cables are mostly used in connection with patch panels.

#### Parallel Detection

Part of the Autonegotiation function. This allows a device to configure itself correctly when attached to another device which does not support auto-negotiation. A port detects the line speed using FLP or NLP, and configures itself for 100 Mbps or 10 Mbps. For duplex mode, HDX is always used.

#### PCF

Term for a fiber optic cable, the optical core of which is made of silicon glass with an optical jacket consisting of a polymer layer.

# PD

Powered Device.

Defines the end device (like a IP telephone) in the draft IEEE P802.3af standard (DTE Power via MDI) which defines how to support power over twisted pair cabel over Ethernet.

# PDU

Protocol Data Unit.

Term for a data packet assembled on a layer of the OSI reference model that is relayed to the layer below it over a Service Access Point (SAP).

# PHY

Physical sublayer.

Physical level/component (at layer 1b).

# Ping

Packet Internet Groper.

A program for testing connections between 2 IP addresses.

# Private/Public Key

In asymmetrical encryption algorithms, two keys are used: a Private Key and a Public Key. The public key is made available by the future recipient of the data to those who will later send encrypted data to him/her. The recipient is the only one who has the private key. It is used to decrypt the received data.

# PLC

Programmable Logic Control.

Stored-program control systems.



#### POE

Power over Ethernet.

# POF

Plastic Optical Fiber.

Term for a fiber optic cable, the optical core and jacket of which is made of plastic. POF fibers have a typical core diameter of 0.98 mm.

# POL

Power over LAN.

#### Port

General term for an interface to devices for transmission of data and control information in the transmission and reception direction.

# **Port Mirroring**

A function that enables the copying of incoming and outgoing data at one port of a switch to another port, in order to be analyzed there with an analyzer for example.

# Port Security

A function that offers protection against unauthorized access to the network. Switches that support this function offer the possibility of setting, for each port, the terminal device from which data can be transmitted or received. The checks are carried out on the basis of the MAC addresses of the devices connected. If the device is connected to a port, the MAC address of which is not registered, this port can be automatically switched off.

# **Port Trunking**

See Link Aggregation.

# PPP

 ${\color{red}\textbf{P}oint-to-Point-Protocol}.$ 

A protocol of the TCP/IP family for serial data transfer over dial-up connections such as the telephone. This is used for connecting computers that are not permanently connected over LANs to the Internet.

# **PPPoE**

Point-to-Point-Protocol over Ethernet.

# pps

packets per second.

Measurement unit for the switching speed.

#### PPTP

Point-to-Point Tunneling Protocol.

#### Prioritization

In a prioritized data transmission, data packets are switched on the basis of the defined criteria. The tagging of such packets is done at Layer 2 of the OSI reference models in the TAG field and at Layer 3 in the TOS field.

### **Private Key**

Siehe Private/Public Key.

#### Private/Public Key

In asymmetrical encryption algorithms two keys are used: a Private Key and a Public Key. The public key is made available by the future recipient of the data to those who will later send encrypted data to him/her. The recipient is the only one who has the private key. It is used to decrypt the received data.

# PROFInet

www.profibus.org

A concept that defines the communication from the field level to the conducting level with the integration of profibus and Ethernet as well as a model for company-wide engineering.

# PSE

Power Sourcing Equipment.

# PSU

Power Supply Unit.

See also PS.

# PTP

Precision Time Protocol.

Protocol for time synchronisation acc. to IEEE 1588, with a precision of less than 1  $\mu s. \label{eq:protocol}$ 

# Public Key

See also Private/Public Key

# QoS

Quality of Service.

Term for a range of factors that have an effect on the quality of a network. These factors include network breakdown times, delay times, stability of connections and many more. For QoS, there is a series of different definitions.



#### **RADIUS**

Remote Authentication Dial In User Service.

A RADIUS Server authenticates a client, who registers for access with a name and password. The password is transmitted encoded.

#### RΔM

Random Access Memory.

Term for a volatile memory.

#### RARP

Reverse Address Resolution Protocol.

A protocol that delivers statically allocated IP addresses to a MAC address.

# RAS

Remote Access System.

# **Redundancy Manager**

Term for a switch or hub in a HIPER-Ring that monitors the ring and in case of an interruption in the ring structure, activates the connection that has been switched off upto that point. After the interruption has been removed, the redundancy manager again switches this connection off. The ring is thereby physically switched off, but from the point of view of communication, it is interrupted.

# RFC xxx

 $\label{eq:Request} \textbf{R} \textbf{e} \textbf{q} \textbf{uest for Comments}.$ 

An abbreviation that was coined within the context of the Internet. It is closely linked to the publication of Internet standard.

# RIP

Routing Information Protocol.

A protocol for the cyclic exchange of routing tables between routers within independent networks per broadcast. RIP is one of the oldest, easiest and most widely used routing protocols. The successor of RIP is the more complex OSPF.

# RJ45

A widely used plug connector in telephone technology and in LANs. It is also known as the Western plug with 8 poles.



#### **RMON**

Remote Monitoring. A protocol for network management.

RMON defines new classes of data that relate to and can be recorded on the lower layers of the OSI reference model.

The data are then transmitted to a network management station using Simple Network Management Protocol (SNMP).

#### **RMON 2**

Remote Monitoring. A protocol for network management. RMON 2 is an extension of RMON and extends to higher layers of the OSI reference model.

#### Router

A device that works at Layer 3 of the OSI reference model and connects different segments of the network to each other, or splits-up networks into subnetworks. A router transmits only data packets to other segments that are sent to its own MAC addresses. The router then sends the data packets onward on the basis of routing tables. In other words, the transmitting participant must know that the receiver is not located in the same network segment. The transmitting station obtains this information from the IP address of the recipient. Routing tables are either given as fixed tables or are given by the router itself using routing protocols.

# Routing

A function of Layer 3 of the OSI reference model. A distinction is made between dynamic and static routing. In dynamic routing, routers calculate rules and parameters for path selection through the network. This information is written to routing tables and exchanged using routing protocols between routers. This ensures that the path selection is adapted to the current topology and load distribution of network. In dynamic routing, each telegram is individually routed. As a result, telegrams may arrive at the receiving end in a sequence different to the one in which they were sent. In static routing, the paths for data transmission between the transmitters and receivers is fixed and a specific bandwidth is reserved for each connection. As a result, data packets take the same path between two terminal devices. It is therefore not possible to respond automatically to changes in the topology or in the case of overloads of connections. Since all changes in the network structure are entered into the routers by hand, routers do not have to support any routing protocols in this process. While dynamic routing supports the transmission of data in an optimized manner, in static routing, the transmission of data, speech and video are equally supported.



# **Routing-Protokoll**

Term for protocols that routers use during dynamic routing in order to exchange information over connected networks amongst each other. This information is stored in routing tables in the routers.

#### RS 232 C

Recommended Standard 232 C.

A widely used serial interface for data transmission with data rates of up to 20 kbit/s and over distances up to 15 m. This interface was standardized by the EIA in 1969 as standard no. 232 in Version C. It is also often referred to as RS 232.

#### RS 422

Recommended Standard 422.

A serial interface for data transmission in full duplex operation. This interface was standardized in the 70s by the EIA as standard no. 422.

# RS 485

Recommended Standard 485.

A serial interface for data transmission in full duplex operation.

This interface was standardized in the 70s by the EIA as standard no. 422

# **RSVP**

Resource reSerVation Protocol

A protocol that reserves resources for applications over the Internet. After a path has been established from the sender to the receiver, all the routers participating in this path are notified via RSVP that they should reserve specific resources for this connection.

# RTCP

Realtime Transport Control Protocol.

# RTP

Realtime Protocol.

A protocol that supports real-time applications such as video conferencing on the Internet. In this protocol, additional information such as the nature of the payload data transmitted (speech, video, etc.) or the time of generation of the payload data is transmitted.

#### Rx

Abkürzung für Receiver

Term for the connection to a port at which data is received.

#### SA

Source Address.

Source address within a data telegram.

# SAN

Storage Area Network.

Network for connecting servers and storage sub-systems, such as disks, RAID and Tape Systems. Mostly based on Fibre Channel

#### SAP

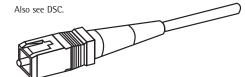
Service Access Point.

Term for the interface between two layers of the OSI reference model where a layer that is placed at a higher level makes use of services in the layer below.

# sc

Straight Connector.

A widely used plug connector for fiber optic cables.



# SCADA

Supervisor Control And Data Acquisition.

Term for systems for control and visualization of processes. SCADA systems are based on Windows operating systems as a rule.

# SDH

Synchronous Digital Hierarchy.

A European standard that defines several standards of transmission rates and transmission forms for optical fibers (fiber optic cable).

# SFD

Start Frame Delimiter.

Part of an Ethernet telegram.

### SFP

Small form-factor pluggable.

A transceiver for 1 Gbps networks that converts serial electric signals to serial optical signals and vice versa. See also GBIC.

#### SHA-1

Secure Hash Algorithm 1

See also Hash.

#### Shared Network

Term for an Ethernet network in which participants share the available bandwidth. In these networks, the CSMA/CD process controls the access of the participants to the transmission medium.

# Single-mode Fiber

A single-mode fiber is a fiber optic cable that is characterized by its extremely small core diameter (max.  $10~\mu m$ ). As a result, in this fiber, the light after the cutoff waveline can only get extended along one path – one mode. The distance that is to be covered by a single-mode fiber depends on several factors: the characteristic data of the fiber, the link budget as well as the attenuation to plug connectors, splices and other components.

# Example:

A 9/125  $\mu$ m fiber with an attenuation (A) of 0.3 dB/km should transmit a wavelength of 1550 nm of Fast Ethernet data packets. The link budget is 29 dB. A reserve of 3 dB is taken into account. The attenuation of the plug connector is to be ignored.

# Attenuation:

Lmax = (Link Budget-Reserve)/Fiber attenuation

Lmax = (29 dB-3 dB) /0.3 dB/km

Lmax = 86.6 km

In this example, the maximum distance to be covered is 86.6 km.

# Signal bandwidths:

Ethernet = 10 MHz
Fast Ethernet = 125 MHz and
Gigabit Ethernet = 1.25 GHz

#### SLA

Service Level Agreement.

#### SLIP

Serial Line Internet Protocol.

A protocol for serial data transfer over dialup connections such as the telephone. It is used for connecting computers that are not networked permanently over LANs to the Internet. In comparison to the more recent PPP, SLIP has the disadvantage that erroneous data is not recognized.

#### **SMON**

Switch Monitoring.

#### SMTP

Simple Mail Transfer Protocol.

Term for a protocol for sending e-mail messages.

#### SNAP

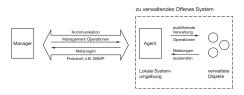
Subnetwork Access Protocol.

# SNMF

S imple Network M anagement Protocol

A protocol for network management. SNMP defines commands for the reading and writing of information, status and error messages as well as providing a structured model. This model consists of agents with their respective Management Information Base (MIB) and a Manager. The Manager is a program that runs on a network management station. Agents are mostly located within devices such as switches, routers and terminal devices that support the SNMP. The task of the agents consists in collecting and preparing data in the MIB. These data is requested at regular intervals by the Manager and displayed on the network management station. The devices are configured, for example, with the data that the Manager writes to the MIBs in question. In urgent cases, the agent can also send messages (traps) directly to the Manager.





#### SNTP

Simple Network Time Protocol. Protocol for time synchronisation, based on NTP, with a precision of 1 to 50 ms.

For higher precision PTP (Precision Time Protocol acc. to IEEE 1588) is used.

# **SOHO**

Small Office Home Office.

Network solutions and access technol-ogies to the Internet for small offices and offices at home that are not directly connected to large company networks.

# **Spanning-Tree**

Term for a protocol that is used in Ethernet networks for path determination. It is specified as standard IEEE 802.1 D. The spanning tree algorithm prevents the circulation of data packets in a LAN with several possible paths by switching-off individual connections or ports. In addition it determines the optimum path if there are several alternatives. If a path fails due to the fault or interruption, an alternative connection is searched for using the spanning tree protocol. The reconfiguration of a network of this type may takes 30-90 seconds.

# SPS

 $S peicher programmier bare\ Steuerung$ 

# SQE

Signal Quality Error.

Transmission sent by a transceiver back to the LAN controller (processor) to let the controller know whether the collision circuitry is functional. Also called heart-beat.

# SSH

Secure SHell.

Allows an encrypted communication via unsecured networks with authentication of the communication partners, integrity and confidentially of the exchanged data.

# Star Coupler.

See Hub.

#### ST

A widely used plug connector for fiber optic cable with bayonet locking. It is also known as BFOC plug. It is standardized as the only plug connector for Ethernet (10 Mbit/s). ST is a registered trademark of AT and T.

#### Store-and-Forward

A method of working for switches in which a data packets is first read-in completely and checked for errors before the switch relays the same. This process enables the connection of segments with differing transmission rates.

### STP

Shielded Twisted Pair.

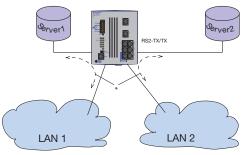
See Twisted Pair-Kabel.

#### Subnetmask

Network mask or subnet mask. The network mask marks all the bits of an IP address for the identification of the network and the subnetwork. Also see IP address.

# Switch

A device that works on Layer 2 of the OSI reference model. In contrast to hubs, switches analyze the incoming data packets and only relay them to ports at which the receiver is registered. Exceptions from such targeted switching are multicasts and broadcasts that are sent to all ports. The transmission of data packages can be done at several ports simultaneously and in full duplex operation. Thus switches optimize the available bandwidth of the LAN. Recently, Layer 3 and Layer 4 switches have been brought out, that have additionally implemented the partial function of these layers.



\* Übertragung gleichzeitig möglich

# **Switched Network**

Term for an Ethernet network that is made up of switches.

# **Switching Hub**

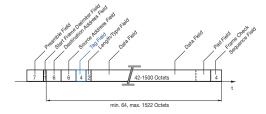
See Hub.

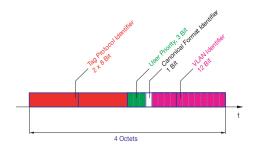
#### SX

Short Wavelenth (Gigabit-Ethernet).

#### **TAG-Feld**

An optional field in the Ethernet telegram that contains information about the priority and associated VLAN of the payload data.





# тсо

Total Cost of Ownership.

# TCP

Transport Control Protocol.

A connection-oriented protocol at Layer 4 of the OSI reference model. It enables a full duplex point-to-point connection and extends the Internet protocol below it by functions for data security and connection control.

# TCP/IP

Transmission Control Protocol/Internet Protocol.

Most widely used protocol family from layer 3 upwards.

Standardized by the IETF. Protocols included in this family are:
Layer 3: IP

Layer 4: TCP, UDP

Layer 5: TFTP, SMTP, FTP, ...

Layer 5 contains layers 5 to 7 of the OSI model.

#### Telnet

An emulation program based on TCP/IP that executes processes or uses programs on a different device. The system resources of the other device are used. This distinguishes Telnet from FTP for example, which only searches for file systems.

#### **TFTP**

Trivial File Transfer Protocol.

A protocol based on Layer 5 of the OSI reference model and uses UDP for fast and uncomplicated transmission of files.

TFTP is considerably quicker than FTP.

### **Thick Wire**

See 10BASE-5.

### Thin Wire

See 10BASE-2.

# TIA

Telecommunications Industry Association.
Standardization body.

# Topologie

A description of the type of line routing. The essential basic forms are line topology, tree topology, ring topology and star topology.

# TOS

Type Of Service.

A field in the Internet protocol for prioritizing data.

# TP

See Twisted Pair Cable.

# Transceiver

- 1. General term for a transmission/ reception component.
- 2. Term for media converter within the Rail family. In addition there are plug-on transceivers for fiber optic cables, twisted pair and coax cables. These transceivers are provided with power supply over the 15-pole AUI interface by the terminal device connected.



#### **Transmission Rate**

Term for the speed at which data is transmitted. For Ethernet: 10, 100, 1000 and 10000 Mbit/s.

#### Trap

Term for the signaling of error signals to a network management station.

#### Trunking

See Link Aggregation.

#### TTL

Time To Live.

A field in the header of the Internet protocol that indicates for how long the packet is valid.

#### **Tunnelling**

Term for the packaging of data in data packets of another protocol that operates on the same Layer of the OSI reference model. This process is also termed encapsulation.

# Twisted

Term for 2 wires that are isolated from each other but are twisted together. A distinction is made in this connection between Unscreened (UTP) and Screened Twisted Pair cables (STP).

# Тx

Abbreviation for transmitter.

Term for the connection to a port to which data is sent.

# UDP

User Datagram Protocol

A connectionless protocol at Layer 4 of the OSI reference model. In contrast to the Transport Control Protocol (TCP), UDP does not have any functions for data security and connection control. As a result it is considerably faster and more suitable for real-time applications such as speech and video transmissions as well as for the transmission of short messages that can be repeated in case of error.

#### UL

www.ul.com

Underwriters Laboratories.

Independent institution in the USA that lays down and executes safety tests for products.

### Unicast

Term for sending a message to a specific receiver.

### **UPS**

Uninterruptable Power Supply. See USV.

#### URL

Universal Resource Locator.

A standardized scheme for access to hypertext documents and other services through a browser.

#### USB

Universal Serial Bus.

Term for a serial bus for connection of modems, mice, keyboards, printers and other peripheral devices. A maximum of 127 devices can be connected to the bus. The cable length between two devices must not exceed 5 m.

# UTP

Unshielded Twisted Pair.
See Twisted Pair Cable.

# Vollduplex

See Full Duplex.

# **VLAN**

Virtual LAN

Term for LANs that are logically configured independently of their real physical topology. A distinction is made between static and dynamic VLANs. In static VLANs, the ports of a switch are permanently allocated to one or more VLANs. A subnetwork is therefore made up of a list of port numbers. In the case of dynamic VLANs, the subnetworks are made up of MAC or IP addresses that are maintained in a database. The ports of the switches are automatically configured on the basis of this database. VLANs are intended for making groups of participants who can only communicate with each other in accordance with predefined rules. A further application of VLANs is the delimitation of broadcasts.



#### **VPN**

Virtual Private Network.

Virtual private networks are used in connection with public networks for secure data transmission, consequently the entire data traffic is transmitted in encoded form.

#### **VRRP**

Virtual Redundant Router Protocol.

A protocol for the control of redundant routers.

#### WAN

Wide Area Network.

Term for private or public networks that frequently connect several LANs or MANs together.

# WDM

Wavelength Division Multiplex.

# WEP

Wired Equivalent Privacy.

WEP is a coding procedure in Wireless LANs according to 802.11 for the protection of the transferred data.

# Web Interface

Term for the interface of a device that enables access to device data over browsers.

# WFQ

Weighted Fair  $\mathbf{Q}$ ueuing.

A process with which queues in a switch are processed when the data is prioritized. This process ensures that all the queues are serviced on the basis of the bandwidths that are allocated to the queues.

# WiFi

Wireless Fidelity.

WiFi is a certifying of Wireless LANs (WLAN) according to standard 802.11which is accomplished by the WECA (Wireless Ethernet Compatibility Alliance). With this certifying interoperability of the wireless LAN products are confirmed. http://www.wi fi.net

#### WLAN

Wireless LAN.

Wireless data transmission in local networks. Acc. IEEE 802.11, .15, .16 (Bluetooth).

#### **WWDM**

With WWDM-system (Wide Wavelength Division Multiplex) networks with limited fiber can increase channel capacity of the fiber by between two locations. A optically multiplexes some single mode optical signals into one composite optical signal. Using the same fiber optic pair, multiple point-to-point applications can be satisfied. This greatly reduces the cost of intalling more fiber.

#### www

World Wide Web.

Term for an application in the Internet that enables access to database information through hyperlinks. There are software programs called browsers to view and further process data.

# X.25

Data Packet Control Protokoll, used for example by Datex-P.

# XML

Extended Markup Language.

# Yellow Cable

See 10BASE-5.

# **Index by Order Number**

Order No.	Туре	Page	Туре	Order No.	Page
934 445-001	EM12S OCTOPUS	161	943 434-006	RS20-1600M2M2SDAPHH04.0.	67
934 450-021	EF12M OCTOPUS	163	943 434-007	RS20-0400T1T1SDAEHH04.0.	50
934 451-021	EF12L OCTOPUS	162	943 434-008	RS20-0400T1T1SDAPHH04.0.	51
934 451-521	EF12LW OCTOPUS	163	943 434-009	RS20-0400M2T1SDAEHH04.0.	52
934 498-001	EF12RJ45 OCTOPUS	162	943 434-010	RS20-0400M2T1SDAPHH04.0.	52
934 578-001	EM12S 001L0200 OCTOPUS	161	943 434-011	RS20-0400S2T1SDAEHH04.0.	55
943 009-101	MS4128-L2P	88	943 434-013	RS20-0400S2S2SDAEHH04.0.	54
943 009-201	MS4128-L3E	89	943 434-014	RS20-0400S2S2SDAPHH04.0.	55
943 009-301	MS4128-L3P	89	943 434-017	RS20-0800M4M4SDAEHH04.0.	60
943 010-001	MM4-4TX/SFP	107	943 434-018	RS20-0800M4M4SDAPHH04.0.	61
943 011-301	EAGLE mGuard VPN TX/TX	133	943 434-019	RS20-0800S2S2SDAEHH04.0.	59
943 011-302	EAGLE mGuard VPN TX/MM SC	134	943 434-020	RS20-0800S2S2SDAPHH04.0.	60
943 011-303	EAGLE mGuard VPN TX/SM SC	134	943 434-021	RS20-0800T1T1SDAEHH04.0.	56
943 011-304	EAGLE mGuard VPN TX/LH SC	134	943 434-022	RS20-0800T1T1SDAPHH04.0.	57
943 011-305	EAGLE mGuard VPN MM SC/TX	134	943 434-023	RS20-1600T1T1SDAEHH04.0.	64
943 011-306	EAGLE mGuard VPN MM SC/MM SC	135	943 434-024	RS20-1600T1T1SDAPHH04.0.	65
	EAGLE mGuard VPN MM SC/SM SC				
943 011-307		135	943 434-025	RS20-1600M2T1SDAEHH04.0.	65
943 011-308	EAGLE mGuard VPN MM SC/LH SC	135	943 434-026	RS20-1600M2T1SDAPHH04.0.	66
943 011-311	EAGLE mGuard TX/TX	130	943 434-027	RS20-1600S2S2SDAEHH04.0.	67
943 011-312	EAGLE mGuard TX/MM SC	131	943 434-028	RS20-1600S2S2SDAPHH04.0.	68
943 011-313	EAGLE mGuard TX/SM SC	131	943 434-029	RS30-0802T1T1SDAEHH04.0.	73
943 011-314	EAGLE mGuard TX/LH SC	131	943 434-030	RS30-0802T1T1SDAPHH04.0.	74
943 011-315	EAGLE mGuard MM SC/TX	131	943 434-031	RS30-0802O6O6SDAEHH04.0.	74
943 011-316	EAGLE mGuard MM SC/MM SC	132	943 434-032	RS30-0802O6O6SDAPHH04.0.	75
943 011-317	EAGLE mGuard MM SC/SM SC	132	943 434-033	RS30-1602T1T1SDAEHH04.0.	76
943 011-318	EAGLE mGuard MM SC/LH SC	132	943 434-034	RS30-1602T1T1SDAPHH04.0.	77
943 014-001	M-SFP-SX/LC	215	943 434-035	RS30-1602O6O6SDAEHH04.0.	77
943 015-001	M-SFP-LX/LC	214	943 434-036	RS30-1602O6O6SDAPHH04.0.	78
943 042-001	M-SFP-LH/LC	215	943 434-037	RS30-2402T1T1SDAEHH04.0.	79
943 049-001	M-SFP-LH+/LC	215	943 434-038	RS30-2402T1T1SDAPHH04.0.	80
943 056-111	BAT-ANT-TNC-B-D-085-01	144	943 434-039	RS30-2402O6O6SDAEHH04.0.	80
943 117-001	MM3-4TX1-RT	121	943 434-040	RS30-2402O6O6SDAPHH04.0.	81
943 117-002	MM3-2FXM2/2TX1-RT	121	943 434-041	RS20-2400T1T1SDAEHH04.0.	69
943 117-003	MM3-2FXS2/2TX1-RT	121	943 434-042	RS20-2400T1T1SDAPHH04.0.	70
943 117-004	MM3-2FLM4/2TX1-RT	120	943 434-043	RS20-2400M2M2SDAEHH04.0.	70
943 156-025	Industrial HiVision - OE, 25 Nodes	198	943 434-044	RS20-2400M2M2SDAPHH04.0.	71
943 156-050	Industrial HiVision - OE, 50 Nodes	199	943 434-045	RS20-2400S2S2SDAEHH04.0.	71
943 156-100	Industrial HiVision - OE, 100 Nodes	199	943 434-046	RS20-2400S2S2SDAPHH04.0.	72
943 156-250	Industrial HiVision - OE, 250 Nodes	200	943 434-047	RS20-1600T1T1SDAUHH	28
943 156-500	Industrial HiVision - OE, 500 Nodes	200	943 434-048	RS20-1600M2M2SDAUHH	29
943 160-025	Upgrade - Industrial HiVision - OE, 25 Nodes	201	943 434-053	RS20-1600S2S2SDAUHH	29
943 160-050	Upgrade - OE, 50 Nodes	202	943 434-061	RS20-0400T1T1SDABHH04.0.	51
943 160-100	Nodes	202	943 434-062	RS20-0400M2M2SDABHH04.0.	54
943 160-250	Upgrade - OE, 250 Nodes	203	943 434-063	RS20-0800T1T1SDABHH04.0.	61
943 160-500	Upgrade - OE, 500 Nodes	203	943 471-300	HiVision PC Based Enterprise	206
943 221-001	SPIDER 4TX/1FX	40	943 471-305	HiVision PC Based Enterprise-Update	207
943 221-101	SPIDER 4TX/1FX EEC	40	943 471-350	HiVision PC Based Industrial Line	204
943 222-001	Modem-Cable	223	943 471-355	HiVision PC Based Industrial Line-Update	205
943 271-001	ACA21-USB	221	943 471-400	HiVision HPUX Enterprise	210
943 271-002	ACA21-USB EEC	222	943 471-405	HiVision HPUX Enterprise-Update	211
943 301-001	Terminal-Cable	223	943 471-450	HiVision HPUX Industrial Line	208
943 376-001	SPIDER 8TX	41	943 471-455	HiVision HPUX Industrial Line-Update	209
943 376-201	SPIDER 8TX EEC	41	943 622-001	MM4-2TX/SFP	106
943 411-100	GBIC SX	194	943 639-002	RH1-TP	18
943 411-200	GBIC LX	194	943 658-002	RT2-TX/FX	19
943 426-001	Wall Mounting Device for Mini Transceivers	225	943 658-032	RT2-TX/FX-SM	19
	<del>-</del>				
943 434-001	RS20-0400M2M2SDAEHH04.0.	53	943 662-003	RPS 30	217
943 434-002	RS20-0400M2M2SDAPHH04.0.	53	943 662-080	RPS 80 EEC	217
943 434-003	RS20-0800M2M2SDAEHH04.0.	58	943 662-120	RPS 120 EEC	218
943 434-004	RS20-0800M2M2SDAPHH04.0.	58	943 686-003	RS2-TX	22
943 434-005	RS20-1600M2M2SDAEHH04.0.	66	943 701-002	RH1-CX+ (NAVY)	18

# **Index by Order Number**

Order No.	Туре	Page	Туре	Order No.	Page
943 718-101	MM2-2FXM2	111	943 886-501	PowerLION-XM-C130	195
943 720-101	MM2-2FXM3/2TX1	112	943 886-901	XENPAK-10G-LR	195
943 721-101	MM2-4FXM3	111	943 890-001	SPIDER 1TX/1FX	38
943 722-101	MM2-4TX1	109	943 891-001	SPIDER 1TX/1FX-SM	39
943 722-151	MM2-4TX1-EEC	110	943 892-001	OCTOPUS 5TX EEC	159
943 732-003	RS2-5TX	24	943 896-001	M-SFP-SX/LC EEC	216
943 732-103	RS2-5TX/FX	25	943 897-001	M-SFP-LX/LC EEC	215
943 732-103	MB-2T	104	943 898-001	M-SFP-LH/LC EEC	216
943 751-001	ACA11	220	943 899-001	SPIDER 3TX-TAP	39
943 751-001	ACA11-EEC	220	943 999-001	OCTOPUS Terminal-Cable	224
	MM3-4FLM4				
943 760-101		112	943 903 380	BAT-ANT-N-14G	146
943 761-151	MM3-2FXM2/2TX1-EEC	118	943 903 421	BAT-ANT-N-6ABG	147
943 762-101	MM3-2FXS2/2TX1	113	943 903-301	BAT-ANT-8A	143
943 762-151	MM3-2FXS2/2TX1-EEC	113	943 903-310	BAT-ANT-TNC-8b/g DS	145
943 763-101	MM3-1FXL2/3TX1	114	943 903-320	BAT-ANT-N-12A	145
943 764-101	MM3-4FXM2	114	943 903-330	BAT-ANT-TNC-10A DS	145
943 766-002	19" DIN Rail Adapter	225	943 903-340	BAT-ANT-N-23/9A	146
943 771-001	RS2-3TX/2FX EEC	22	943 903-350	BAT-CLB-7-N	148
943 772-001	RS2-3TX/2FX-SM EEC	23	943 903-360	BAT-Pigtail	149
943 773-001	RS2-4TX/1FX EEC	23	943 903-370	BAT Surge Arrestor	148
943 774-001	RS2-4TX/1FX-SM EEC	24	943 903-371	BAT Surge Arrestor f-f	148
943 819-001	RS2-4TX EEC	23	943 903-372	BAT Surge Arrestor m-f	149
943 824-002	SPIDER 5TX	41	943 903-401	BAT-ANT-8G	143
943 824-102	SPIDER 5TX EEC	41	943 903-411	BAT-ANT-TNC-B-D-085-02	144
943 835-101	MM3-4FXM4	118	943 903-501	BAT-CLB-7-TNC	148
943 836-101	MM3-4FXS2	117	943 903-512	BAT-CLB-2-TNC	149
943 837-101	MM3-2FXM4/2TX1	117	943 903-513	BAT-CLB-2-N	149
943 838-101	MM3-1FXS2/3TX1	115	943 911-101	MACH4002-48G-L2P	174
943 838-151	MM3-1FXS2/3TX1-EEC	116	943 911-201	MACH4002-48G-L3E	175
943 839-101	MM3-1FXM2/3TX1	115	943 911-301	MACH4002-48G-L3P	175
943 840-101	MM3-2AUI	119	943 912-001	OCTOPUS 16M	154
943 841-101	MM3-4TX5	119	943 912-002	OCTOPUS 16M-2FX	155
943 841-101	MM3-4TX5	160	943 913-001	ACA21-M12	222
943 842-101	MM2-2FXP4	123	943 913-002	ACA21-M12 EEC	222
943 843-101	MM3-4FXP4	124	943 914-001	SPIDER 4TX/1FX-ST EEC	40
943 859-101	MACH4002 48+4G-L2P	178	943 915-101	MACH4002-24G+3X-L2P	172
943 859-201	MACH4002 48+4G-L3E	177	943 915-201	MACH4002-24G+3X-L3E	173
943 859-301	MACH4002 48+4G-L3P	179	943 915-301	MACH4002-24G+3X-L3P	173
943 863-001	M4-8TP-RJ45	180	943 916-101	MACH4002 24G-L2P	170
943 864-001	M4-FAST 8-SFP	181	943 916-201	MACH4002 24G-L3E	171
943 865-001	M-FAST SFP-MM/LC	212	943 916-301	MACH4002 24G-L3P	171
943 866-001	M-FAST SFP-SM/LC	212	943 917-001	M-XFP SR/LC	181
943 867-001	M-FAST SFP-SM+/LC	213	943 919-001	M-XFP LR/LC	181
943 868-001	M-FAST SFP-LH/LC	213	943 920-001	M-XFP ER/LC	180
	M4-AIR				
943 869-001	M4-S-AC/DC 300W	182	943 921-001	M-XFP ZR/LC	180
943 870-001			943 922-001	M4-POWERCABLE	183
943 871-001	M4-S-24VDC 300W	182	943 923-001	OCTOPUS 24M 2EV	157
943 872-001	M4-S-48VDC 300W	83	943 923-002	OCTOPUS 24M-2FX	158
943 873-001	M4-FAST 8TP-RJ45-PoE	180	943 926-001	BAT54-Rail	138
943 874-001	M4-POWER	183	943 926-002	BAT54-Rail - FCC	139
943 875-001	M4-P-AC/DC 300 W	183	943 926-501	BAT54-Rail Client	139
943 876-001	M4-P-24VDC 300 W	183	943 926-502	BAT54-Rail Client – FCC	140
943 877-001	M4-P-48VDC 300 W	182	943 927-001	SPIDER 1TX/1FX EEC	39
943 878-101	MACH4002 48G+3X-L2P	176	943 928-001	SPIDER 1TX/1FX-SM EEC	39
943 878-201	MACH4002 48G+3X-L3E	177	943 929-101	MM3-1FXS2/1FXM2/2TX1	116
943 878-301	MACH4002 48G+3X-L3P	177	943 931-001	OCTOPUS 8M	152
943 879-001	M4-GIGA 8-SFP	181	943 936-001	RJ45 Dust-Cover (50 pcs.)	225
943 880-001	SPIDER 4TX/1FX-SM EEC	40	943 942-001	SFP Dust-Cover (25 pcs.)	225
943 886-001	PowerLION-24 TP	193	943 944-001	OCTOPUS M12-MiniPower Adaptor	224
943 886-201	PowerLION-XM-10G	194	943 951-001	M4-RACKMOUNT-50mm	183
	PowerLION-XM-C30	194	943 951-101	M4-RACKMOUNT	184

# **Index by Order Number**

Order No.	Туре	Page	Туре	Order No.	Page
943 951-101	M4-RACKMOUNT	184	943-945-001	M-FAST SFP-MM/LC- EEC	213
943 952-001	RPS60/48V EEC	218	943-946-001	M-FAST SFP-SM/LC-EEC	212
943 955-001	MM3-4TX1-RT-EEC	121	943-947-001	M-FAST SFP-SM+/LC-EEC	212
943 955-002	MM3-2FXM2/2TX1-RT-EEC	122	943-948-001	M-FAST SFP-LH/LC-EEC	213
943 955-003	MM3-2FXS2/2TX1-RT-EEC	122		MMMMMMMMMMMMMMMMMMMMMMMMMMMMMMMMMMMMMM	
943 957-001	SPIDER II 8TX	42		TTTTTTTTTTTTTTTTTTTTUG9HPHH04.0.	166
943 958-001	SPIDER II 8TX EEC	43		MMMMMMMMMMMMMMMMMMMMMMMMMMMMMMMMMMMMMM	
943 958-111	SPIDER II 8TX/1FX EEC	43		TTTTTTTTTTTTTTTTTTTTUG9HPHH04.0.	167
943 958-121	SPIDER II 8TX/1FX-ST EEC	43	MM20-Z6Z6Z6		109
943 958-131	SPIDER II 8TX/1FX-SM EEC	43	MM22-T1T1T1	T1SAHH	108
943 958-211	SPIDER II 8TX/2FX EEC	44	MS20-0800SA	AEHH04.0.	92
943 958-221	SPIDER II 8TX/2FX-ST EEC	44	MS20-0800SA		93
943 958-231	SPIDER II 8TX/2FX-SM EEC	44	MS20-1600SA	AEHH04.0.	94
943 959-001	BAT54-F X2 FCC	142	MS20-1600SA	APHH04.0.	95
943 959-011	BAT54-F FCC	142	MS20-2400SA	AEHH04.0.	96
943 959-101	BAT54-F X2	142	MS20-2400SA	APHH04.0.	97
943 959-111	BAT54-F	141	MS30-0802SA	AEHH04.0.	98
943 960-001	OCTOPUS 16M-8PoE	156	MS30-0802SA	APHH04.0.	99
943 960-101	OCTOPUS 16M-8PoE-2FX	156	MS30-1602SA	AEHH04.0.	100
943 962-002	SPIDER II Giga 5T EEC	44	MS30-1602SA	APHH04.0.	101
943 963-002	SPIDER II Giga 5T/2S EEC	45	MS30-2402SA	AEHH04.0.	102
943 966-001	BAT54-F, Pole mounting set	149	MS30-2402SA	APHH04.0.	103
943 967-001	OCTOPUS 8M-8PoE	153	RS20-0800M2	M2SDABHH04.0.	59
943 967-101	OCTOPUS 8M-6PoE	153	RS20-0800M2	M2SDAUHH	27
943 969-001	MACH102-8TP	188	RS20-0800M2	T1SDAEHH04.0.	57
943 969-101	MACH102-8TP-R	189	RS20-0800S2S	S2SDAUHH	27
943 969-201	MACH102-8TP-F	189	RS20-0800T1T	1SDAUHH	26
943 969-301	MACH102-8TP-FR	189	RS20-0900MM	IM2SDAEHH04.0	62
943 969-401	MACH102-24TP-F	189	RS20-0900VVI	M2SDAEHH04.0.	63
943 969-501	MACH102-24TP-FR	190	RS20-2400M2	M2SDAUHH	31
943 970-001	M1-8TP-RJ45	192	RS20-2400S2S	S2SDAUHH	31
943 970-101	M1-8MM-SC	192	RS20-2400T1T	1SDAUHH	30
943 970-201	M1-8SM-SC	192	RS30-0802O60	D6SDAUHH	33
943 970-301	M1-8SFP	191	RS30-0802OO	ZZSDAEHH04.0.	75
943 973-001	ACA11-mini DIN EEC	221	RS30-0802T1T	1SDAUHH	32
943 979-001	RPS90/48V HV	219	RS30-1602O60	D6SDAUHH	35
943 980-001	RPS90/48V LV	219	RS30-1602T1T	1SDAUHH	34
943 983-001	OCTOPUS 8M Train	153	RS30-2402O60	D6SDAUHH	37
943 984-001	OCTOPUS 16M Train	155	RS30-2402T1T	1SDAUHH	36
943 985-001	OCTOPUS 24M Train	158	RSR20-0800M	2M2T1UK9HPHH04.0.	85
943 987-001	EAGLE 20 TX/TX	128	RSR20-0800T	T1T1UK9HPHH04.0.	84
943 987-002	EAGLE 20 TX/MM	129	RSR20-0900M	MM2T1UK9HPHH04.0.	85
943 987-003	EAGLE 20 TX/SM	129	RSR30-0603C	CO7T1UK9HPHH04.0.	85
943 987-004	EAGLE 20 MM/TX	129	RSR30-0703O	OO6T1UK9HPHH04.0.	85
943 987-005	EAGLE 20 MM/MM	129			

# **Index by Type**

Туре	Order No.	Page	Туре	Order No.	Page
19" DIN Rail Adapter	943 766-002	225	EM12S 001L0200 OCTOPUS	934 578-001	161
ACA11	943 751-001	220	EM12S OCTOPUS	934 445-001	161
ACA11-EEC	943 751-002	221	GBIC LX	943 411-200	194
ACA11-M12 (EEC)		221	GBIC SX	943 411-100	194
ACA11-mini DIN EEC	943 973-001	221	HiVision HPUX Enterprise	943 471-400	210
ACA21-M12	943 913-001	222	HiVision HPUX Enterprise-Update	943 471-405	211
ACA21-M12 EEC	943 913-002	222	HiVision HPUX Industrial Line	943 471-450	208
ACA21-USB	943 271-001	221	HiVision HPUX Industrial Line-Update	943 471-455	209
ACA21-USB EEC	943 271-002	222	HiVision PC Based Enterprise	943 471-300	206
BAT Surge Arrestor	943 903-370	148	HiVision PC Based Enterprise-Update	943 471-305	207
BAT Surge Arrestor f-f	943 903-371	148	HiVision PC Based Industrial Line	943 471-350	204
BAT Surge Arrestor m-f	943 903-372	149	HiVision PC Based Industrial Line-Update	943 471-355	205
BAT-ANT-8A	943 903-301	143	Industrial HiVision – OE, 50 Nodes	943 156-050	199
BAT-ANT-8G	943 903-401	143	Industrial HiVision – OE, 100 Nodes	943 156-100	199
BAT-ANT-N-12A	943 903-401	145	Industrial HiVision – OE, 250 Nodes		200
		145	Industrial HiVision – OE, 250 Nodes	943 156-250	
BAT-ANT-N-09/04	943 903 380		,	943 156-500	200
BAT-ANT-N-23/9A	943 903-340	146	Industrial HiVision – Operator Edition, 25 Nodes	943 156-025	198
BAT-ANT-N-6ABG	943 903 421	147	M-FAST SFP-LH/LC	943 868-001	213
BAT-ANT-TNC-10A DS	943 903-330	145	M-FAST SFP-LH/LC-EEC	943-948-001	213
BAT-ANT-TNC-8b/g DS	943 903-310	145	M-FAST SFP-MM/LC	943 865-001	212
BAT-ANT-TNC-B-D-085-01	943 056-111	144	M-FAST SFP-MM/LC- EEC	943-945-001	213
BAT-ANT-TNC-B-D-085-02	943 903-411	144	M-FAST SFP-SM+/LC	943 867-001	213
BAT-CLB-2-N	943 903-513	149	M-FAST SFP-SM+/LC-EEC	943-947-001	212
BAT-CLB-2-TNC	943 903-512	149	M-FAST SFP-SM/LC	943 866-001	212
BAT-CLB-7-N	943 903-350	148	M-FAST SFP-SM/LC-EEC	943-946-001	212
BAT-CLB-7-TNC	943 903-501	148	M-SFP-LH+/LC	943 049-001	215
BAT-Pigtail	943 903-360	149	M-SFP-LH/LC	943 042-001	215
BAT54-F	943 959-111	141	M-SFP-LH/LC EEC	943 898-001	216
BAT54-F FCC	943 959-011	142	M-SFP-LX/LC	943 015-001	214
BAT54-F X2	943 959-101	142	M-SFP-LX/LC EEC	943 897-001	215
BAT54-F X2 FCC	943 959-001	142	M-SFP-SX/LC	943 014-001	215
BAT54-F, Pole mounting set	943 966-001	149	M-SFP-SX/LC EEC	943 896-001	216
BAT54-Rail	943 926-001	138	M-XFP ER/LC	943 920-001	180
BAT54-Rail – FCC	943 926-002	139	M-XFP LR/LC	943 919-001	181
BAT54-Rail Client	943 926-501	139	M-XFP SR/LC	943 917-001	181
BAT54-Rail Client - FCC	943 926-502	140	M-XFP ZR/LC	943 921-001	180
EAGLE 20 MM/MM	943 987-005	129	M1-8MM-SC	943 970-101	192
EAGLE 20 MM/TX	943 987-004	129	M1-8SFP	943 970-301	191
EAGLE 20 TX/MM	943 987-002	129	M1-8SM-SC	943 970-201	192
EAGLE 20 TX/SM	943 987-003	129	M1-8TP-RJ45	943 970-001	192
EAGLE 20 TX/TX	943 987-001	128	M4-8TP-RJ45	943 863-001	180
EAGLE mGuard MM SC/LH SC	943 011-318	132	M4-AIR	943 869-001	182
EAGLE mGuard MM SC/MM SC	943 011-316	132	M4-FAST 8-SFP	943 864-001	181
EAGLE mGuard MM SC/SM SC	943 011-317	132	M4-FAST 8TP-RJ45-PoE	943 873-001	180
EAGLE mGuard MM SC/TX	943 011-315	131	M4-GIGA 8-SFP	943 879-001	181
EAGLE mGuard TX/LH SC	943 011-314	131	M4-P-24VDC 300W	943 876-001	183
EAGLE mGuard TX/MM SC	943 011-312	131	M4-P-48VDC 300W	943 877-001	182
EAGLE mGuard TX/SM SC	943 011-313	131	M4-P-AC/DC 300W	943 875-001	183
EAGLE mGuard TX/TX	943 011-311	130	M4-POWER	943 874-001	183
EAGLE mGuard VPN MM SC/LH SC	943 011-308	135	M4-POWERCABLE	943 922-001	183
EAGLE mGuard VPN MM SC/MM SC	943 011-306	135	M4-RACKMOUNT	943 951-101	184
EAGLE mGuard VPN MM SC/SM SC	943 011-307	135	M4-RACKMOUNT-50mm	943 951-001	183
EAGLE mGuard VPN MM SC/TX	943 011-305	134	M4-S-24VDC 300W	943 871-001	182
EAGLE mGuard VPN TX/LH SC	943 011-304	134	M4-S-48VDC 300W	943 872-001	183
EAGLE mGuard VPN TX/MM SC	943 011-302	134	M4-S-AC/DC 300W	943 870-001	182
EAGLE mGuard VPN TX/SM SC	943 011-303	134	MACH102-24TP-F	943 969-401	189
EAGLE INGUARD VFN TX/SW 3C					
	943 011-301	133	MACH102-24TP-FR	943 969-501	190
EF12L OCTOPUS	934 451-021	162	MACH102-8TP	943 969-001	188
EF12LW OCTOPUS	934 451-521	163	MACH102-8TP-F	943 969-201	189
EF12M OCTOPUS	934 450-021	163	MACH102-8TP-FR	943 969-301	189
EF12RJ45 OCTOPUS	934 498-001	162	MACH102-8TP-R	943 969-101	189

# **Index by Type**

Order No. Type		Page	Type Order No.		Page
MACH4002 24G-L2P	943 916-101	170	MS30-0802SAAEHH04.0.		98
MACH4002 24G-L3E	943 916-201	171	MS30-0802SAAPHH04.0.		99
MACH4002 24G-L3P	943 916-301	171	MS30-1602SAAEHH04.0.		100
MACH4002 48+4G-L2P	943 859-101	178	MS30-1602SAAPHH04.0.		101
MACH4002 48+4G-L3E	943 859-201	177	MS30-2402SAAEHH04.0.		102
MACH4002 48+4G-L3P	943 859-301	179	MS30-2402SAAPHH04.0.		103
MACH4002 48G+3X-L2P	943 878-101	176	MS4128-L2P	943 009-101	88
MACH4002 48G+3X-L3E	943 878-201	177	MS4128-L3E	943 009-201	89
MACH4002 48G+3X-L3P	943 878-301	177	MS4128-L3P	943 009-301	89
MACH4002-24G+3X-L2P	943 915-101	172	OCTOPUS 16M	943 912-001	154
MACH4002-24G+3X-L3E	943 915-201	173	OCTOPUS 16M Train	943 984-001	155
MACH4002-24G+3X-L3P	943 915-301	173	OCTOPUS 16M-2FX	943 912-002	155
MACH4002-48G-L2P	943 911-101	174	OCTOPUS 16M-8PoE	943 960-001	156
MACH4002-48G-L3E	943 911-201	175	OCTOPUS 16M-8PoE-2FX	943 960-101	156
MACH4002-48G-L3P	943 911-301	175	OCTOPUS 24M	943 923-001	157
MAR1020-99MMUG9HPHH04.0.		167	OCTOPUS 24M Train	943 985-001	158
MAR1020-99TTTTTTTTTTTTTTTTTTTTTTTTTTTTTTTTTT	UG9HPHH04.0.	166	OCTOPUS 24M-2FX	943 923-002	158
MAR1030-CCMMUG9HPHH04.0.		167	OCTOPUS 5TX EEC	943 892-001	159
MAR1030-CCTTUG9HPHH04.0.		167	OCTOPUS 8M	943 931-001	152
MB-2T	943 733-102	104	OCTOPUS 8M Train	943 983-001	153
MM2-2FXM2	943 718-101	111	OCTOPUS 8M-6PoE	943 967-101	153
MM2-2FXM3/2TX1	943 720-101	112	OCTOPUS 8M-8PoE	943 967-001	153
MM2-2FXP4	943 842-101	123	OCTOPUS M12-MiniPower Adaptor	943 944-001	224
MM2-4FXM3	943 721-101	111	OCTOPUS Terminal-Cable	943 902-001	224
MM2-4TX1	943 722-101	109	PowerLION-24 TP	943 886-001	193
MM2-4TX1-EEC	943 722-151	110	PowerLION-XM-10G	943 886-201	194
MM20-Z6Z6Z6Z6SAHH		109	PowerLION-XM-C130	943 886-501	195
MM22-T1T1T1T1SAHH		108	PowerLION-XM-C30	943 886-401	194
MM3-1FXL2/3TX1	943 763-101	114	RH1-CX+ (NAVY)	943 701-002	18
MM3-1FXM2/3TX1	943 839-101	115	RH1-TP	943 639-002	18
MM3-1FXS2/1FXM2/2TX1	943 929-101	116	RJ45 Dust-Cover (50 pcs.)	943 936-001	225
MM3-1FXS2/3TX1	943 838-101	115	RPS 120 EEC	943 662-120	218
MM3-1FXS2/3TX1-EEC	943 838-151	116	RPS 30	943 662-003	217
MM3-2AUI	943 840-101	119	RPS 80 EEC	943 662-080	217
MM3-2FLM4/2TX1-RT	943 117-004	120	RPS60/48V EEC	943 952-001	218
MM3-2FXM2/2TX1-EEC	943 761-151	118	RPS90/48V HV	943 979-001	219
MM3-2FXM2/2TX1-RT	943 117-002	121	RPS90/48V LV	943 980-001	219
MM3-2FXM2/2TX1-RT-EEC	943 955-002	122	RS2-3TX/2FX EEC	943 771-001	22
MM3-2FXM4/2TX1	943 837-101	117	RS2-3TX/2FX-SM EEC	943 772-001	23
MM3-2FXS2/2TX1	943 762-101	113	RS2-4TX EEC	943 819-001	23
MM3-2FXS2/2TX1-EEC	943 762-151	113	RS2-4TX/1FX EEC	943 773-001	23
MM3-2FXS2/2TX1-RT	943 117-003	121	RS2-4TX/1FX-SM EEC	943 774-001	24
MM3-2FXS2/2TX1-RT-EEC	943 955-003	122	RS2-5TX	943 732-003	24
MM3-4FLM4	943 760-101	112	RS2-5TX/FX	943 732-103	25
MM3-4FXM2	943 764-101	114	RS2-TX	943 686-003	22
MM3-4FXM4	943 835-101	118	RS20-0400M2M2SDABHH04.0.	943 434-062	54
MM3-4FXP4	943 843-101	124	RS20-0400M2M2SDAEHH04.0.	943 434-001	53
MM3-4FXS2	943 836-101	117	RS20-0400M2M2SDAPHH04.0.	943 434-002	53
MM3-4TX1-RT	943 117-001	121	RS20-0400M2T1SDAEHH04.0.	943 434-009	52
MM3-4TX1-RT-EEC	943 955-001	121	RS20-0400M2T1SDAPHH04.0.	943 434-010	52
MM3-4TX5	943 841-101	119	RS20-0400S2S2SDAEHH04.0.	943 434-013	54
MM3-4TX5	943 841-101	160	RS20-0400S2S2SDAPHH04.0.	943 434-014	55
MM4-2TX/SFP	943 622-001	106	RS20-0400S2T1SDAEHH04.0.	943 434-011	55
MM4-4TX/SFP	943 010-001	107	RS20-040032113DAEI11104.0.	943 434-061	51
Modem-Cable	943 222-001	223	RS20-0400T1T1SDAEHH04.0.	943 434-007	50
MS20-0800SAAEHH04.0.	340 222-001	92	RS20-0400T1T1SDAERH04.0.	943 434-007	51
MS20-0800SAAPHH04.0.		93	RS20-0800M2M2SDABHH04.0.	3-0 -04-000	59
MS20-1600SAAPHH04.0.		93	RS20-0800M2M2SDAEHH04.0.	943 434-003	58
MS20-1600SAAPHH04.0.		95	RS20-0800M2M2SDAPHH04.0.	943 434-003	58
MS20-2400SAAPHH04.0.		95	RS20-0800M2M2SDAUHH	340 404-004	27
MS20-2400SAAPHH04.0.		97	RS20-0800M2T1SDAEHH04.0.		57

# **Index by Type**

	Page	Type Order No.		Page
943 434-017	60	RS30-2402O6O6SDAPHH04.0.	943 434-040	81
943 434-018	61	RS30-2402O6O6SDAUHH		37
943 434-019	59	RS30-2402T1T1SDAEHH04.0.	943 434-037	79
943 434-020	60	RS30-2402T1T1SDAPHH04.0.	943 434-038	80
	27	RS30-2402T1T1SDAUHH		36
943 434-063	61	RSR20-0800M2M2T1UK9HPHH04.0.		85
943 434-021	56	RSR20-0800T1T1T1UK9HPHH04.0.		84
943 434-022	57	RSR20-0900MMM2T1UK9HPHH04.0.		85
	26	RSR30-0603CCO7T1UK9HPHH04.0.		85
	62	RSR30-0703OOO6T1UK9HPHH04.0.		85
	63	RT2-TX/FX	943 658-002	19
943 434-005	66	RT2-TX/FX-SM	943 658-032	19
943 434-006	67	SFP Dust-Cover (25 pcs.)	943 942-001	225
943 434-048	29	SPIDER 1TX/1FX	943 890-001	38
943 434-025	65	SPIDER 1TX/1FX EEC	943 927-001	39
943 434-026	66	SPIDER 1TX/1FX-SM	943 891-001	39
943 434-027	67	SPIDER 1TX/1FX-SM EEC	943 928-001	39
943 434-028	68	SPIDER 3TX-TAP	943 899-001	39
943 434-053	29	SPIDER 4TX/1FX	943 221-001	40
943 434-023	64	SPIDER 4TX/1FX EEC		40
	65	SPIDER 4TX/1FX-SM EEC		40
	28			40
	70			41
	71			41
				41
943 434-045				41
				42
				43
943 434-041				43
				43
				43
943 434-031				44
				44
0.0.0.002				44
				44
943 434-029				45
				223
0 10 10 1 000				201
943 434-035				202
				202
2.2 101 000				203
943 434-033				203
				205
070 707-004	34	XENPAK-10G-LR	943 886-901	195
	943 434-018 943 434-020 943 434-063 943 434-021 943 434-022 943 434-022 943 434-025 943 434-026 943 434-027 943 434-028	943 434-017 60 943 434-018 61 943 434-019 59 943 434-020 60 27 943 434-021 56 943 434-022 57 26 62 62 63 943 434-025 66 943 434-025 65 943 434-026 66 943 434-026 66 943 434-027 67 943 434-028 68 943 434-028 68 943 434-023 64 943 434-040 72 943 434-040 71 943 434-040 72 943 434-040 75 943 434-040 75 943 434-040 75	943 434-017 60 RS30-2402O6O6SDAPHH04.0.  943 434-018 61 RS30-2402T1T1SDAEHH04.0.  943 434-019 59 RS30-2402T1T1SDAPHH04.0.  943 434-020 60 RS30-2402T1T1SDAPHH04.0.  27 RS30-2402T1T1SDAPHH04.0.  943 434-021 56 RSR20-0800M2M2T1UK9HPHH04.0.  943 434-022 57 RSR20-0900MMM2T1UK9HPHH04.0.  943 434-022 57 RSR20-0900MMM2T1UK9HPHH04.0.  62 RSR30-0603CCO7T1UK9HPHH04.0.  63 RT2-TX/FX  943 434-005 66 RT2-TX/FX  943 434-006 67 SFP Dust-Cover (25 pcs.)  943 434-025 65 SPIDER 1TX/1FX EEC  943 434-026 66 SPIDER 1TX/1FX-SM EEC  943 434-028 68 SPIDER 3TX-TAP  943 434-028 68 SPIDER 3TX-TAP  943 434-020 65 SPIDER 4TX/1FX EEC  943 434-021 65 SPIDER 4TX/1FX EEC  943 434-023 64 SPIDER 5TX  943 434-041 28 SPIDER 5TX  943 434-041 71 SPIDER 5TX  943 434-046 72 SPIDER 18 TX  31 SPIDER 18 TX EEC  943 434-041 69 SPIDER 18 TX/1FX-SM EEC  943 434-042 70 SPIDER 18 TX/1FX-SM EEC  943 434-043 70 SPIDER 18 TX  943 434-045 71 SPIDER 8 TX EEC  943 434-040 72 SPIDER 18 TX EEC  943 434-041 69 SPIDER 18 TX/1FX-SM EEC  943 434-040 70 SPIDER 18 TX EEC  943 434-041 71 SPIDER 8 TX EEC  943 434-042 70 SPIDER 18 TX/1FX-SM EEC  943 434-043 70 SPIDER 18 TX EEC  943 434-040 71 SPIDER 18 TX EEC  943 434-040 71 SPIDER 18 TX EEC  943 434-040 72 SPIDER 18 TX/1FX-SM EEC  943 434-040 73 SPIDER 18 TX/1FX-SM EEC  943 434-041 69 SPIDER 18 TX/1FX-SM EEC  943 434-042 70 SPIDER 18 TX/1FX-SM EEC  943 434-043 74 SPIDER 18 TX/1FX-SM EEC  943 434-040 75 SPIDER 18 TX/1FX-SM EEC  943 434-041 69 SPIDER 18 TX/1FX-SM EEC  943 434-042 70 SPIDER 18 TX/1FX-SM EEC  943 434-043 74 SPIDER 18 TX/1FX-SM EEC  943 434-040 75 SPIDER 18 TX/1FX-SM EEC  943 434-030 74 TEMPHON TABER TY EEC  943 43	943 434-017 60 RS30-24020606SDAPHH04.0. 943 434-040 943 434-018 61 RS30-240271T1SDAEHH04.0. 943 434-037 943 434-020 60 RS30-2402T1T1SDAEHH04.0. 943 434-038 27 RS30-2402T1T1SDAEHH04.0. 943 434-038 27 RS30-2402T1T1SDAEHH04.0. 943 434-038 27 RS30-2402T1T1SDAEHH04.0. 943 434-038 27 RS30-2402T1T1SDAEHH04.0. 943 434-038 28 RS30-0980M2M2T1UK9HPHH04.0. 943 434-022 57 RS720-0980MM2T1UK9HPHH04.0. 943 434-022 57 RS720-0980MM2T1UK9HPHH04.0. 943 658-002 86 RS720-0980MM2T1UK9HPHH04.0. 943 658-002 943 434-002 66 RS720-0980MM2T1UK9HPHH04.0. 943 658-002 943 434-005 66 RT2-TX/FX 943 658-002 943 434-006 67 SFP Dust-Cover (25 pcs.) 943 942-001 943 434-006 67 SFP Dust-Cover (25 pcs.) 943 942-001 943 434-025 65 SPIDER 1TX/1FX 943 890-001 943 434-026 66 SPIDER 1TX/1FX BEC 943 927-001 943 434-026 66 SPIDER 1TX/1FX-SM EEC 943 927-001 943 434-027 67 SPIDER 1TX/1FX-SM EEC 943 928-001 943 434-028 68 SPIDER 3TX-TAP 943 899-001 943 434-028 68 SPIDER 3TX-TAP 943 890-001 943 434-024 65 SPIDER 4TX/1FX EEC 943 921-101 943 434-040 28 SPIDER 5TX EEC 943 921-101 943 434-047 28 SPIDER 5TX EEC 943 921-101 943 434-047 28 SPIDER 5TX 943 820-00 943 434-041 70 SPIDER 5TX 943 824-002 943 434-041 71 SPIDER 5TX 943 824-002 943 434-044 71 SPIDER 5TX 943 93-001 943 434-045 70 SPIDER 5TX 943 93-001 943 434-045 70 SPIDER 5TX 943 93-001 943 434-041 71 SPIDER 5TX EEC 943 985-01 943 434-042 70 SPIDER 18 TX/1FX-ST EEC 943 985-01 943 434-041 71 SPIDER 8TX 943 95-001 943 434-042 70 SPIDER 18 TX/1FX-ST EEC 943 985-01 943 434-045 71 SPIDER 18 TX/1FX-ST EEC 943 985-01 943 434-040 77 SPIDER 18 TX/1FX-ST EEC 943 985-01 943 434-040 77 SPIDER 18 TX/1FX-ST EEC 943 985-01 943 434-040 77 SPIDER 18 TX/1FX-ST EEC 943 985-01 943 434-040 77 SPIDER 18 TX/1FX-ST EEC 943 985-01 943 434-040 77 SPIDER 18 TX/1FX-ST EEC 943 985-01 943 434-040 77 SPIDER 18 TX/1FX-ST EEC 943 985-01 943 434-040 77 SPIDER 18 TX/1FX-ST EEC 943 985-01 943 434-030 74 Terminal-Cable 943 01-001 943 434-030 74 Terminal-Cable 943 01-005 943 434-030 74 Terminal-Cable 943 160-050 943 434-030 74 Upgrade - OE, 50 Node



# **GLOBAL LOCATIONS**

For worldwide Industrial Sales and Technical Support, visit: www.belden.com/industrial



# **EUROPA**

Headquarters – Germany Hirschmann Automation and Control GmbH

Phone: +49 7127 14-0 Fax: +49 7127 14-1542 INET-sales@hirschmann.de web: www.hirschmann.com

Regarding the details in this catalog: Alterations may have been made to the product after the editorial deadline for this publication, namely 01/11/2008. The manufacturer reserves the right to alter the construction and form, manufacture different shades and amend the scope of delivery during the delivery period insofar as the alterations and differences are acceptable to the buyer while allowing for the seller's interests. Insofar as the seller or the manufacturer uses signs or numbers to mark the order or the ordered item, no rights may be derived from this alone. The illustrations may also contain accessories and special equipment which are not part of the mass-produced scope of delivery. Color differences are attributable to technical aspects of the printing process. This publication may also contain types and support services that are not made available/rendered in some countries. The information/details in this publication merely contain general descriptions or performance factors which, when applied in an actual situation, do not always correspond with the described form, and may be amended by way of the further development of products. The desired performance factors shall only be deemed binding if these are expressly agreed on conclusion of the contract. This catalog will be used internationally. However, comments on statutory, legal and fiscal provisions and effects only apply to the Federal Republic of Germany at the time of the editorial deadline for this publication. Please consult your pertinent seller about the provisions and effects that apply to your country, and regarding the latest binding version.